

[weather guard] DESIGNED WITH THE PROFESSIONAL

Weather Guard Van Solutions are ready to roll with game changing improvements based on years of research and your input. Durable, professional grade shelving, improved bulkheads, customizable organizational features, and a host of smart new accessories, designed around the common sense idea that tools and equipment belong on the shelf, not the floor.



IN MIND



TABLE OF CONTENTS

VEHICLE FITTING GUIDE	4
BULKHEADS	8
Bulkhead Accessories	8
Van Bulkheads	9
SHELVING	12
Adjustable Shelving	12
Shelving, Mounting Kits and Accessories	13
Secure Storage	14
EZ Cube Welded Shelving	15
ACCESSORIES	16
Shelving Accessories	
REDZONE Accessories	
Cabinets and Grab & Go Tool Cart	
Lockable Storage and Work Tops	
Floor and Door Storage	
Cab Command Center	
Window Screens and Floor Mats	
SPECIALTY STORAGE	24
PACK RAT® Drawer Units	24
ITEMIZER® Drawer Units	26
BED RAT® Sliding Platform	27
ROOF RACKS	28
EZGLIDE2™ Drop-Down Ladder Rack	
Rack Accessories	29
Quick Clamp Aluminum Racks	30
All-Purpose Racks	32
Safari Rack	33
Sliding Ladder Rack	33
Conduit Carriers	33
AGGE DAGK SITTING GUIDT	
ROOF RACK FITTING GUIDE	34
RT NUMBER REFERENCE GUIDE	35

VEHICLE FITTING GUIDE

The Weather Guard Van catalog is organized to help you work through the five zones of your van when planning your Weather Guard storage system. The van layout figures on the next few pages provide details to get started working on your van's interior. Weather Guard PRO PACKAGES for each van roof height and wheel base combination can be used either as a complete upfit package or a starting point for a custom upfit. Weather Guard van products can be ordered as a package or item by item.

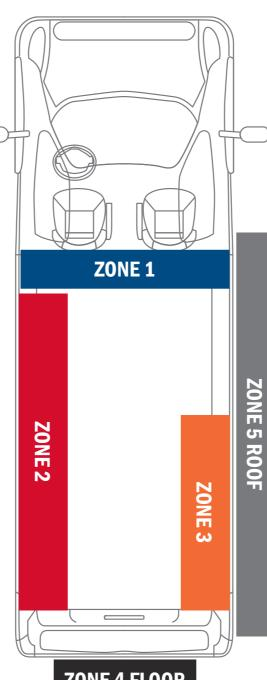
ZONE 1 BULKHEAD

- Choose bulkhead style for your van.
- Do you need windows, vented screens or solid panels?
- Do you need a hinged door?
- What tools and equipment do you hang on your bulkhead?

ZONE 2 DRIVER SIDE

ZONE 3 PASSENGER SIDE

- Use Vehicle Fitting Guides to determine available space in van or start with a Professional Trade Package.
- Choose shelving units that fit your daily work needs.
- What cabinets, bins and organization accessories would help you be more productive?
- Do you need to keep a space open along the side of the van for special tools or equipment??



ZONE 4 FLOOR

- PACK RAT® Drawer Units and ITEMIZER® Drawer Units mount to the floor of the van and provide easy access to tools, parts, and equipment.
- What space do you need to keep open between the shelving for equipment you store in your van or transport to your jobsite?

ZONE 5 ROOF

- What do you carry on your roof and how often do you need to reach it?
- How tall is your van roof? Low, Mid, or High?
- Check your van manufacturer's web site for how much weight it can safely carry.
- Choose from EZGlide2[™] Drop-Down, QUICK CLAMP® or All-Purpose Racks for your best roof storage solution.
- Consider roof rack accessories like conduit carriers and tie downs.

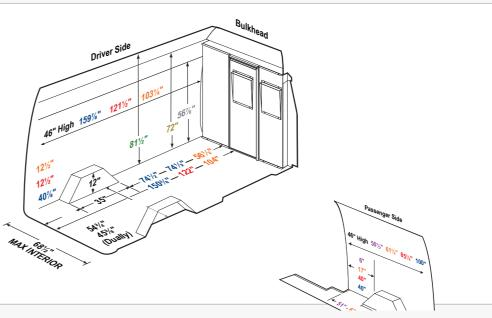
ZONE 4 FLOOR

FORD TRANSIT

The dimensions show in this guide refer to model year 2018 and earlier Ford Transit vans. Always measure your van carefully to make sure that the equipment you choose will fit properly. Verify the location of the gas tank, brake lines, wiring harness, etc. before installing any equipment. Shelving Mounting Kits are recommended. Do not exceed the van manufacturer's roof load rating.



148" Extended Wheel Base

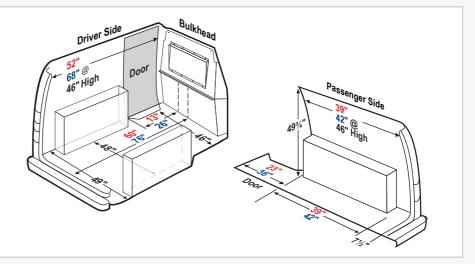


FORD TRANSIT CONNECT

The dimensions show in this guide refer to model year 2014-2018 Ford Transit Connect vans. Always measure your van carefully to make sure that the equipment you choose will fit properly. Verify the location of the gas tank, brake lines, wiring harness, etc. before installing any equipment. Shelving Mounting Kits are recommended. Do not exceed the van manufacturer's roof load rating.

104.8" Wheel Base

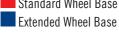
120.6" Extended Wheel Base

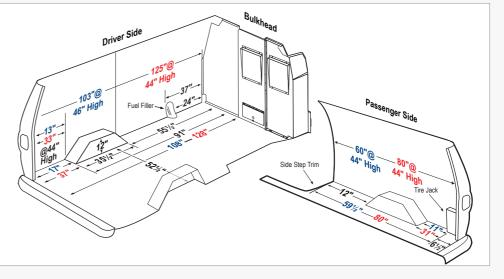


FORD E-SERIES

The dimensions show in this guide refer to model year 2009-2013 Ford E-series vans. Always measure your van carefully to make sure that the equipment you choose will fit properly. Verify the location of the gas tank, brake lines, wiring harness, etc. before installing any equipment. Shelving Mounting Kits are recommended. Do not exceed the van manufacturer's roof load rating.

Standard Wheel Base





CHEVROLET EXPRESS / GMC SAVANA

The dimensions show in this guide refer to model year 2018 and earlier Chevrolet Express and GMC Savana vans. Always measure your van carefully to make sure that the equipment you choose will fit properly. Verify the location of the gas tank, brake lines, wiring harness, etc. before installing any equipment. Shelving Mounting Kits are recommended. Do not exceed the van manufacturer's roof load rating.

 $\mathsf{B}_{\text{ulk}}_{\text{head}}$ Driver Side P_{assenger} Side 131/2" @ 44" Side Step Trim High Tire Jack

 B_{ulkhead}

Drivers Side

135" Wheel Base 155" Wheel Base

CHEVROLET CITY EXPRESS / NISSAN NV200

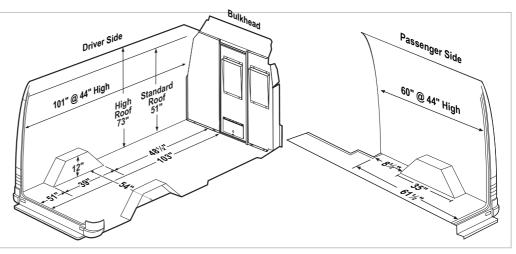
The dimensions show in this guide refer to model year 2018 and earlier Chevrolet City Express and Nissan NV200 vans. Always measure your van carefully to make sure that the equipment you choose will fit properly. Verify the location of the gas tank, brake lines, wiring harness, etc. before installing any equipment. Shelving Mounting Kits are recommended. Do not exceed the van manufacturer's roof load rating.



115" Wheel Base

NISSAN NV

The dimensions show in this guide refer to model year 2018 and earlier Nissan NV vans. Always measure your van carefully to make sure that the equipment you choose will fit properly. Verify the location of the gas tank, brake lines, wiring harness, etc. before installing any equipment. Shelving Mounting Kits are recommended. Do not exceed the van manufacturer's roof load rating.



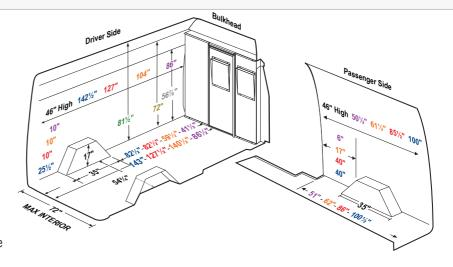
RAM PROMASTER®

The dimensions show in this guide refer to model year 2018 and earlier RAM Promaster vans. Always measure your van carefully to make sure that the equipment you choose will fit properly. Verify the location of the gas tank, brake lines, wiring harness, etc. before installing any equipment. Shelving Mounting Kits are recommended. Do not exceed the van manufacturer's roof load rating.



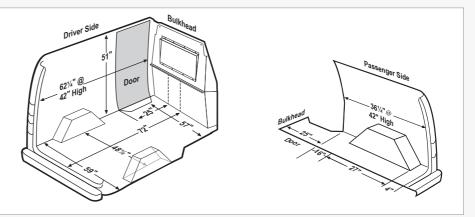
118" Wheel Base 138" Wheel Base

159" Wheel Base 159" Extended Wheel Base



RAM PROMASTER CITY™

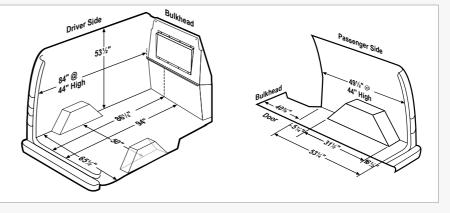
The dimensions show in this guide refer to model year 2018 and earlier RAM ProMaster City vans. Always measure your van carefully to make sure that the equipment you choose will fit properly. Verify the location of the gas tank, brake lines, wiring harness, etc. before installing any equipment. Shelving Mounting Kits are recommended. Do not exceed the van manufacturer's roof load rating.



MERCEDES / FREIGHTLINER / DODGE SPRINTER The dimensions show in this guide refer to model year 2007-2018 Sprinter NV vans. Always measure your van carefully to make sure that the equipment you choose will fit properly. Verify the location of the gas tank, brake lines, wiring harness, etc. before installing any equipment. Shelving Mounting Kits are recommended. Do not exceed the van manufacturer's roof load rating. 170" Extended Wheel Base 170" Wheel Base 144" Wheel Base

MERCEDES METRIS

The dimensions show in this guide refer to model year 2018 and earlier Mercedes Metris vans. Always measure your van carefully to make sure that the equipment you choose will fit properly. Verify the location of the gas tank, brake lines, wiring harness, etc. before installing any equipment. Shelving Mounting Kits are recommended. Do not exceed the van manufacturer's roof load rating.



BULKHEADS

Our Full-Size, High-Roof, and Compact van bulkheads allow you to separate the driver compartment from the cargo area for maximum protection against shifting loads. Exclusive polycarbonate windows improve visibility and safety. Tighter panel design ensures cabin comfort for both noise and temperature. WEATHER GUARD® Bulkheads are available for all commercial van types and sizes, from high-roof to compact. Several bulkhead accessories are available to keep you organized.



REDZONE ACCESSORIES FOR THE BULKHEAD

WEATHER GUARD® Bulkhead Accessories let you create a custom storage solution that securely organizes the items you need to locate quickly and easily.





NOW AVAILABLE! Deep offset bulkheads for Ford Transit vans provides full seat travel and extra legroom. Designated by a "D" at the end of the part number.



Model 96312-3-01 Model 96311-3-01

Ford Transit Van Low-Roof Bulkhead

MODEL	DESCRIPTION	WEIGHT
96301-3-01	Window Bulkhead - Transit (low-roof)	67 lbs.
96302-3-01	Screen Bulkhead - Transit (low-roof)	67 lbs.
96301-3-01D	Deep Offset Window Bulkhead - Transit (low-roof)	70 lbs.
96302-3-01D	Deep Offset Screen Bulkhead - Transit (low-roof)	70 lbs.
96901-3-01	Hinge Kit converts bulkhead to swinging door with lockable latch	4 lbs.
96903-3-01	Solid Bulkhead Panel Adapter kit	10 lbs.

Ford Transit Van Mid-Roof Bulkhead

MODEL	DESCRIPTION	WEIGHT
96311-3-01	Window Bulkhead - Transit (mid-roof)	108 lbs.
96312-3-01	Screen Bulkhead - Transit (mid-roof)	108 lbs.
96311-3-01D	Deep Offset Window Bulkhead - Transit (mid-roof)	111 lbs.
96312-3-01D	Deep Offset Screen Bulkhead - Transit (mid-roof)	111 lbs.
96901-3-01	Hinge Kit converts bulkhead to swinging door with lockable latch	4 lbs
96903-3-01	Solid Bulkhead Panel Adapter Kit (for all full size bulkheads)	10 lbs.



Ford Transit Van High-Roof Bulkhead

MODEL	DESCRIPTION	WEIGHT
96321-3-01	Window Bulkhead - Transit (high-roof)	108 lbs.
96322-3-01	Screen Bulkhead - Transit (high-roof)	108 lbs.
96321-3-01D	Deep Offset Window Bulkhead - Transit (high-roof)	111 lbs.
96322-3-01D	Deep Offset Screen Bulkhead - Transit (high-roof)	111 lbs.
96901-3-01	Hinge Kit converts bulkhead to swinging door with lockable latch	4 lbs.
96903-3-01	Solid Bulkhead Panel Adapter Kit	10 lbs.



Ford Transit Connect Van Bulkhead Window bulkheads offer unobstructed visibility of the cargo area, side door, and rear door. Maximizes comfort in the passenger area. Lightweight mesh bulkheads deliver full driver and cargo protection.

MODEL	DESCRIPTION	WEIGHT
96511-3-02	Window Bulkhead** - Transit Connect	40 lbs.
96111-3-02	Mesh Bulkhead - Transit Connect	35 lbs.

^{**}Ford Transit Connect (2010 - 2013 model years) use -01 instead of -02

See next page for Ford Econoline.





Chevy/GM/Ford Econoline Full Size Van Bulkhead

Offers improved visibility and a large area to mount accessories while providing safety and security for occupants and cargo.

MODEL	DESCRIPTION	WEIGHT
96101-3-01	Window Bulkhead	65 lbs.
96102-3-01	Screen Bulkhead	65 lbs.
96901-3-01	Hinge Kit converts bulkhead to swinging door with lockable latch	4 lbs.
96903-3-01	Solid Bulkhead Panel Adapter kit	10 lbs.



Compact Van Bulkhead

Window bulkheads offer unobstructed visibility of the cargo area, side door, and rear door. Maximizes comfort in the passenger area. Lightweight mesh bulkheads deliver full driver and cargo protection.

MODEL	DESCRIPTION	WEIGHT
96514-3-01	Window Bulkhead - City Express	40 lbs.
96114-3-01	Mesh Bulkhead - City Express	35 lbs.






Bulkhead for Sprinter Standard/High Roof

Offers improved visibility and a large area for accessory mounts and holders while providing safety and security for occupants and cargo. Includes header panels for standard and high roof bans.

MODEL	DESCRIPTION	WEIGHT
96121-3-01	Window Bulkhead - Sprinter	105 lbs.
96122-3-01	Screen Bulkhead - Sprinter	105 lbs.
96901-3-01	Hinge Kit converts bulkhead to swinging door with lockable latch	4 lbs.
96903-3-01	Solid Bulkhead Panel Adapter (for all full or high-roof bulkheads)	10 lbs.



Bulkhead for Metris

Window bulheads offer unobsructed visiblity of the cargo area, side door, and rear door. Maximizes comfort in the passenger area. Lightweight mesh bulheads deliver full driver and cargo protection.

MODEL	DESCRIPTION	WEIGHT
96113-3-01	Mesh Bulkhead - Metris	69 lbs.
96513-3-01	Window Bulkhead - Metris	69 lbs.











RAM ProMaster®Standard/High Roof Bulkhead

Offers improved visibility and a large area for accessory mounts and holders while providing safety and security for occupants and cargo. Includes header panels for standard and high roof bans.

MODEL	DESCRIPTION	WEIGHT
96141-3-01	Window Bulkhead - ProMaster®	105 lbs.
96142-3-01	Screen Bulkhead - ProMaster®	105 lbs.
96901-3-01	Hinge Kit converts bulkhead to swinging door with lockable latch	4 lbs.
96903-3-01	Solid panel adapter kit for all full and high roof bulkheads	10 lbs.



Bulkhead for Ram ProMaster City™

Window bulkheads offer unobstructed visibility of the cargo area, side door, and rear door. Maximizes comfort in the passenger area. Lightweight mesh bulkheads deliver full driver and cargo protection.

MODEL	DESCRIPTION	WEIGHT
96112-3-01	Mesh Bulkhead, Ram ProMaster City™	35 lbs.
96512-3-01	Window Bulkhead, Ram ProMaster City™	40 lbs.



Nissan NV Standard & High Roof Bulkhead

Offers extensive rear and side visibility while providing occupant protection and cargo security.

MODEL	DESCRIPTION	WEIGHT
96201-3-01	Window Bulkhead - Nissan NV (Includes extension panel for high-roof vans)	70 lbs.
96202-3-01	Screen Bulkhead - Nissan NV (Includes extension panel for high-roof vans)	70 lbs.
96901-3-01	Hinge Kit converts bulkhead to swinging door with lockable latch	4 lbs.
96903-3-01	Solid Bulkhead Panel Adapter kit	10 lbs.



Nissan NV Standard & High Roof Bulkhead

Offers extensive rear and side visibility while providing occupant protection and cargo security.

MODEL	DESCRIPTION	WEIGHT
96114-3-01	Mesh Bulkhead - Nissan NV200	35 lbs.
96514-3-01	Window Bulkhead - Nissan NV200	40 lbs.

ADJUSTABLE SHELVING

Durable, professional grade WEATHER GUARD® Van Shelving takes it to the max! Maximum customization and capacity, for maximum productivity. Shelves can be adjusted quickly without removing them from the van. Assembly and installation is faster and easier than before. Customize your storage solution with shelving accessories starting on page 16.

WEATHER GUARD® EXCLUSIVE!



17° TAPERED END PANEL CLOSER FIT

for more working space inside the van



DEEP FULLY HEMMED SHELVES

sized for tools, equipment, and other materials



EASY TO CUSTOMIZE

with pre-punched mounting holes for WEATHER GUARD® accessories and cabinets

EASY TO ASSEMBLE AND INSTALL

with captive nuts on each shelf and complete installation hardware



ADJUSTABLE DIVIDERS

Includes pack of four adjustable dividers for each shelf

PUNCHED SHELVES

for easier installation of accessory cabinets

FRONT FLOOR **CLEARANCE** (16" SHELVES ONLY)

for material storage. Fits PACK RAT® Drawer Units

UNMATCHED DURABILITY

achieved with heavy duty 18 gauge steel construction

FLAT FRONTS

on 13-1/2" deep adjustable shelves. Mount doors and accessories at floor level

Shelf Units: Ships complete in one carton

	MODEL	HEIGHT	WIDTH	DEPTH	SHELVES	DIVIDERS	WEIGHT
	9333-3-03	34"	36"	13½"	2	8	48 lbs.
	9334-3-03	34"	42"	13½"	2	8	48 lbs.
	9335-3-03	34"	52"	13½"	2	8	72 lbs.
	9336-3-03	34"	60"	13½"	2	8	70 lbs.
	9343-3-03	44"	36"	16"	3	12	74 lbs.
	9344-3-03	44"	42"	16"	3	12	80 lbs.
	9345-3-03	44"	52"	16"	3	12	85 lbs.
	9346-3-03	44"	60"	16"	3	12	104 lbs.
W!	9352-3-03	44"	28"	13½"	3	12	50 lbs.
	9353-3-03	44"	36"	13½"	3	12	53 lbs.
	9354-3-03	44"	42"	13½"	3	12	57 lbs.
	9355-3-03	44"	52"	13½"	3	12	66 lbs.
	9356-3-03	44"	60"	13½"	3	12	73 lbs.
	9363-3-03	60"	36"	16"	4	16	92 lbs.
	9364-3-03	60"	42"	16"	4	16	94 lbs.
	9365-3-03	60"	52"	16"	4	16	110 lbs.
	9366-3-03	60"	60"	16"	4	16	136 lbs.
	9373-3-03	60"	36"	13½"	4	16	76 lbs.
	9374-3-03	60"	42"	13½"	4	16	94 lbs.
	9375-3-03	60"	52"	13½"	4	16	110 lbs.
	9376-3-03	60"	60"	13½"	4	16	136 lbs.

24" Deep Jumbo Shelving Items

Extra deep 24" shelving constructed of 18-gauge steel and finished with durable brite white powder coat. These shelves are easy to assemble and provide the perfect foundation for a customized van or trailer.



MODEL	HEIGHT	WIDTH	DEPTH	SHELVES
8393-3-01	591/2"	421/4"	24"	3
8394-3-01	59½"	511/4"	24"	3
8395-3-01	591/2"	691/4"	24"	3
8118-3-01 Short Bin Dividers for 24"D shelves				

MOUNTING KITS AND SHELF COMPONENTS



- Unique 4-way stop combines mounting straps with steel brackets to resist front to back and side to side movement when driving
- Secure installation extruded aluminum upper mounting rail and steel brackets spread shelf load across van wall
- Easily position and install shelves with patent-pending twist-in plate mounting system
- Open Floor Mounting no floor rail to interfere with storing wide or bulky items under the bottom shelf
- Compatible with OEM wall liners

Full-Size Van Shelf Mounting Kits

Mounting kits include upper rails, mounting plates, and hardware for two shelf units on driver side (three shelf units for extended vans) and one shelf on passenger side..

MODEL	MODEL	DESCRIPTION	WEIGHT
975101-3-01	Ford Transit	130" WB low-roof	30 lbs.
975102-3-01	Ford Transit	148" WB low-roof	32 lbs.
975103-3-01	Ford Transit	130" WB mid-roof	19 lbs.
975104-3-01	Ford Transit	148" WB mid/high-roof	19 lbs.
975105-3-01	Ford Transit	148" XWB high-roof	23 lbs.
975201-3-01	RAM ProMaster	118" WB low-roof	18 lbs.
975202-3-01	RAM ProMaster	136" WB low/high-roof	17 lbs.
975203-3-01	RAM Promaster	159" WB high-roof	19 lbs.
975204-3-01	RAM Promaster	159" XWB high-roof	27 lbs.
975301-3-01	Mercedes Sprinter	144" WB low/high-roof	19 lbs.
975302-3-01	Mercedes Sprinter	170" WB high-roof	25 lbs.
975401-3-01	Express/Savana	135" WB low-roof	18 lbs.
975402-3-01	Express/Savana	155" WB low-roof	20 lbs.
975501-3-01	Nissan NV	146" WB low-roof	30 lbs.
975502-3-01	Nissan NV	146" WB high-roof	25 lbs.

End Panel Sets Create your own shelf unit with End Panels and Extra Shelves

MODEL	HEIGHT	WIDTH	DEPTH	WEIGHT
9243-3-01	34"	2"	13½"	22 lbs.
9244-3-01	44"	2"	131/2"	18 lbs.
9246-3-01	60"	2"	131/2"	33 lbs.
9274-3-01	44"	2"	16"	30 lbs.
9276-3-01	60"	2"	16"	34 lbs.

Divider Sets Keep things on the shelf in place

MODEL	HEIGHT	WIDTH	DIVIDERS	WEIGHT
9820	2"	10"	4	2 lbs.
9825	2"	13½"	4	2 lbs.
9826	2"	16"	4	2 lbs.

Quick Adjust Handle Kit Includes handles and pins for fast, toolless adjustability

MODEL WEIGHT
70202 0.2 lbs.



- Faster, easier, more secure and safer installation
- Kit mounts shelf units directly to reinforced weld nuts or factory holes in the van, without drilling any new holes
- Heavy duty steel mounting plates distribute shelf load inside van
- No-drill installation method for installation time savings

Compact Van Shelf Mounting Kits

Driver side and passenger side Mounting Kits include mounting plates and hardware to install a 36" and a 28" wide shelf unit along the inside wall of the van Rear Mounting Kits include mounting plates and hardware to install two 36" wide shelf units over the wheel wells in the rear of the van.

	MODEL	MODEL	WEIGHT
NEW!	975106-3-01	Ford Transit Connect - Driver Side	15 lbs.
NEW!	975107-3-01	Ford Transit Connect - Passenger Side	15 lbs.
-	9751-3-01	Ford Transit Connect - Rear	11 lbs.
NEW!	975205-3-01	RAM ProMaster City - Driver Side	15 lbs.
NEW!	975206-3-01	RAM ProMaster City - Passenger Side	15 lbs.
	9752-3-01	RAM ProMaster City - Rear	19 lbs.
	9753-3-01	Mercedes Metris - Driver and Passenger Side	13 lbs.
NEW!	975403-3-01	Nissan NV200/City Express - Driver Side	15 lbs.
NEW!	975404-3-01	Nissan NV200/City Express - Passenger Side	15 lbs.
	9754-3-01	Nissan NV200/City Express - Rear	13 lbs.

Extra Shelves Includes one set of dividers

	MODEL	HEIGHT	WIDTH	DEPTH	WEIGHT
	9122-3-01	2"	28"	10½"	14 lbs.
!	9123-3-01	2"	36"	101/2"	14 lbs.
	9124-3-01	2"	42"	101/2"	18 lbs.
	9125-3-01	2"	52"	10½"	22 lbs
	9126-3-01	2"	60"	101/2"	26 lbs
	9142-3-01	2"	28"	13½"	14 lbs.
!	9143-3-01	2"	36"	13½"	14 lbs.
	9144-3-01	2"	42"	13½"	18 lbs.
	9145-3-01	2"	52"	13½"	22 lbs.
	9146-3-01	2"	60"	13½"	26 lbs.
	9163-3-01	2"	36"	16"	14 lbs.
	9164-3-01	2"	42"	16"	18 lbs.
	9165-3-01	2"	52"	16"	22 lbs.
	9166-3-01	2"	60"	16"	26 lbs.
	8080-3-01	3"	42"	24"	x lbs.
	8081-3-01	3"	511/4"	24"	x lbs.
	8082-3-01	3"	691/4"	24"	x lbs.

Shelf Center Support Increase shelf load capacity with a set of center supports. One support included with each 60" wide shelf set.

MODEL	HEIGHT	WIDTH	DEPTH	WEIGHT
9730-3-01	34"	1.2"	1.2"	7 lbs.
9740-3-01	44"	1.2"	1.2"	9 lbs.
9760-3-01	60"	1.2"	1.2"	12 lbs.

SECURE STORAGE

Add extra security and theft-resistance for valuable tools and equipment with WEATHER GUARD® Secure Storage shelf units. Multiple door and drawer modules easily assemble into REDZONE Shelving. Our welded steel construction and heavy-duty locking mechanism ensures peace of mind on the job or in the parking lot.



HIGH SECURITY

welded steel box and shelf construction



UNMATCHED ORGANIZATION & EFFICIENCY

with no wasted space below or between drawers



UNMATCHED DURABILITY

box construction strengthens and rigidizes shelf unit



EXTRA LARGE STEEL DRAWERS

17"x14"x4" or 6" with ball bearing slides rated at 75 pounds per drawer



FAST AND EASY ASSEMBLY

modules bolt to end panels. Add top shelf to complete unit.



FULLY FUNCTIONAL 16" SECURE MODULE TOP

designed like a 16" shelf for additional storage



Secure Storage Shelf Units (42" Wide)

	MODEL		HEIGHT	DIVIDERS	WEIGHT
1	Full Size Vans				
•	9381-3-03	Secure Storage Shelf Unit (Includes end panels and top shelf)	44"	8	104 lbs.
2	High Roof Van	S			
•	9391-3-03	Secure Storage Shelf Unit (Includes end panels, top and center shelf)	60"	12	108 lbs.
3	Storage Modu	e Only (for 42" wide shelf uni	ts) ORDE	R SEPARA	TELY
	9040-3-01	Door Storage Module			47 lbs.
4	9045-3-02	5 Drawer Srorage Module			78 lbs.

Secure Storage Service Parts

MODEL	DESCRIPTION	WEIGHT
70206-xx	Replacement Lock Kit	117 lbs.
70210-xx	Key Kit	1 lb.
70211-xx	Replacement D Handle Kit	1 lb.
xx- Designate	es key code. Specify key code 11-20 when ordering.	

SELECT THE SHELF UNIT TO FIT YOUR VAN





EZ-CUBE WELDED SHELVING

Heavy-duty van storage, made easy. Our fully arc-welded WEATHER GUARD® EZ-Cube Shelving is pre-assembled and ready to install. Pre-punched shelves allow for quick installation of cabinets, bin dividers, or accessory doors. Heavy-gauge steel construction with our signature bright white powder coat ensure years of durability, and a professional appearance.

TAPERED END PANEL DESIGN

allows a close fit to the van wall and additional cargo space in the middle of the van

FULLY ARC WELDED

for durable construction and no assembly

HEMMED SHELVES

provide extra strength and a lip in front of the shelf for load retention

BOTTOM SHELF IS PRE-PUNCHED

for EZ installation of accessory cabinets on page 30



MIDDLE TWO SHELVES ARE PRE-PUNCHED

for EZ Bin Dividers

BOTTOM RETAINER LIP

is made of durable, heavy gauge steel

EZ SHELF DOORS

turns bottom shelf into a cabinet



EZ Bin Dividers mount to two middle shelves

EZ-Cube for Full-Size Vans

MODEL	SHELVES	HEIGHT	WIDTH	TOP DEPTH	BOTTOM DEPTH	WEIGHT
9400-3-01	4	43¾"	42"	111/4"	13¾"	76 lbs.
9452-3-01	4	43¾"	51"	111/4"	13¾"	90 lbs.

Accessories for EZ-Cube Shelving

MODEL	DESCRIPTION	WEIGHT
8401-3-01	EZ Bin Dividers (8)	18 lbs.
8841	EZ Shelf Mat (trim to fit)	1 lb.
8502-3-01	EZ Shelf Door (42" wide X 10" high)	17 lbs.
8503-3-01	EZ Shelf Door (51" wide X 10" high)	20 lbs.



Wheel Well Base Cabinet

Designed to fit over the wheel well and provide a flat, sturdy foundation for Shelf Units, Parts Cabinets, or Drawer Units.

MODEL	HEIGHT	WIDTH	DEPTH	WEIGHT
9444-3-01	133/4"	423/4"	15"	49 lbs.

SHELVING ACCESSORIES

A Shelf Doors with High Security D Handle Lock

MODEL	HEIGHT	SHELF WIDTH	WEIGHT	
9502-3-01	11"	28"	10 lbs.	
9503-3-01	11"	36"	13 lbs.	
9504-3-01	11"	42"	17 lbs.	
9505-3-01	11"	52"	21 lbs.	
9506-3-01	11"	60"	25 lbs.	

Light Weight Shelf Back Panels (not shown) use with shelf doors to turn a shelf into a cabinet



	MODEL	петант	SHELF WIDTH	WEIGHT	
	9602-3-02	73/4"	28"	2 lbs.	
	9603-3-02	73/4"	36"	2 lbs.	
	9604-3-02	73/4"	42"	3 lbs.	
	9605-3-02	73/4"	52"	4 lbs.	
	9606-3-02	73/4"	60"	5 lbs.	
J	9602-3-01	141/2"	28"	4 lbs.	
	9603-3-01	141/2"	36"	4 lbs.	
	9604-3-01	141/2"	42"	6 lbs.	
	9605-3-01	141/2"	52"	8 lbs.	
	9606-3-01	141/2"	60"	10 lbs.	

B Retainer Lips keeps items in place under shelf units



MODEL	HEIGHT	SHELF WIDTH	DEPTH	WEIGHT
9702-3-02	1½"	28"	11/2"	1 lb.
9703-3-02	1½"	36"	1½"	1 lb.
9704-3-02	1½"	42"	11/2"	1 lb.
9705-3-02	1½"	52"	1½"	2 lbs.
9706-3-02	1½"	60"	1½"	2 lbs.

Required to use Nissan NV Floor Mounting Points

c Divider Sets keep things on the shelf in place

MODEL	HEIGHT	SHELF DEPTH	DIVIDERS	WEIGHT
9820	2"	10"	4	2 lbs.
9823	2"	13"	4	2 lbs.
9825	2"	13½"	4	2 lbs.
9826	2"	16"	4	2 lbs.



Accessories End panel and shelf

	MODEL	DESCRIPTION	WEIGHT
E	8866	Fire Extinguisher	6 lbs.
F	8841	Hard Hat Bracket	2 lbs.
G	9832	Shelf Mat (13" deep shelves)	1 lb.
Н	9832	Shelf Mat (13" & 10½ deep shelves)	1 lb.
- 1	9836	Shelf Mat (16" deep shelves)	1 lb.
J	9880-3-01	Literature Holder	11 lbs.


NEW ITEMS AVAILABLE JUNE 2018



D Quick Adjust Handle Kit

Includes handles and pins for fast, toolless adjustability

MODEL	WEIGHT	
70202	0.2 lbs.	



Bin Sets sturdy plastic bins sized to fit new van shelving

	MODEL	HEIGHT	WIDTH	DEPTH	BINS	WEIGHT
K	9854-7-01	5"	5½"	143/4"	9	1 lb.
L	9855-7-01	7"	81/4"	143/4"	6	1 lb.
M	9856-7-01	7"	161/2"	143/4"	3	1 lb.
	9858-7-01	5"	5½"	101/8"	9	8 lbs.
N	9859-7-01	7"	81/4"	101/8"	6	8 lbs.

REDZONE ACCESSORIES

Looking for parts and supplies won't slow you down with new and re-engineered REDZONE van storage accessories. Organizers and holders keep frequently used items in easy reach for maximum productivity. Tool cabinets, parts bin boxes, and locking storage keep small components organized.

CUSTOMIZED ORGANIZATION

for supplies and tools

HEAVY DUTY 18 GAUGE STEEL CONSTRUCTION

makes for tough, long lasting accessories

POWDER COAT FINISH

provides durability


EASY TO INSTALL

to shelf end panels, bulkheads, and door











BUCKET AND TANK HOLDERS











REDZONE Accessories

	MODEL	DESCRIPTION	HEIGHT	WIDTH	DEPTH	WEIGHT
1	9874-7-01	Can Organizer	9.8"	12"	4"	3 lbs.
2	9879-7-01	Tool Organizer	5½"	15"	4"	3 lbs.
3	9881-7-01	Caulk Tube Tray	7½"	13½"	7½"	41/4 lbs.
4	9882-7-01	Wire Spool Holder End Mount	26"	14"	6"	12 lbs.
5	9883-7-01	Large Parts Bin	11"	13"	7"	10 lbs.
6	9884-7-01	Medium Parts Bin	6½"	13"	7"	8 lbs.
7	9885-7-01	5 Gallon Bucket Holder	61/4"	111/4"	111/4"	8 lbs.
8	9886-7-01	30# Refrigerant Tank Holder	103/4"	93/4"	93/4"	9 lbs.
9	9887-7-01	Ladder Holder	4"	1½"	31/2"	⅓ lb.
10	9891-7-01	Large Hook (5" diameter)	8"	11/4"	5"	½ lb.
11	9892-7-01	2 Hook Holder (5" diameter)	8"	9"	5"	½ lb.
12	9893-7-01	3 Hook Cord or Tool Holder	51/4"	9"	41/2"	½ lb.

CABINETS

High quality, durable Drawer Cabinets feature latches for each drawer, smooth ball-bearing rollers, and secure locks that can be keyed alike. Bin Cabinets feature hook and loop fasteners to securely hold bins in place.





Mechanics Grade Tool Cabinets

High quality and durable mechanics grade tool cabinets for your van feature easy-to-grip handles and smooth ball-bearing rollers.

	MODEL	DRAWERS	HEIGHT	WIDTH	DEPTH	WEIGHT
1	9912-3-02*	2	12"	16"	13.7"	26 lbs.
2	9914-3-02*	4	12"	16"	13.7"	32 lbs.
3	9924-3-02*	4	24"	16"	13.7"	48 lbs.
4	9928-3-02	8	24"	16"	13.7"	60 lbs.
5	9984-3-01	4	24"	18"	13.7"	53 lbs.
6	9988-3-01	8	24"	18"	13.7"	60 lbs.

^{*} Order Mounting Kit 9994 for secure assembly to shelf



MODEL	DESCRIPTION	WEIGHT
9822-3-01	Divider Kit for Shallow Drawers	2 lbs.
9824-3-01	Divider Kit for Deep Drawers	2 lbs.



NEW IMPROVED!

The new van shelf design includes cabinet mounting holes that make it easier to assemble and install. There are two fast ways to mount cabinets and parts boxes to van shelves.

- When you have side by side cabinets, invert the shelf when assembling the shelf unit and mount cabinets directly to shelf.
- If you need storage space to the side of the cabinet, use Cabinet Mounting Spacer Kit Model 9994 to mount the cabinet to the shelf. The dividers included with each shelf keep small parts from getting under the cabinet.

Cabinet Accessory Mounting

MODEL	DESCRIPTION	WEIGHT
9994	Cabinet Mounting Spacer Kit (13½" and 16" deep shelves)	1 lb.
9996-3-01	Mounting Bracket Kit (16" shelves)	1 lb.





Invert shelf when assembling it and mount cabinet directly to shelf.

PARTS BOXES AND BINS



	MODEL	BINS	HEIGHT	WIDTH	DEPTH	WEIGHT
1	9906-3-02*	6	4½"	32½"	113/4"	18 lbs.
2	9909-3-02*	9	12"	17"	113/4"	28 lbs.
3	9918-3-02*	18	12"	32½"	113/4"	54 lbs.
4	9950-7-02**	N/A	12.6"	20.3"	14.4"	4 lbs.
5	9951-9-01	N/A	3"	18½"	13"	3 lbs.
Special Order Cabinets						
6	8908-3*	8	81/2"	22"	113/4"	24 lbs.



^{*} Order Mounting Kit 9994 for secure assembly to shelf



Additional plastic bins are available. Order part 70214

GRAB & GO TOOL CART

Our new, modular 3-piece rolling tool chest puts those tools and parts used on every job at your fingertips. Heavy-duty construction keeps your productivity rolling for years to come.

- Modular, 3-piece rolling tool chest
- · Removable tool box with steel tray
- Sliding drawer unit
- Tilt-out storage bin
- Telescoping handle





Grab & Go Tool Cart

MODEL	HEIGHT	WIDTH	DEPTH	BOXES	WEIGHT
9953-7-01	28½"	20"	12"	3	24 lbs.

ACCESSORIES





Steel Work Top

	MODEL	DESCRIPTION	HEIGHT	WIDTH	DEPTH	WEIGHT
1	8867-3-01	Steel Work Top	1½"	42"	18"	6 lbs.
2	9912-3-02	2 Drawer Cabinet	12"	16"	13.7"	26 lbs.
3	9914-3-02	2 Drawer Cabinet	12"	16"	13.7"	32 lbs.
4	9444-3-01	Wheel Well Cabinet	13¾"	423/4"	15"	9 lbs.

Strong Box

High-security box for the inside of a van that features 1/4" plate steel around the lid opening and the WATCHMAN® IV Lock System.

MODEL	HEIGHT	WIDTH	DEPTH	WEIGHT
9036-3	16"	36¾"	193/4"	93 lbs.

STORAGE CABINETS



Great for securing electronics or expensive equipment. Our new locking storage cabinets feature secure locking D-Handles and tool-less reversible doors.

Stackable Locking Storage Cabinets

	MODEL	SHELVES	HEIGHT	WIDTH	DEPTH	WEIGHT
1	9020-3-01	N/A	22"	18"	16"	25 lbs.
2	9021-3-01	2*	22"	18"	16"	35 lbs.

*Removable Shelves

TANK HOLDERS & FLOOR MOUNTED



You're a professional, a specialist. You need specific equipment to keep at the top of your game. WEATHER GUARD® Van Solutions has what you need. Tank and cable racks, and catalog table units.

Floor Mounted Accessories

	MODEL	DESCRIPTION	HEIGHT	WIDTH	DEPTH	WEIGHT
1	9861-3-01	Cable Spool Holder	42½"	19¾"	161/4"	37 lbs.
2	9862-3-01	Tank Holder 3 - 50 lb.	45½"	15½"	8"	31 lbs.
3	9863-3-01	Tank Holder 2 - 30 lb., 1 - 50 lb.	40"	15½"	8"	27 lbs.
4	9864-3-01	Tank Holder 4 - 30 lb.	48½"	13"	8"	31 lbs.
5	9860-3-01	Catalog File Unit	36"	6"	12	16 lbs.

DOOR STORAGE









These door organizers keep tools and supplies close by. No digging around inside the van for those items used on every job. Durable steel trays and lids keep everything in place while driving. Adjustable dividers let you customize. You not only build or repair, but educate and inform customers. Catalog and literature holders keep information at hand, for your customers or crews.

Door Trays and Literature Holders

		MODEL	HEIGHT	WIDTH	DEPTH	WEIGHT
i	1	9871-3-01	213/4"	201/4"	45/8"	19 lbs.
	2	9872-3-01	213/4"	201/4"	45/8"	18 lbs.
*	3	9873-3-01	213/4"	201/4"	45/8"	19 lbs.
	4	9880-3-01	16"	13"	5"	11 lbs.



CAB COMMAND CENTER

Rethought and repurposed. Not a file box, but a between-seat Cab Command Center! Plenty of room for your laptop and hanging files. Handy clip board on lid and extra storage for personal items. Power Pass® electrical pass-thru grommet lets you keep everything charged while you're on the road. Our D-Handle lock keeps everything safe when you're on the job. Easy to release interior latch lets you take it when you need it. Use Model 9010-3-01 for Ford Transit, Ram ProMaster® vans and Model 9012-3-01 for Sprinter, GM and Ford E-Series vans.



HIDDEN LATCH TO BASE

means only you can remove it from your vehicle

SIMPLIFIED INSTALLATION

gets you back on the job quickly



POWER PASS® ELECTRICAL PASS-THRU GROMMET

allows you to charge items within the box

SECURE D HANDLE LOCKS

single point latching for theft-resistance

RAISED MOUNTING BASE FOR 6" FLOOR CLEARANCE

with tamper-resistant Torx® head mounting bolts






Cab Command Center for Ford Transit and RAM ProMaster®

MODEL	HEIGHT	WIDTH	DEPTH	WEIGHT
9010-3-01	18"	7½"	20"	30 lbs.



MODEL	HEIGHT	WIDTH	DEPTH	WEIGHT
9012-3-01	12"	13"	20"	30 lbs.



Window Screens

Welded steel mesh screens add security for vans with windows. Black powder coat finish is durable, reduces glare, and maximizes visibility through screen.

MODEL	VAN TYPE	QUANT.	DESCRIPTION	WEIGHT
88021	'92 & Newer Ford E-Series	2	Side Door - Hinged	8 lbs.
88022	'92 & Newer Ford E-Series	2	Rear Door - Hinged	8 lbs.
88023	'92 & Newer Ford E-Series	1	Side Door - Sliding	8 lbs.
88026	'96 & Newer Full-Size GM	2	Side Door - Sliding	8 lbs.
88027	'96 & Newer Full-Size GM	2	Side Door - Hinged	7 lbs.
88028	'96 & Newer Full-Size GM	2	Rear Door - Hinged	8 lbs.
88040	'07 & Newer Sprinter	1	Side Door	7 lbs.
88041	'07 & Newer Sprinter	2	Rear Door	9 lbs.
88050	Ram ProMaster®	2	Rear Door	9 lbs.
88051	Ram ProMaster®	1	Side Door	7 lbs.
88052	Ram ProMaster®	1	Side, Fixed	7 lbs.
88054	'14 & Newer Transit Connect		Rear Door	11 lbs.
88055	'14 & Newer Transit Connect 120" WB		Side Door	8 lbs.
88056	'14 & Newer Transit Connect 105" WB		Side Door	8 lbs.
88060	Ford Transit Low-Roof	2	Rear Door	8 lbs.
88061	Ford Transit Low-Roof	1	Side Door - Sliding	8 lbs.
88062	Ford Transit Mid/High-Roof	2	Rear Door	9 lbs.
88063	Ford Transit Mid/High-Roof	1	Side Door	9 lbs.
88064	Ford Transit Low-Roof	2	Side Door - Hinged	8 lbs.



Van Floor Mats

Designed to cover seating wells in the van floor. Required when installing bulkhead units and other equipment.

MODEL	VAN TYPE	WHEELBASE	WEIGHT
89011	70" x 124" rectangular (must be c vans)	ut to fit any style	55 lbs.
89015	'96 & Newer GM	135"	55 lbs.
89017	'92 & Newer Ford E-Series	Standard	60 lbs.
89020	'14 & Newer Ram ProMaster®	118"	32 lbs.
89021	'14 & Newer Ram ProMaster®	136"	39 lbs.
89022	'14 & Newer Ram ProMaster®	158"	46 lbs.
89023	'14 & Newer Ram ProMaster®	158" Extended	49 lbs.
89024	'15 & Newer Ford Transit	130"	45 lbs.
89025	'15 & Newer Ford Transit	148"	50 lbs.
89026	'15 & NewerFord Transit	148" Extended	55 lbs.
89027	'16 & Newer Ram ProMaster City		30 lbs.

PACK RAT® DRAWER UNITS

Have your equipment waiting for you as soon as you open the door. These heavy-duty pull-out drawer units can be mounted inside the side or rear door openings. They offer easy access to hundreds of pounds of tools and supplies, while leaving floor space open for hauling materials or moving in and out of the vehicle.





on top and sides allows for a 750 lb. load rating when evenly distributed on top of unit

12-GAUGE STEEL SKIDS

and full width ribs underneath and inside the unit add extra strength

SMOOTH ROLLING DRAWER

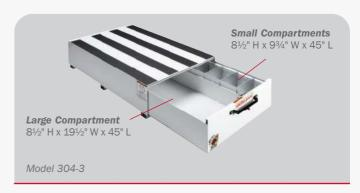
provides trouble free operation and handles up to 425 lbs. of equipment





Tool Drawer

MODEL	HEIGHT	WIDTH	DEPTH	COMPARTMENTS	WEIGHT
310-3-01	173/4"	121/4"	42"	1	56 lbs.



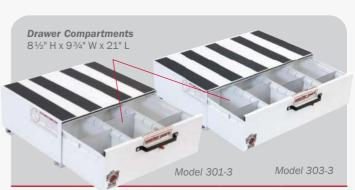
Extra Wide Compartment 48" Long Drawer Unit

MODEL	HEIGHT	WIDTH	COMPARTMENTS	DIVIDERS	WEIGHT
304-3	91/2"	30"	2	6	220 lbs.
334-3	13"	30"	2	6	245 lbs.



9½" High x 24" Long Drawer Unit

MODEL	WIDTH	COMPARTMENTS	DIVIDERS	WEIGHT
312-3	30"	3	12	151 lbs.




13" High x 24" Long Drawer Units

MODEL	WIDTH	COMPARTMENTS	DIVIDERS	WEIGHT
301-3	30"	3	12	169 lbs.
303-3	393/4"	4	12	217 lbs.



9½" High x 48" Long Drawer Units

MODEL	WIDTH	COMPARTMENTS	DIVIDERS	WEIGHT
305-3	101/4"	1	6	106 lbs.
306-3	20"	2	12	179 lbs.
307-3	30"	3	18	247 lbs.
308-3 (white)	39¾"	4	24	322 lbs.
308-5 (black)	39¾"	4	24	322 lbs.



13" High x 48" Long Drawer Units

MODEL	WIDTH	COMPARTMENTS	DIVIDERS	WEIGHT
335-3	101/4"	1	6	130 lbs.
336-3	20"	2	12	210 lbs.
337-3	30"	3	18	294 lbs.
338-3 (white)	39¾"	4	24	383 lbs.
338-5 (black)	393/4"	4	24	383 lbs.

ITEMIZER® DRAWER UNITS

This exclusive, lightweight aluminum storage solution conveniently increases your storage space by placing small equipment at your fingertips without the need to crawl inside the van. Drawer dividers provide an extensive array of organizing options.

LIGHTWEIGHT ALUMINUM DRAWERS

carry up to 75 lbs. of equipment each

UNITS CAN BE STACKED

as needed for additional storage

ROLLER MOUNTED DRAWERS

glide open to full extension

ADJUSTABLE DRAWER DIVIDERS

offer greater flexibility



ANTI-SKID STRIPS

provides traction for wet and muddy boots


LOCK MOUNT

is provided for installation of optional camlock



Lateral Drawer Units

MODEL	DRAWERS	HEIGHT	WIDTH	DEPTH	WEIGHT
314-3	1	63/4"	121/4"	49"	26 lbs.
316-3	2 Lateral	63/4"	24"	49"	55 lbs.
317-3	3 Lateral	63/4"	36"	49"	85 lbs.
318-3	4 Lateral	63/4"	48"	49"	110 lbs.



Stacked Drawer Units

MODEL	DRAWERS	HEIGHT	WIDTH	DEPTH	WEIGHT
326-3	2 Stacked	121/4"	121/4"	49"	48 lbs.
327-3	3 Stacked	173/4"	121/4"	49"	71 lbs.
328-3	4 Stacked	23½"	121/4"	49"	92 lbs.
328-3	4 Stacked	23½"	124"	49"	92 lbs.

BED RAT® SLIDING PLATFORM

Extend your van's workspace and bring heavy loads to you, instead of bending in to get them, with this sliding platform. Sized to fit your work needs, BED RAT® Sliding Platforms are available for both side and rear door openings.

70% EXTENSION

for easy access of stored materials and tools

750 LB. TOTAL CAPACITY

when weight is evenly distributed on the platform

10½" HIGH SIDE PANELS

are made from steel and help keep materials on the deck



FOR FULL-SIZE VAN SIDE DOOR Model 3100 Perfect for curb side loading and unloading from the side door of Full-size vans.

BED RAT® Sliding Platforms

MODEL	HEIGHT	WIDTH	DEPTH	WEIGHT
3100	43/4"	22"-443/4"	54"	97 lbs.
3200	43/4"	443/4"	68"	123 lbs.
3400	43/4"	443/4"	90"	155 lbs.

The BED RAT® can fit a 22" - 44 3/4" deck





EZGlide2 DROP-DOWN LADDER RACK



CHOOSE A MOUNTING KIT

(Mounting Kits are not needed for Chevy Express, GMC Savana or Ford E-Series. See Step 2)



Mounting Channel Kits

All Mounting Channel Kits attach to factory mounting points. No drilling required. All hardware included.

MODEL	DETAILS	WEIGHT
2102-0-01	Mounting Channel Kit Ford Transit 148" and XWB	15 lbs.
2130-0-01	Mounting Channel Kit Ford Transit 130" WB	12 lbs.
2113-0-01	Mounting Channel Kit Sprinter, Nissan NV Low Roof	15 lbs.
2115-0-01	Mounting Channel Kit Ram ProMaster®	15 lbs.
2085-0-01	Compact Kit Ford Transit Connect, Chevy City Express, RAM ProMaster City™, Mercedes Metris, Nissan NV200, Nissan NV High Roof	15 lbs.
2505	Service Body Kit Knapheide, Reading and similar service bodies	9 lbs.

SELECT A DROP-DOWN LADDER RACK (Single-Side Only with Crossmembers) STEP 2



Drop-Down Ladder Rack

Drop-down can mount on driver or passenger side. Rack fits 16' to 40' Extension, 5' to 10' Step and 3' to 8' Podium, evenly distributed on ladder rack. Carry ladders appropriate to the size of the vehicle.

MODEL	PRODUCT	DETAILS	WEIGHT
2291-3-01	Extended Drop-Down Mid/High-Roof Vans	Includes Two 70" Cross Members which can be set at 96" or 77" center to center	77 lbs.
2271-3-01	Fixed Drop-Down Full Size Vans	Includes Two 70" Cross Members which can be set at 96" or 77" center to center	77 lbs.
2261-3-01	Fixed Drop-Down Compact Vans	Includes Two 60" Cross Members which can be set at 77" center to center	83 lbs.

OPTIONAL ADD A DROP-DOWN LADDER RACK ACCESSORY



Drop-Down Ladder Rack Accessories

Long ladder kits fit 16' to 40' Extension, 5' to 10' Step and 3' to 8' Podium, evenly distributed on ladder rack. Short ladder kits include a center cross member to carry shorter ladders on opposite side of rack.

MODEL	PRODUCT	DETAILS	WEIGHT
2295-3-01	Extended Drop-Down Long Ladder Kit Mid/High-Roof Vans	For Cross Members set at 96" or 77" center to center. Installs to 2291-3-01 (Cross-members not included)	48 lbs.
2297-3-01	Extended Drop-Down Short Ladder Kit Mid/High-Roof Vans	Includes 70" Cross Member which can be set at 42" center to center. Installs to 2291-3-01	55 lbs.
2275-3-01	Fixed Drop-Down Long Ladder Kit - Full Size Vans	For Cross Members set at 96" or 77" center to center. Installs to 2271-3-01 (Cross-members not included)	51 lbs.
2277-3-01	Fixed Drop-Down Short Ladder Kit Full Size Vans	Includes 70" Cross Member which can be set at 42" center to center. Installs to 2271-3-01	57 lbs.
2265-3-01	Fixed Drop-Down Long Ladder Kit Compact Vans	For Cross Members set at 77" center to center. Installs to 2261-3-01 (Cross-members not included)	58 lbs.
2267-3-01	Fixed Drop-Down Short Ladder Kit Compact Vans	Includes 60" Cross Member which can be set at 42" center to center. Installs to 2261-3-01	61 lbs.

Always properly secure ladders to the ladder rack while driving. Transporting ladders longer than the vehicle is not recommended.

Accessories			
MODEL	DETAILS	WEIGHT	
2501	Warning Light Holder	3 lbs.	
2502	Mirror Holder (not for use with 255 Driver's Side Drop-Down kit)	3 lbs.	
2503	Velcro Straps	1 lb.	
2504	Mirror	2 lbs.	
2254D-3-01	Quick Clamp Add-On Kit (Driver Side)	13 lbs.	
2254P-3-01	Quick Clamp Add-On Kit (Passenger Side)	13 lbs.	
2060-3-01	Accessory Cross Member (Compact Vans 60" Wide)	6 lbs.	
2070-3-01	Accessory Cross Member (Full Size Vans 70" Wide)	6 lbs.	



QUICK CLAMP ALUMINUM RACKS

Introducing the new and improved Quick Clamp Aluminum Racks engineered to fit *Full-Size Vans* and Compact Vans. Not recommended for vans with roof heights above 84 inches.



WEATHER GUARD® VAN SOLUTIONS TRADEMARKED RED TIPS

show the world that you work with the highest quality equipment available

LONG LASTING DESIGN

utilizing a 70" extruded aluminum rail and stainless steel hardware. Designed for use with WEATHER GUARD® mounting channel kits or gutter clamps. Gas springs with internal brass bushings prevent strip-out

ANTI-WEAR PROTECTION

on clamps helps protect ladders during transport

QUICK CLAMP RACK AND ACCESSORY CROSS MEMBER



Patented Quick Clamp Rack clamping mechanism can be locked with a padlock for security.



Works with model 234-3-03 and 236-3-03 Quick Clamp Racks to accommodate short ladders and provide additional support.

Quick Clamp Rack for Full Size Vans


MODEL	DETAILS	WEIGHT
234-3-03	Quick Clamp Rack - 70" Dual	58 lbs.
236-3-03	Quick Clamp Rack - 70" Single (curb side only)	48 lbs.
223-3-03	Quick Clamp Rack- 60" Single (curb side only)	44 lbs.
224-3-03	Quick Clamp Rack - 60" Dual	54 lbs.

Quick Clamp Rack - Full Size Accessory Cross Member

MODEL	DETAILS	WEIGHT
233-3-03	Quick Clamp Rack - 70" Accessory Cross Member	19 lbs.
225-3-03	Quick Clamp Rack - 60" Accessory Cross Member	16 lbs.







Mounting Channel Kits

All Mounting Channel Kits attach to factory mounting points. No drilling required. All hardware included.

MODEL	DETAILS	WEIGHT
2102-0-01	Mounting Channel Kit Ford Transit 148" and XWB	15 lbs.
2130-0-01	Mounting Channel Kit Ford Transit 130" WB	12 lbs.
2113-0-01	Mounting Channel Kit Sprinter, Nissan NV Low Roof	15 lbs.
2115-0-01	Mounting Channel Kit Ram ProMaster®	15 lbs.
2085-0-01	Compact Kit Ford Transit Connect, Chevy City Express, RAM ProMaster City™, Mercedes Metris, Nissan NV200, Nissan NV High Roof	15 lbs.
2505	Service Body Kit Knapheide, Reading and similar service bodies	9 lbs.

ALUMINUM RACKS - FULL-SIZE VANS WITH SIDE GUTTERS

Our Quick Clamp Racks are engineered to make loading and unloading your ladder an easy one-person operation by leaning the front of the ladder against the front hook and swinging it up onto the rack. Close the gas spring assisted Quick Clamp and you're ready to roll. Designed for Chevrolet Express, GMC Savana and Ford E-Series Vans.



WEATHER GUARD® VAN SOLUTIONS TRADEMARKED RED TIPS

show the world that you work with the highest quality equipment available

LONG LASTING DESIGN

utilizing a 70" extruded aluminum rail and stainless steel hardware. Designed for use with WEATHER GUARD® mounting channel kits or gutter clamps. Gas springs with internal brass bushings prevent strip-out

ANTI-WEAR PROTECTION

on clamps helps protect ladders during transport



Mounting leg attaches to the van with a stainless steel gutter clamp painted brite white.



Patented Quick Clamp Rack clamping mechanism can be locked with a padlock for security.



Center mounting leg provides additional support and stability.



Accessory Cross Member for Full Size Vans

MODEL	DETAILS	WEIGHT
233-3-01	Fits Models 234-3-01, 236-3-01	21 lbs.

Quick Clamp Rack for Full Size Vans

MODEL	DETAILS	WEIGHT
234-3-01	Dual Clamp Rack (street side/curb side)	76 lbs.

ALL-PURPOSE RACKS

Versatile and rugged, our All-Purpose Racks create a space for all the long equipment you need to carry. Available in aluminum or steel, WEATHER GUARD® Roof Racks offer a number of different mounting and accessory options.

CHOOSE A MOUNTING KIT

(Mounting Kits are not needed for Chevy Express, GMC Savana or Ford E-Series. See Step 2)



Mounting Channel Kits

All Mounting Channel Kits attach to factory mounting points. No drilling

MODEL	DETAILS	WEIGHT
2102-0-01	Mounting Channel Kit Ford Transit 148" and XWB	15 lbs.
2130-0-01	Mounting Channel Kit Ford Transit 130" WB	12 lbs.
2113-0-01	Mounting Channel Kit Sprinter, Nissan NV Low Roof	15 lbs.
2115-0-01	Mounting Channel Kit Ram ProMaster®	15 lbs.
2085-0-01	Compact Kit Ford Transit Connect, Chevy City Express, RAM ProMaster City™, Mercedes Metris, Nissan NV200, Nissan NV High Roof	15 lbs.
2505	Service Body Kit Knapheide, Reading and similar service bodies	9 lbs.

SELECT ALL PURPOSE RACK & ACCESSORY CROSS MEMBERS



Powder Coated Aluminum Rack for Full-Size Vans

MODEL	DETAILS	WEIGHT
209-3-03	70" All Purpose Rack	35 lbs.
2097-3-03	70" All Purpose Accessory Cross Member	43 lbs.
2097-3	Accessory Cross Member	20 lbs.

Ford E-Series, Chevy Express, & GMC Savana do not require a mounting channel kit

Powder Coated Aluminum Rack for Compact Vans

MODEL	DETAILS	WEIGHT
218-3-03	60" All Purpose Aluminum Van Rack	31 lbs.
222-3-03	60" All Purpose Accessory Cross Member	17 lbs.



Powder Coated Heavy Duty Steel Rack for Chevy Express, GMC Savana, Ford E-Series

MODEL	DETAILS	WEIGHT
205-3	2 Cross Member Rack - White	42 lbs.
216-3	3 Cross Member Rack - White	62 lbs.
2056-3	Accessory Cross Member - White	23 lbs.

SAFARI RACK - FULL-SIZE VANS

Excellent for hauling all types of materials, the Safari Rack easily accommodates 4-foot wide loads and distributes the weight evenly over eight cross members to protect the roof of the van. Fits GMC Savana, Chevy Express, Ford E-Series only.

FRONT & REAR **CROSS MEMBERS**

extend over the ends of the van for protection when loading ladders and other long materials

ANTI-WEAR PROTECTION

on cross members helps protect ladders and building materials during transport

CROSS MEMBERS

are constructed of 13-gauge, 11/4" x 11/4" square steel tubing and spread the load evenly to protect long, fragile materials

AIR FOIL

eliminates wind noise and mounts to the front of the cross member

STAINLESS STEEL MOUNTING BRACKETS

are extra wide for superior attachment strength to the gutter

VELCRO STRAPS

assist in securing your ladder for transport



Safari Rack

MODEL	DETAILS	LENGTH	WIDTH	HEIGHT	WEIGHT
210-3	Safari Rack	140"	64"	150¾"	205 lbs.

For GMC Savanam Chevy Express, Ford E-Series vans only.

SLIDING LADDER RACK

Our Sliding Ladder Rack provides quick and easy ladder storage inside your van, enclosed trailer, or cube van. Rugged and durable, this rack fits 8-foot step, extension, or multi-position ladders up to 80 lbs. mounted to the roof. Updated for easy mounting to Transit and ProMaster vans.

UNIVERSAL MOUNTING BRACKFT

adjusts to different vehicles

3-PIECE RAIL ASSEMBLY

accepts up to an 8' ladder

NEW ROOF MOUNTING BRACKET

for Transit and ProMaster installation

ADJUSTABLE CRADLE

accommodates different types of ladders

TENSION CORD GUIDE

prevents cords from tangling

SAFETY CABLE

secures ladder in place



Sliding Ladder Rack

MODEL	DETAILS	LENGTH	WIDTH	HEIGHT	WEIGHT
250	Sliding Ladder Rack	461/2"	17"	13%"	30 lbs.

CONDUIT CARRIERS

Aluminum Conduit Carrier

mounts to all Weather Guard Ladder Racks

MODEL	DETAILS	LENGTH	WIDTH	HEIGHT	WEIGHT
237	Conduit Carrier	121½"	11"	6"	40 lbs.
238	Extension	6"	11"	6"	4 lbs.

(Mounts to EZGLIDE2[™] with third Cross Member.)

Make-Your-Own Conduit Carrier

MODEL	WEIGHT
239	4 lbs.

PVC not included. Separately purchase a section of standard 6" PVC (9ASTM D2665) plastic drain pipe. Coordinate the length of the PVC with the length of conduit you'll be carrying.







Model 238

Roof Rack Fitting Guide

T **COMPACT VANS FULL-SIZE VANS OTHER** Low-roof Mid-/High-roof Chevrolet City Express 2015-2018 Ram ProMaster City" 2015-2018 VEHICLE Ford Transit Connect 2010-2013 Box Trucks/Trailers Ford Transit Conne 2014-2018 Nissan NV200 2014-2018 Service Bodies TYPE Chevrolet Express 1996-2018 GMC Savana 1996-2018 lercedes Sprinter 2007-2018 Ram ProMaster® 2014-2018 MODEL YEARS Nissan NV 2011-2018 **MOUNTING KITS** 2085-0-01 N/R N/RX X X X X X \mathbf{X}^2 2102-0-01 N/R N/R 2130-0-01 X^2 N/R N/R X^2 2113-0-01 N/R N/R X X X 2115-0-01 X N/RN/R N/R N/R EZGLIDE2™ DROP-DOWN LADDER RACKS 2261-3-01 X X X X X X 2265-3-01 X X X X X 2267-3-01 X X X X X X 2271-3-01 $\mathbf{X}^{\mathtt{1}}$ Χ¹ Χ¹ X 2275-3-01 X1 X1 X1 X 2277-3-01 X1 X1 X1 X 2291-3-01 X X X X X X X X X X 2295-3-01 X X X X X 2297-3-01 **ALUMINUM QUICK CLAMP RACKS** 223-3-03 X Х Х X X Х 224-3-03 X X 225-3-03 X X X X X X 233-3-01 X1 X1 X1 234-3-01 X1 X1 X1 233-3-03 X 234-3-03 X X 236-3-03 **ALUMINUM ALL-PURPOSE RACKS** 209-3-03 X1 Х Χ X1 Χ X X 2097-3-03 X¹ X¹ X1 X X X X 218-3-03 X X X X X X 222-3-03 STEEL ALL-PURPOSE RACKS 205-3-205-5 X1 X1 X1 X1 216-3-216-5 2056-3-2056-5 X1 X1 X1

1. Gutter-mounted Van Rack

Part Number Reference Guide

MODEL	DESCRIPTION	PAGE
205-3	All-Purpose Steel Van Rack (gutter mount)	32,34
205-5	All-Purpose Steel Van Rack (black, gutter mount)	34
2056-3	Accessory Cross Member	32,34
2056-5 2060-3-01	Accessory Cross Member (black)	34 29
2060-3-01	EZGLIDE2™ Accessory Cross Member 60" EZGLIDE2™ Accessory Cross Member 70"	29
2085-0-01	Roof Mounting Channel Kit (compact van 85")	28,30,32
209-3-03	All Purpose Aluminum Rack (full-size van)	32, 34
2097-3-03	All Purpose Aluminum Accessory Cross Member	32, 34
2102-0-01	Roof Mounting Kit (Transit 148" WB, 148" XWB)	28, 30,32
210·3 2113·0·01	Safari Rack (gutter mount) Roof Mounting Kit (Sprinter/Nissan NV)	33 28.30.32
2115-0-01	Roof Mounting Kit (Promaster)	28,30,32
2130-0-01	Roof Mounting Kit (Transit 130" WB)	28,30,32
216-3	3-bar All-Purpose Steel Van Rack (gutter mount)	32,34
216-5	3-bar All-Purpose Steel Van Rack (black, gutter mount)	34
218-3-03	All Purpose Alum Compact Assessary Cross Mambar	32,34
222-3-03	All Purpose Alum Compact Accessory Cross Member Quick Clamp Rack (compact van, passenger side)	32,34
224-3-03	Quick Clamp Rack (compact van, passenger side)	30,34
225-3-03	Quick Clamp Compact Accessory Cross Member	30,34
2254D-3-01	EZGLIDE2™ Quick Clamp Add-On (driver side)	29,34
2254P-3-01	EZGLIDE2™ Quick Clamp Add-On (passenger side)	29,34
2261-3-01	EZGLIDE2™ Drop-Down Rack (compact)	29,34
2265-3-01	EZGLIDE2™ Ladder Dual Drop-Down Kit (compact, long) EZGLIDE2™ Dual Drop-Down Kit (cross member)	29,34
2267-3-01 2271-3-01	EZGLIDE2 Dual Drop-Down Kit (cross member) EZGLIDE2™ Drop-Down Rack (low roof)	29, 34
2275-3-01	EZGLIDE2 Drop-bown Nack (row root) EZGLIDE2 Long Ladder Drop-Down Kit (dual, low roof)	29, 34
2277-3-01	EZGLIDE2™ Dual Drop-Down Kit (cross member, low roof)	29, 34
2291-3-01	EZGLIDE2™ Ext. Drop-Down Rack (mid/high roof)	29, 34
2295-3-01	EZGLIDE2™ Long Ladder Ext. Dual Drop-Down Kit	29, 34
2297-3-01	EZGLIDE2™ Ext. Dual Drop-Down Kit (cross member, mid/high roof)	29, 34
233-3-01	Quick Clamp Accessory Cross Member (gutter mount)	31, 34
233-3-03	Quick Clamp Accessory Cross Member	30, 34
234-3-01	Quick Clamp Rack (full-size, dual, gutter mount)	31, 34
234-3-03	Quick Clamp Rack (full-size, dual) Quick Clamp Rack (full-size, passenger side)	30, 34
237	Conduit Carrier (aluminum 11')	33
238	Conduit Carrier Extension	33
239	Conduit Carrier Kit	33
250	Sliding Ladder Rack	33
2501	Accessory Warning Light Holder	29
2502 2503	Accessory Mirror Holder	29 29
2503	Accessory Velcro Straps Accessory Mirror	29
2505	KUV Mounting Bracket	28, 34
301-3	PACK RAT® Drawer Unit	25
303-3	PACK RAT® Drawer Unit	25
304-3	PACK RAT® Drawer Unit	25
305-3 306-3	PACK RAT® Drawer Unit	25
306-3	PACK RAT® Drawer Unit PACK RAT® Drawer Unit	25 25
308-3	PACK RAT® Drawer Unit	25
308-5	PACK RAT® Drawer Unit	25
3100	BED RAT® Sliding Platform	27
310-3-01	PACK RAT® Drawer Unit (12" x 42" x 17")	25
312-3	PACK RAT® Drawer Unit	25
314-3 316-3	ITEMIZER® Drawer Unit (Single) ITEMIZER® Drawer Unit (2 drawer, lateral)	26 26
317-3	ITEMIZER® Drawer Unit (2 drawer, lateral)	26
318-3	ITEMIZER® Drawer Unit (4 drawer, lateral)	26
3200	BED RAT® Sliding Platform	27
326-3	ITEMIZER® Drawer Unit (2 drawer, stacked)	26
327-3	ITEMIZER® Drawer Unit (3 drawer, stacked)	26
328-3	ITEMIZER® Drawer Unit (4 drawer, stacked)	26
334·3 335·3	PACK RAT® Drawer Unit PACK RAT® Drawer Unit	25 25
336-3	PACK RAT® Drawer Unit PACK RAT® Drawer Unit	25
337-3	PACK RAT® Drawer Unit	25
338-3	PACK RAT® Drawer Unit	25
	PACK RAT® Drawer Unit	25
338-5	BED RAT® Sliding Platform	27
3400		
3400 70206-xx	Replacement Lock Kit	14
3400 70206·xx 70210·xx	Key Kit	14
3400 70206-xx		

^{2.} Use 2102-0-01 with 148" WB and 148" XWB Transit 2130-0-01 with 130" WB

MODEL	DESCRIPTION	PAGE	MODEL	DESCRIPTION	PAGE	MODEL	DESCRIPTION	PAGE
8081-3-01	Accessory Jumbo Shelf (24" x 51 1/4")	13	9345-3-03	Adjustable 3 Shelf Unit (52" x 44" x 16")	12		Shelf Mounting Kit (Transit Connect - driver side)	13
8082-3-01	Accessory Jumbo Shelf (24" x 691/4")	13	9346-3-03	Adjustable 3 Shelf Unit (60" x 44" x 16")	12		Shelf Mounting Kit (Transit Connect - passenger side)	
8118-3-01	Bin Dividers (24" deep shelves)	12	9352-3-03	Adjustable 3 Shelf Unit (28" x 44" x 13½")	12	9751-3-01	0 1	13
8393-3-01 8394-3-01	Jumbo Shelf Unit (24" x 42½" x 59½") Jumbo Shelf Unit (24" x 51½" x 59½")	12 12	9353-3-03 9354-3-03	Adjustable 3 Shelf Unit (36" x 44" x 13½") Adjustable 3 Shelf Unit (42" x 44" x 13½")	12 12		Shelf Mounting Kit (Transit Connect · driver side) Shelf Mounting Kit (Transit Connect · passenger side)	13
8395-3-01	Jumbo Shelf Unit (24" x 691/4" x 591/2")	12	9355-3-03	Adjustable 3 Shelf Unit (42 x 44" x 13½") Adjustable 3 Shelf Unit (52" x 44" x 13½")	12		Shelf Mounting Kit (<i>Promaster</i> , 118" WB)	13
8401-3-01	EZ-Cube Dividers	15	9356-3-03	Adjustable 3 Shelf Unit (60" x 44" x 13½")	12		Shelf Mounting Kit (Promaster, 136" WB)	13
8502-3-01	EZ-Cube Shelf Door (42")	15	9363-3-03	Adjustable 4 Shelf Unit (36" x 60" x 16")	12	975203-3-01	Shelf Mounting Kit (Promaster, 159" WB)	13
8503-3-01	EZ-Cube Shelf Door (51")	15	9364-3-03	Adjustable 4 Shelf Unit (42" x 60" x 16")	12	975204-3-01	Shelf Mounting Kit (Promaster, 159" XWB)	13
88021	Window Screen (E-Series, side door)	23	9365-3-03	Adjustable 4 Shelf Unit (52" x 60" x 16")	12		Shelf Mounting Kit (Promaster City - driver side)	13
88022	Window Screen (E-Series, rear door)	23	9366-3-03	Adjustable 4 Shelf Unit (60" x 60" x 16")	12		Shelf Mounting Kit (Promaster City - passenger side)	
88023	Window Screen (E-Series, sliding side door)	23	9373-3-03 9374-3-03	Adjustable 4 Shelf Unit (36" x 60" x 13½")	12 12	9752-3-01	Shelf Mounting Kit (Promaster City - 36" shelving) Shelf Mounting Kit (Promaster City - driver side)	13
88026 88027	Window Screen (GM, sliding side door) Window Screen (GM, side door)	23	9374-3-03	Adjustable 4 Shelf Unit (42" x 60" x 13½") Adjustable 4 Shelf Unit (52" x 60" x 13½")	12		Shelf Mounting Kit (Promaster City - arriver side) Shelf Mounting Kit (Promaster City - passenger side)	
88028	Window Screen (GM, rear door)	23	9376-3-03	Adjustable 4 Shelf Unit (60" x 60" x 13½") Adjustable 4 Shelf Unit (60" x 60" x 13½"")	12		Shelf Mounting Kit (Frontaster City - passenger side) Shelf Mounting Kit (Sprinter, 144" WB)	13
88040	Window Screen (Sprinter, side door)	23	9381-3-03	Secure Storage Module Shelf Unit (42" x 44" x 16")	15		Shelf Mounting Kit (Sprinter, 170" WB)	13
88041	Window Screen (Sprinter, rear door)	23	9391-3-03	Secure Storage Module Shelf Unit (42" x 60" x 16")	15	9753-3-01	Shelf Mounting Kit (Metris)	13
88050	Window Screen (ProMaster, rear door)	23	9400-3-01	EZ-Cube (42" x 42" x 14")	15	975401-3-01	Shelf Mounting Kit (Express, 135" WB)	13
88051	Window Screen (ProMaster, rear door)	23	9444-3-01	Wheel Well Cabinet (42" x 15" x 14")	15		Shelf Mounting Kit (Express, 155" WB)	13
88052	Window Screen (ProMaster, side door)	23	9452-3-01	EZ-Cube (51" x 42" x 14")	15		Shelf Mounting Kit (NV200/City Express · driver side)	
88054	Window Screen (Transit Connect, rear door)	23	9502-3-01	Shelf Door for 36" Shelf Unit	16		Shelf Mounting Kit (NV200/City Express - passenger side)	
88055 88056	Window Screen (Transit Connect LWB, side door) Window Screen (Transit Connect SWB, side door)	23	9503-3-01 9504-3-01	Shelf Door for 42" Shelf Unit	16 16	9754-3-01	Shelf Mounting Kit (City Express/NV200) Shelf Mounting Kit (NV200/City Express , driver side)	13
88056 88060	Window Screen (Transit Connect SWB, side door) Window Screen (Transit, low-roof, rear door)	23	9504-3-01	Shelf Door for 42" Shelf Unit Shelf Door for 52" Shelf Unit	16		Shelf Mounting Kit (NV200/City Express - driver side) Shelf Mounting Kit (NV200/City Express - passenger side)	
88061	Window Screen (Transit, low-roof, sliding side door)	23	9506-3-01	Shelf Door for 60" Shelf Unit	16		Shelf Mounting Kit (Nissan NV, low roof 146" WB)	13
88062	Window Screen (<i>Transit</i> , high-roof. rear door)	23	9602-3-01	Accessory Back Panel (for 28" Shelf Unit 14½" tall)	16		Shelf Mounting Kit (Nissan NV, high roof 146" WB)	13
88063	Window Screen (Transit, high-roof, rear door)	23	9602-3-02	Accessory Back Panel (for 28" Shelf Unit 7¾" tall)	16	9760-3-01	Shelf Support for (60" wide shelves 62" high)	13
88064	Window Screen (Transit, low-loof, split side door)	23	9603-3-01	Accessory Back Panel (for 36" Shelf Unit 141/2" tall)	16	9820	Bin Dividers (10")	13
8841	Shelf Mat (131/2" deep shelves)	15, 16	9603-3-02	Accessory Back Panel (for 36" Shelf Unit 7¾" tall)	16	9822-3-01	Divider Insert Set (for 2" deep drawers)	18
8866	Fire Extinguisher	8, 16	9604-3-01	Accessory Back Panel (for 42" Shelf Unit 14½" tall)	16	9824-3-01	Divider Insert Set (for 4" deep drawers)	18
8867-3-01	Work Top (42")	20	9604-3-02	Accessory Back Panel (for 42" Shelf Unit 7¾" tall)	16	9825	Bin Dividers, 13½"	13
8875	Hard Hat Bracket Practice Holder	8, 16 8, 16	9605-3-01	Accessory Back Panel (for 52" Shelf Unit 14½" tall)	16 16	9826 9832	Bin Dividers, 16"	13 16
8877-3 89011	Universal Floor Mat	23	9605-3-02 9606-3-01	Accessory Back Panel (for 52" Shelf Unit 7¾" tall) Accessory Back Panel (for 60" Shelf Unit 14½" tall)	16	9836	Shelf Mat for 13" deep shelves Shelf Mat for 16" deep shelves	16
89015	Floor Mat (GM)	23	9606-3-02	Accessory Back Panel (for 60" Shelf Unit 7¾" tall)	16	9854-7-01	REDZONE Small 9 Bin Set 16"	16
89017	Floor Mat (E-Series)	23	96101-3-01	Bulkhead (Chevrolet, GMC, E-Series - window)	10	9855-7-01	REDZONE Medium 6 Bin Set 16"	16
89020	Floor Mat (ProMaster 118" WB)	23	96102-3-01	Bulkhead (Chevrolet, GMC, E-Series - screen)	10	9856-7-01	REDZONE Large 3 Bin Set 16"	16
89021	Floor Mat (ProMaster 136" WB)	23	96111-3-01	Bulkhead (2010-2013 Transit Connect - mesh)	9	9858-7-01	REDZONE Small 6 Bin Set 13"	16
89022	Floor Mat (ProMaster 159" WB)	23	96111-3-02	Bulkhead (2014 Transit Connect - mesh)	9	9859-7-01	REDZONE Medium 6 Bin Set 13"	16
89023	Floor Mat (ProMaster 159" XWB)	23	96112-3-01	Bulkhead (ProMaster City - mesh)	11	70202	Quick Adjust Handle Kit	1
89024	Floor Mat (Transit 130" WB)	23	96113-3-01	Bulkhead (Metris - mesh)	10	9860-3-01	Catalog File Unit (6" x 36" x 12")	21
89025 89026	Floor Mat (Transit 148" WB) Floor Mat (Transit 148" XWB)	23	96114·3·01 96121·3·01	Bulkhead (City Express/ NV200 - mesh) Bulkhead (Sprinter - window)	10, 11	9861·3·01 9862·3·01	Cable Reel Holder (floor mount) Refrigerant Tank Rack (3x 30#)	21
89020	Floor Mat (Promaster City)	23	96122-3-01	Bulkhead (Sprinter - screen)	10	9863-3-01	Refrigerant Tank Rack (2x 30#)	21
8908-3	Parts Cabinet (8 drawer)	19	96141-3-01	Bulkhead (RAM ProMaster - window)	11	9864-3-01	Refrigerant Tank Rack (4x 30#)	21
8931-3	Parts Box Cabinet	19	96142-3-01	Bulkhead (RAM ProMaster, screen)	11	9871-3-01	Door Organizer (3 closed trays)	21
9010-3-01	Cab Command Center (Transit, ProMaster)	22	96201-3-01	Bulkhead (Nissan NV - window)	11	9872-3-01	Door Organizer (can and tool holder, 2 trays)	21
9012-3-01	Cab Command Center (Sprinter, Chevy, GMC, E-series)	22	96301-3-01	Bulkhead (Transit, low roof - window)	9	9873-3-01	Door Organizer (3 open trays)	21
9020-3-01	Locking Storage Cabinet (with shelf)	20	96301-3-01D	Deep Bulkhead (Transit, low roof - window)	9	9874-7-01	REDZONE Can Organizer	17
9021-3-01	Locking Storage Cabinet	20		Bulkhead (Transit, low roof, screen)	9	9879-7-01	REDZONE Tool Organizer	8, 17
9036-3	Strong Box	20		Deep Bulkhead (Transit, low roof, screen)	9	9880-3-01	Literature Holder (6 compartment)	16, 21
9040-3-01 9045-3-02	Lockable Secure Storage Module (42" x 17" x 16")	14	96311-3-01	Bulkhead (Transit, mid roof · window) Deep Bulkhead (Transit, mid roof · window)	9	9881-7-01	REDZONE Caulk Tube Tray REDZONE Wire Spool Holder End Mount	17
9122-3-01	5 Drawer Secure Storage Module (42" x 17" x 16") Accessory Shelf (28" x 10")	13		Bulkhead (Transit, mid roof, screen)	9	9882·7·01 9883·7·01	REDZONE Wire Spool Holder End Wouldt	17 17
9123-3-01	Accessory Shelf (36" x 10")	13		Deep Bulkhead (<i>Transit</i> , <i>mid root</i> , <i>screen</i>)	9	9884-7-01	REDZONE Large Farts Bin	17
9124-3-01	Accessory Shelf (42" x 10")	13	96321-3-01	Bulkhead (Transit, high roof - window)	9	9885-7-01	REDZONE 5 Gallon Bucket Holder	17
9125-3-01	Accessory Shelf (52" x 10")	13		Deep Bulkhead (Transit, high roof - window)	9	9886-7-01	REDZONE 30# Refrigerant Tank Holder	17
9126-3-01	Accessory Shelf (60" x 10")	13	96322-3-01	Bulkhead (Transit, high roof - screen)	9	9887-7-01	REDZONE Ladder Holder	17
9142-3-01	Accessory Shelf (28" x 131/2")	13		Deep Bulkhead (Transit, high roof, screen)	9	9891-7-01	REDZONE Large Hook (5" dia)	17
9143-3-01	Accessory Shelf (36" x 13½")	13	96511-3-01	Bulkhead (2010-2013 Transit Connect - window)	9	9892-7-01	REDZONE 2 Hook Holder (5" dia)	17
9144-3-01	Accessory Shelf (42" x 13½")	13	96511-3-02	Bulkhead (2014 Transit Connect - window)	9	9893-7-01	REDZONE 3 Hook Cord or Tool Holder	17
9145-3-01 9146-3-01	Accessory Shelf (52" x 13½") Accessory Shelf (60" x 13½")	13	96512·3·01 96513·3·01	Bulkhead (ProMaster City · window) Bulkhead (Metris · window)	11	9906·3·02 9909·3·02	Parts Cabinet (6 bin) Parts Cabinet (9 bin)	19
9146-3-01	Accessory Shelf (80" x 13%2) Accessory Shelf (36" x 16")	13	96514-3-01	Bulkhead (Chevy City Express/NV200 - window)	10	9909-3-02	Cabinet (2 drawer)	19 18
9164-3-01	Accessory Shelf (30 × 10) Accessory Shelf (42" x 16")	13	96901-3-01	Swing Door Conversion Kit	8 - 11	9914-3-02	Cabinet (2 drawer)	18
9165-3-01	Accessory Shelf (52" x 16")	13	96903-3-01	Solid Panel Bulkhead Adapter Kit	8 - 11	9918-3-02	Parts Cabinet (18 bin)	19
9166-3-01	Accessory Shelf (60" x 16")	13	9702-3-01	Retainer Lip (for 28" shelf unit)	16	9924-3-02	Tall Cabinet (4 drawer)	18
9243-3-01	Square End Panel Set (34" H x 13½" D)	13	9703-3-02	Retainer Lip (for 36" shelf unit)	16	9928-3-02	Tall Cabinet (8 drawer)	18
9244-3-01	Tapered End Panel Set (44" H x 13½" D)	13	9704-3-02	Retainer Lip (for 42" shelf unit)	16	9950-7-02	Parts Box Cabinet	19
9246-3-01	Tapered End Panel Set (60" H x 13½" D)	13	9705-3-02	Retainer Lip (for 52" shelf unit)	16	9951-9-01	Parts Box (adjustable compartments)	19
9274-3-01	Tapered End Panel Set (44" H x 16" D)	13	9706-3-02	Retainer Lip (for 60" shelf unit)	16	9953-7-01	REDZONE Grab and Go Tool Cart	19
9276-3-01	Tapered End Panel Set (62" H x 16" D)	13	9730-3-01	Shelf Support - 36" high (for 60" wide shelves)	13	9984-3-01	4 Drawer Cabinet (18" x 14" x 24")	18
9333-3-03 9334-3-03	Adjustable 2 Shelf Unit (36" x 34" x 13½") Adjustable 2 Shelf Unit (42" x 34" x 13½")	12 12	9740-3-01	Shelf Support · 46" high (for 60" wide shelves) Shelf Mounting Kit (Transit, 130" WB LR)	13 13	9988·3·01 9993·3·01	8 Drawer Cabinet (18" x 14" x 24") Shelf Accessory Mounting Kit (13" seep shelf)	18
9334-3-03	Adjustable 2 Shelf Unit (42" x 34" x 13½") Adjustable 2 Shelf Unit (52" x 34" x 13½")	12		Shelf Mounting Kit (Transit, 130" WB LR) Shelf Mounting Kit (Transit, 148" WB LR)	13	9993-3-01	Shelf Cabinet Mounting Kit (13" seep sneir)	18 18
9336-3-03	Adjustable 2 Shelf Unit (32 x 34 x 1372) Adjustable 2 Shelf Unit (60" x 34" x 131/2")	12		Shelf Mounting Kit (<i>Transit</i> , 140 WB LR)	13	9996-3-01	Shelf Accessory Mounting Kit (16" deep shelf)	18
				Shelf Mounting Kit (Transit, 148" WB)	13			
9343-3-03	Adjustable 3 Shelf Unit (36" x 44" x 16")	12	3/3104.3.01					