





# **TABLE OF CONTENTS**

TRUCK & SUV
Winches
ZEON Platinum8–10
ZEON
VR EVO
16.5ti
M15
M12
9.5xp
9.5cti
9.0Rc34
XD936
XD9i36
M800037
M8274-5039
Bumpers/Mounting Systems/Body Armor
Ascent
HD Bumper48
Elite Bumper50–51
Crawler Bumper 52–53
IL & IT Rubicon Bumper Accessories 55
Elite Tube Doors for JL & JT Wrangler 56
Rock Crawler Bumper58-59
Winch Mounting Plates60
Body Armor61
Hidden Kits62-63
Rock Crawler Bumpers for Toyota64
Ford Super Duty Hidden Kit
Gen III Trans4mer67-69
Gen II Trans4mer70-71
Trans4mer73
Multi-Mount74
4X Fender Flares76-77
Winch Accessories
Epic Sidewinder80-81
Epic Hyperlink82-83
Hawse Fairleads84
Shackles86
Roller Fairleads
Tow Hooks
Winch Hooks
Hook Strap87

Roller Fairleads.

Recovery Straps...

Wireless Control .. Corded Remote.. ZEON Accessories... Control Pack Upgrade Kit..

Snatch Blocks.

Steel Rope ..

Winch Covers..

Epic Trail Gear.

Gloves ..

Tree Truck Protectors ..

Recovery/Winch Accessory Kits ...... 90-91

Spydura Nightline Synthetic Rope ......94
Spydura Synthetic Rope ......95

Spydura Pro Synthetic Rope.. Winch Damper.....

Stealth Series Winch Covers.

Dodge/Ram	
Ford	
International Harvester	
Isuzu	
Jeep	158–160
Kia	
Mazda	160
Nissan	
Suzuki	
Toyota	
Toyota	101 102
POWERSPORTS	
Winches	
AXON	
VRX	
Bumpers/Mounting Systems/Bo	dy Armor
Winch Mounting Kits	
ATV/Side X Side Bumpers	
Multi-Mount	124
Winch Accessories	
Fairleads	
Synthetic Rope	125
Epic Accessories	126
Winch Accessory Kits	
Rigging Straps	
Snatch Blocks	
Shackles	
Winch Remote	
Electrical Connections	
Winch Hook Bump Stop	
Winch Covers	12/
Plow Systems	
ProVantage ATV Plow System	137-133
Standard Plow System	
ProVantage SXS Plow System	125
Plow Accessories	
Plow Accessories	132-135
Application Charts	
Arctic Cat	164, 166
Can-Am/BRP	
Honda164	
Kawasaki	
Kubota	
Polaris	
Suzuki	
Yamaha	165, 16/

. 87

.88

.88

. 93

. 95 .96

. 97

. 97

.98

.99

.100-103

#### **4WD Hubs**

Terrilarii Habb Tor	
ord Super Duty	106-107
Premium Manual Hubs	
Standard Manual Hubs	106-107
Application Charts	
Thevrolet/GMC	
Oodge/Ram	153-155
ord	155-157
nternational Harvester	158
suzu	158
eep	158-160
(ia	160
Лazda	160
Nissan	16
Suzuki	16
Toyota	161-162

POWERSPORTS	
Winches AXONVRX	
Bumpers/Mounting Systems/I Winch Mounting Kits ATV/Side X Side Bumpers Multi-Mount	122 123
Winch Accessories Fairleads Synthetic Rope Epic Accessories Winch Accessory Kits Rigging Straps Snatch Blocks Shackles Winch Remote Electrical Connections Winch Hook Bump Stop Winch Covers	
Plow Systems ProVantage ATV Plow System	

rctic Cat	164, 166
an-Am/BRP	164, 166
londa	164, 166-16
awasaki	137, 142
ubota	165, 16
olaris	
uzuki	165, 16
'amaha	165, 16

# UTILITY/COMMERCIAL

PullzAll/Winches	
Corded & Cordless PullzAll	
Drill Winch	
5000 DC	
4000 DC	14
2000 DC	14
3000 ACI	
1500 AC	14
1000 AC	14
Accessories	
Accessories PullzAll Rigging Kit	14
PullzAll Rigging Kit PullzAll Battery	14
PullzAll Rigging Kit PullzAll Battery	14
PullzAll Rigging Kit	14 14
PullzAll Rigging Kit	14 14 14
PullzAll Rigging Kit PullzAll Battery PullzAll Charger	14 14 14 14
PullzAll Rigging Kit	14 14 14 14

# INDUCTOIAL

Winch Covers.

INDO2 I KIAL	
Hydraulic Winches	
Series XL	147
Series 18	
Series 15	147
Series 12	
Series 9	147
Series 6	147
DC Electric Winches	
Series 18 DC	147
Series 15 DC	
Series 12 DC	147
Series 9DC	147

# Severe Duty 18. Severe Duty 12 Deep Fording ...

**Severe Duty Winches** 

Planetary Gear Hoists	
DC4000	14
DC3000	14
DC2500	14
DC2000 LF	14
DC2000 MF	14
DC1600	
DC1200	14
DC1000	14
DC800	14
HY3000	14
111/2000	4 4

# YOUR JOB: GETTING THERE. **OUR JOB: GETTING YOU BACK.**

We build our products with a focus on self-reliance. We also understand your different requirements when it comes to selecting the right product for your vehicle. That's why we offer a wide variety of winches to fit nearly every need and budget. Whether it's an agile trail rig, a work truck, or something in between, our winches will help you go prepared for whatever lies ahead.



#### **STANDARD DUTY SERIES**

- Authentic, reliable design evolved through decades of winching know-how
- A modern take on classic WARN engineering, testing, and quality; perfect for a variety of vehicles
- Class-leading features, such as IP68 waterproof construction and an Albright contactor at a price that won't break the bank
- Same great limited lifetime warranty as all of our other winches



#### **PREMIUM SERIES**

- Often copied, but never duplicated— ZEON sets the bar for the winching market
- Excellent durability, style, and performance for the off-road enthusiast
- Full IP68 waterproofing for every condition
- Advanced design, rugged durability, all built with premium components
- Built to last with all the performance serious off-roaders need

	STANDARD DUTY SERIES	PREMIUM SERIES	ULTIMATE PERFORMANCE SERIES	HEAVYWEIGHT SERIES	WARN DELIVERS
FEATURE	S	•		•	
Available Capacities (lbs.)	8,000, 10,000, and 12,000	8,000, 10,000, and 12,000	10,000 and 12,000	12,000, 15,000, and 16,500	For anything between a 2-door Jeep up to 1/2-ton pickups, stick with Standard, Premium, or Ultimate Performance Series. For 3/4-ton and 1-ton full-size trucks, count on the Heavyweight Series to perform under severe stresses and high shock loads
Suitable Vehicles	SUVs and trucks with GVWR* of up-to 8,000 lbs. Recommended winch capacity = 1.5 x GVWR	SUVs and trucks with GVWR* of up-to 8,000 lbs. Recommended winch capacity = 1.5 x GVWR	SUVs and trucks with GVWR* of up-to 8,000 lbs. Recommended winch capacity = 1.5 x GVWR	Large SUVs & trucks with GVWR* of up-to 11,000 lbs. Recommended winch capacity = 1.5 x GVWR	Keep your gear and other on-vehicle accessories in mind when calculating actual GVWR. Bumpers, tire carriers, roof racks, and larger wheels and tires can quickly add weight
Anchoring System	Drum flange screw and thimble	Patented through-drum technology	Patented through-drum technology	Drum flange screw and thimble	The patented through-drum anchor system is up-to 50 times stronger than the traditional flange screw and thimble. Be mindful to leave at least 5 full wraps on the drum before winching
Motor and Gear Train Armor	Full metal armor	Full metal armor	Full metal armor	None	Metal casing protects vital components from impact and damage on hardcore obstacles
Control Pack Material	Impact-resistant composite	Full metal armor	Full metal armor	Plastic on M12 and M15, Metal on 16.5Ti	Metal casing protects vital components from impact and damage on hardcore obstacles
Wiring	Traditional motor terminals	Automotive OE— grade bus bar	Automotive OE— grade bus bar	Traditional motor terminals	Automotive OE-grade bus bar hides unsightly wires and provides superior connection
Remote Control	2-in-1 wired/wireless remote	IP68 Waterproof ergonomic remote with large rocker switch	IP68 Waterproof Advanced wireless control	IP68 Waterproof ergonomic remote with large rocker switch	Wireless clutch activation can save substantial amount of time during critical recovery operations. They are used and proven in grueling off-road races world-wide
Performance Sensors	None	None	Actively monitors winch temperature and vehicle battery condition	None	Advanced Platinum technology provides live information, delivering confidence and control to the end user
Clutching Mechanism	Manual lever operation	Manual lever operation	Automatic operation via wireless remote	Manual lever operation	No need to go back to the vehicle to engage the geartrain. Can cut recovery time in half
Clutch Lever	Stainless steel easy-grip handle	Stainless steel easy-grip handle	None (Remote-operated clutch)	Polished silver bent bar handle	All handles are stylized to compliment the product and are easy to handle, even with gloves on
Auxiliary Plug-In	None	None	2 auxiliary accessories, control via wireless remote	None	Platinum technology allows easy-install and wireless control of 2 accessories, e.g. lighting
Synthetic Rope	Standard Duty synthetic rope	Spydura and Spydura Pro synthetic rope	Spydura and Spydura Pro synthetic rope	Spydura and Spydura Pro synthetic rope	Proprietary Spydura synthetic rope delivers 15% greater strength and 50% greater durability. Spydura Pro offers best strength and durability for any winch in its class, up to 3 times stronger than competitors' products
Hawse Fairlead	Black-painted cast aluminum	Cast aluminum	Cast aluminum	Cast aluminum	Cast Aluminum fairlead features superior surface finish smoothness and corrosion resistance
Brake System	Load-holding spring	6-segment mechanical cone brake	3-segment mechanical cone brake with a steel sleeve	3-segment mechanical cone brake	Platinum's unique design allows for increased line speed over the ZEON
Winch Structural Bracing	Tie plate	Tie plate	Tie plate	Tie rods	Tie plates offer stronger structure but are not compatible with winch cable tensioners found in the industrial market
Final Point of Assembly	China	Warn facility in Oregon, USA	Warn facility in Oregon, USA	Warn facility in Oregon, USA	All Premium, Ultimate Performance, Heavyweight, and Classic Series wiches are 100% designed and engineered in the US.



# **ULTIMATE PERFORMANCE SERIES**

- Unmatched technology and control: ZEON Platinum redefines the future of winching
- No-compromise construction, world-class performance for the users who want the ultimate winch
- Full IP68 waterproofing for every condition
- Remote clutch, Advanced Wireless Control, and the ability to plug 12V accessories directly into the winch
- The combination of features and performance means easier, quicker recoveries



#### **HEAVYWEIGHT SERIES**

- Heavy-duty winches built to pull the biggest trucks out of the muck, or move the heaviest loads with ease
  - Perfect for the full-size truck user who is on the job, on the trail, or at their favorite hunting spot
  - Large-frame architecture built to withstand heavy stress over time
  - Available with lightweight, easy-to-handle Spydura synthetic rope

# **CLASSIC/SPECIALTY SERIES**

- Time-tested crowd favorites and winches made to fill a unique niche
- Modern classics designed for a host of vehicles, from pickups to rock crawlers
- Much-loved winches including the tried-and-true M8 and iconic M8274-50
- Unique winches, such as the 9.0Rc for rock sports and the tried-and-true M8.

	STANDARD DUTY	PREMIUM SERIES	ULTIMATE PERFORMANCE	HEAVYWEIGHT SERIES	WARN DELIVERS
	SERIES	T REPROPE SERVES	SERIES	HEAVIVEIGHT SERIES	WARRED ELITERS
SPECIFIC	2.5" diameter	3.15" diameter aluminum or zinc-alloy drum	3.15" diameter zinc-alloy drum	3.5" diameter welded steel drum	The larger the drum diameter, the less stress the rope will see. Both the aluminum and zincalloy drums dissipate heat quicker than welded steel drums, providing greater protection for your synthetic rope
Weight	55-74 lbs.	75–98 lbs.	83-98 lbs.	89-138 lbs.	Synthetic rope can save up to 25 lbs.
Dimensions (L x D x H)	Integrated Configuration: 21" L x 6.3" D x 10.1"	Integrated Configuration: 24.3" x 7.2" x 10.6"	Integrated Configuration: 24.3" x 7.2" x 10.6"	With Control Pack: M-12 and M-15: 25.2" x 8.5" x 11" 16.5Ti: 24.2" x 8.5" x 9.7"	Winches can be mounted with the control pack attached or relocated based on application and desired styling. Some products will require a relocation kit. Please consult the product guide
Low Profile Height	7.5" (without control pack)	7.9" (without control pack)	7.9" (without control pack)	8.6" (without control pack)	
Mounting Pattern	10.5" x 4.5"	10"x 4.5"	10" x 4.5"	10" x 4.5"	A majority of WARN SUV/Truck winches share the same mounting pattern
PERFORM	IANCE				
No Load Line Speed	27.1 ft/min (EVO 10, 10-S)	28.1 ft/min (ZEON 12, 12-S) 33 ft/min (ZEON 10, 10-S) 35 ft/min (ZEON 8, 8-S)	33 ft/min (12, 12-S Platinum) 44 ft/min (10, 10-S Platinum)	23.6 ft/min (16.5ti, ti-S) 22.2 ft/min (M15, M15-S) 30 ft/min (M12, M12-S)	ZEON Platinum has a 70% faster no-load line speed than VR, 33% vs. ZEON for rapid recovery
Full Load Line Speed	4.0 ft/min (EVO 12, 12-S) 5.2 ft/min (EVO 10, 10-S) 6.0 ft/min (EVO 8, 8-S)	3.1 ft/min (ZEON 12, 12-S) 4.8 ft/min (ZEON 10, 10-S) 6.2 ft/min (ZEON 8, 8-S)	4.5 ft/min (12, 12-S Platinum) 5.5 ft/min (10, 10-S Platinum)	3.2 ft/min (16.5ti, ti-S) 2.5 ft/min (M15, 15-S) 3.9 ft/min (M12, 12-S)	More than twice full-load line speed than VR EVO and 17% faster than ZEON for rapid recovery
No Load Motor Current	55 amps (EVO 12, 12-S) 58 amps (EVO 10, 10-S) 57 amps (EVO 8, 8-S)	50 amps (ZEON 12, 12-5) 62 amps (ZEON 10, 10-5) 63 amps (ZEON 8, 8-5)	57 amps (12, 12-S Platinum) 55 amps (10, 10-S Platinum)	68 amps (16.5ti-, ti-S) 67 amps (M15, 15-S) 67 amps (M12, 12-S)	Lower amp draw delivers greater efficiency and longer motor life
Rated Load Motor Current	396 amps (EVO 12, 12-5) 358 amps (EVO 10, 10-5) 298 amps (EVO 8, 8-5)	438 amps (ZEON 12, 12-5) 409 amps (ZEON 10, 10-5) 413 amps (ZEON 8, 8-5)	446 amps (12, 12-S Platinum) 465 amps (10, 10-S Platinum)	460 amps (M15, 15-S) 440 amps (M12, 12-S)	Lower amps means more sustained pulling power without draining your battery
Corrosion Resistance	240 hr salt spray test	408 hr salt spray test	408 hr salt spray test	408 hr salt spray test	Tougher coating = twice the corrosion-resistance
Ingress Protection	Entire winch unit is rated IP68 waterproof, for submersible operation	Entire winch unit is rated IP68 waterproof, for submersible operation, including remote	Entire winch unit is rated IP68 waterproof, for submersible operation, including remote	Winch is dust tight, weather-resistant, with IP68 waterproof electrical contactor	ZEON and Platinum feature fewer points of water/debris entry, superior sealing, and total protection from the elements
Motor	Standard-duty	High-performance, high- effiency motor, exclusive to ZEON	Highest-performance motor exclusive to the Platinum	High-performance motor exclusive to the Heavyweights	Motor is one area that sets us apart. Make sure to run your winch every few months to ensure that parts are being lubricated and the electrical contacts are sound.
Geartrain Durability	***	***	****	****	The Platinum and Heavyweight features our most robust, highest durability gear train
WARRAN	ГҮ				1
Mechanical	Limited Lifetime	Limited Lifetime	Limited Lifetime	Limited Lifetime	Best warranty in the industry, backed by a fully
Electrical	7 Years	7 Years	7 Years	7 Years	staffed, US-based customer service

\* Gross Vehicle Weight Rating 4 TRUCK & SUV WINCHES TRUCK & SUV WINCHES 5





# **WARN ZEON PLATINUM**

# **Pulling Winching Into the 21st Century**

With state-of-the-art features, cutting-edge technology, and world-class engineering, the ZEON Platinum is the future of winching. The one-of-a-kind Advanced Wireless Remote controls the clutch, power in/power out, plus it displays motor temperature and vehicle battery info. It also can control two 12-volt accessories, which can be plugged directly into the winch.

- High-speed motor and unique gear train provides Convertible control pack for upright or 33% faster line speed than the ZEON, and increased durability
- Plug two 12V accessories directly into the winch and control with remote—no drilling through the firewall
- Full IP68 waterproofing keeps water and the elements out
- Large diameter drum reduces rope wear, dissipates brake heat, and features a unique rope anchor system for strength
- low-profile mounting options
- Best-in-class cone brake; holds the winch's full-rated load
- Available in 10,000 lb. and 12,000 lb. capacities with lightweight, easy-to-handle Spydura synthetic rope or durable steel rope
- Industry-leading warranty: Limited lifetime (mechanical components); seven year (electrical components)

The WARN ZEON Platinum winches offer the advanced technology and ultimate performance for those who eat, sleep, and dream of adventure.

92820 ZEON 12 Platinum includes 80' of 3/8" steel rope and roller fairlead

95960 ZEON 12-S Platinum includes 80' of 3/8" Spydura Pro synthetic rope and polished aluminum hawse fairlead

92810 ZEON 10 Platinum includes 80' of 3/8" steel rope and

92815 ZEON 10-S Platinum includes 100' of 3/8" Spydura synthetic rope and polished aluminum hawse fairlead





# **Advanced Wireless Remote**

The Advanced Wireless Remote is no ordinary controller. It puts total control in the palm of your hand. It controls the winch, the clutch, and up to two 12V accessories, such as auxillary lights. This sophisticated advanced remote

controls operation of the remote clutch, winch drum, and much more.

- · Now the clutch is in your hand, not on the winch
- · Thermometrics-instant feedback on winch motor temperature
- · Battery conditionmonitor vehicle battery charge level
- · Auxiliary controlscontrol the winch and up to two accessories. Tie in your lights or other auxiliary 12V gear
- Includes USB charging cable and car charger adapter

## THE TOUGHEST, MOST TECHNOLOGICALLY ADVANCED WINCH ON THE TRAIL TODAY.

TRUCK & SUV WINCHES





#### **ZEON 12 AND 12-S PLATINUM**

#### SPECIFICATIONS

Part numbers: 92820 (ZEON 12 Platinum), 95960 (ZEON 12-S Platinum)

Rated line pull: 12,000 lbs. (5443 kg) single-line

Motor: 12V DC, series wound

Electrical controls: Contactor

Remote Control: Advanced Wireless

Geartrain: 3-stage planetary

Gear ratio: 216:1

Clutch (freespooling): Rotating ring gear

Brake: Automatic mechanical cone

**Drum diameter/Length:** 3.15"/9.0" (80mm/229mm)

**Rope:** ZEON 12 Platinum: 3/8" x 80' (9.52mm x 24.38m) steel, ZEON 12-S Platinum: 3/8" x 80' (9.52mm x 24.38m) Spydura Pro™ synthetic

Fairlead: ZEON 12 Platinum: Roller, ZEON 12-S Platinum: Aluminum hawse

Recommended Battery: 650 CCA minimum for winching

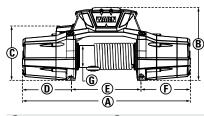
Battery leads: 2 gauge, 72" (1.83m) Finish: Satin-black powder coat

Weight: ZEON 12 Platinum: 106 lbs. (48 kg),

ZEON 12-S Platinum: 80 lbs. (36 kg)

Warranty: Limited lifetime

#### DIMENSIONS



- **A** 24.25" (615.9mm) **(**E) 10.0" (254.0mm) **(B)** 10.5" (266.8mm) **(F)** 7.14" (181.3mm)
- **©** 7.84" (199.0mm) **G** 3.15" (80.0mm)
- (**D**) 7.11" (180.6mm)

Mounting bolt pattern: 10.0" x 4.5" (254.0mm x 114.3mm)

#### 12V DC PERFORMANCE SPECS (first layer)

Line Pull	Line Speed	Motor	Pull by layer:
Lbs. (kg)	Ft./min.	Current	layer/Lbs. (kg)
	(M/min.)		
0	32.9 (10.0)	57 amps	1/12000 (5440
2000 (910)	15.1 (4.6)	132 amps	2/9895 (4488)
4000 (1810)	9.9 (3.0)	200 amps	3/8418 (3818)
6000 (2720)	8.9 (2.7)	261 amps	4/7325 (3323)
8000 (3630)	7.8 (2.4)	321 amps	5/6483 (2941)
10000 (4536)	5.4 (1.6)	381 amps	
12000 (5440)	4.5 (1.4)	446 amps	

#### **OPTIONAL ACCESSORIES FOR** THE ZEON PLATINUM WINCH



# ZEON 10 AND 10-S PLATINUM

SPECIFICATIONS

Part numbers: 92810 (ZEON Platinum 10), 92815 (ZEON Platinum 10-S)

Rated line pull: 10,000 lbs. (4536 kg) single-line

Motor: 12V DC, series wound Electrical controls: Contactor

Remote Control: Advanced Wireless

Geartrain: 3-stage planetary

Gear ratio: 162:1

Clutch (freespooling): Rotating ring gear

Brake: Automatic mechanical cone

**Drum diameter/Length:** 3.15"/9.0" (80mm/229mm)

**Rope:** ZEON Platinum 10: 3/8" x 80' (9.52mm x 24.38m) steel, ZEON Platinum 10-S: 3/8" x 100' (9.52mm x 30m) Spydura synthetic

Fairlead: ZEON 10 Platinum: Roller, ZEON 10-S Platinum: Aluminum hawse

Recommended Battery: 650 CCA minimum for winching

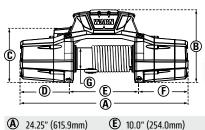
Battery leads: 2 gauge, 72" (1.83m) Finish: Satin-black powder coat

Weight: ZEON 10 Platinum: 106 lbs. (48 kg),

ZEON 10-S Platinum: 83 lbs. (38 kg)

Warranty: Limited lifetime

#### DIMENSIONS



- **A** 24.25" (615.9mm) **B** 10.5" (266.8mm)
- **©** 7.84" (199.0mm)
- **(D)** 7.11" (180.6mm)

Mounting bolt pattern: 10.0" x 4.5" (254.0mm x 114.3mm)

**(F)** 7.14" (181.3mm)

**G** 3.15" (80.0mm)

#### 12V DC PERFORMANCE SPECS (first layer)

Line Pull	Line Speed	Motor	Pull by layer:
Lbs. (kg)	Ft./min.	Current	layer/Lbs. (kg)
	(M/min.)		
0	44 (13.4)	55 amps	1/10000 (4536)
2000 (910)	17.8 (5.42)	149 amps	2/8246 (3740)
4000 (1810)	12 (3.65)	233 amps	3/7015 (3182)
6000 (2720)	10.7 (3.3)	311 amps	4/6104 (2769)
8000 (3630)	7.5 (2.3)	387 amps	5/5402 (2450)
10000 (4536)	5.6 (1.7)	465 amps	

#### **Advanced Wireless Control Window Mount**

Mount the ZEON Platinum wireless remote to your windshield or other smooth, flat, non-porous surface.

PN 94437



#### **Control Pack Relocation Kit**

Hardware and wiring required to mount the ZEON Platinum control box remotely from winch.

PN 89970 (Short kit 31") PN 92193 (Long Kit 78")

# Additional wiring (optional)

- Light harness kit (short) PN 93373
- Light harness kit (Long) PN 93375







# **WARN ZEON**

# Advanced, Capable, and Strong

The WARN ZEON continues to redefine winching. ZEON is the premium winch line for trucks, Jeeps, and SUVs, and provides unmatched durability, performance, and style. These winches have become top sellers for a good reason: They've been the top choice of editors and off-roaders worldwide, and look as good as they perform.

- Automotive-grade busbars replace unsightly wires for greater electrical efficiency, superior connection, and a cleaner look
- Full metal armor protects vital components from impact and damage
- Twice the corrosion resistance of entry-level winches; rated to 408 hours in rigorous salt-spray tests
- 33 ft/min no-load line speed—22% faster than our Standard Duty winches

- Large diameter drum for longer rope life; unique and durable rope attachment point
- Convertible control pack for upright or low-profile mounting options
- Available in 8,000, 10,000, and 12,000 lb. capacities with lightweight, easy-to-handle Spydura synthetic rope or durable steel rope
- Industry-leading warranty: Limited lifetime (mechanical components); seven year (electrical components)

#### **89120** ZEON 12

80' of 3/8" steel rope and roller fairlead

# **90666 (24V) ZEON 12**

Roller fairlead; rope not included

#### 88990 ZEON 10

80' of 3/8" steel rope and roller fairlead

# 90665 (24V) ZEON 10

Roller fairlead; rope not included

#### 89611 ZEON 10-S

100' of 3/8" Spydura synthetic rope and polished aluminum hawse fairlead

#### 104179 ZEON 10-S Multi-Mount

100' of 3/8" Spydura synthetic rope, Multi-Mount carrier, polished aluminum hawse fairlead, and Quick Connect wiring

#### 88980 ZEON 8

100' of 5/16" steel rope and roller fairlead

#### 89305 ZEON 8-S

100' of 3/8" Spydura synthetic rope and polished aluminum hawse fairlead





# **ZEON Multi-Mount Winch Mounting System**

For those looking for added versatility with their winch, the WARN Multi-Mount system allows you to have a winch on the front or rear of the vehicle for maximum flexibility. Simply add the receiver to the front of the vehicle, and the Quick Connect wiring to the rear, and you're ready to go.



# **Control Pack Relocation Kit**

Hardware and wiring required to mount control box



PN 89970 (Short kit 31") PN 89960 (Long Kit 78")

#### ALL THE PERFORMANCE FEATURES OFF-ROADERS NEED THE MOST



TRUCK & SUV WINCHES 15



#### **ZEON 12 AND 12-S**

#### SPECIFICATIONS

Part numbers: 89120 (ZEON 12), 90666 (ZEON 12, 24V), 95950 (ZEON 12-S)

Rated line pull: 12,000 lbs. (5443 kg) single-line

Motor: 12V DC, series wound

Electrical controls: Contactor

Remote Control: Remote switch, 12' (3.7m) Lead

Geartrain: 3-stage planetary

Gear ratio: 216:1

Clutch (freespooling): Rotating ring gear

Brake: Automatic mechanical cone

**Drum diameter/Length:** 3.15"/9.0" (80mm/229mm) **Rope:** ZEON 12: 3/8" x 80' (9.52mm x 24.38m) steel, ZEON 12 (24V): No rope included, ZEON 12-S: 3/8" x 80' (9.52mm x 24.38m) Spydura Pro™ synthetic

Fairlead: ZEON 12: Roller, ZEON 12-S: Aluminum hawse **Recommended Battery:** 650 CCA minimum for winching

Battery leads: 2 gauge, 72" (1.83m)

Finish: Satin-black powder coat

Weight: ZEON 12: 103.5 lbs. (47 kg), ZEON 12 (24V): 82 lbs. (37 kg), ZEON 12-S: 83 lbs. (38 kg)

Warranty: Limited lifetime

#### **ZEON 10 AND 10-S**

#### SPECIFICATIONS Part numbers: 88990 (ZEON 10), 90665 (ZEON 10, 24V), 89611 (ZEON 10-S)

Rated line pull: 10,000 lbs. (4536 kg) single-line

Motor: 12V DC, series wound

Electrical controls: Contactor

Remote Control: Remote switch, 12' (3.7m) Lead

Geartrain: 3-stage planetary

Gear ratio: 216:1

Clutch (freespooling): Rotating ring gear

Brake: Automatic mechanical cone

**Drum diameter/Length:** 3.15"/9.0" (80mm/229mm)

**Rope:** ZEON 10: 3/8" x 80' (9.52mm x 24.38m) steel, ZEON 10 (24V): No rope included, ZEON 10-S: 3/8" x 100' (9.52mm x 30m) Spydura synthetic

Fairlead: ZEON 10: Roller, ZEON 10-S: Aluminum hawse Recommended Battery: 650 CCA minimum for winching

Battery leads: 2 gauge, 72" (1.83m)

Finish: Satin-black powder coat

Weight: ZEON 10: 103.5 lbs. (47 kg), ZEON 10 (24V): 82 lbs. (37 kg), ZEON 10-S: 83 lbs. (38 kg)

Warranty: Limited lifetime

# **ZEON 8 AND 8-S**

# SPECIFICATIONS

Part numbers: 88980 (ZEON 8), 89305 (ZEON 8-S)

Rated line pull: 8,000 lbs. (3630 kg) single-line

Motor: 12V DC, series wound

**Electrical controls:** Contactor

Remote Control: Remote switch, 12' (3.7m) lead

Geartrain: 3-stage planetary

Gear ratio: 162:1

Clutch (freespooling): Rotating ring gear

Brake: Automatic mechanical cone

**Drum diameter/Length:** 3.15"/9.0" (80mm/229mm)

**Rope:** ZEON 8, 5/16" x 100' (8mm x 30.5m) steel

ZEON 8-S, 3/8" x 100' (9.5mm x 30.5m) Spydura synthetic Fairlead: ZEON 8: Roller, ZEON 8-S: Aluminum hawse

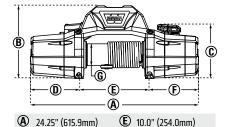
**Recommended Battery:** 650 CCA minimum for winching

Battery leads: 2 gauge, 72" (1.83m)

Finish: Satin-black powder coat

Weight: ZEON 8: 99 lbs. (45 kg),

ZEON 8-S: 80 lbs. (36 kg) Warranty: Limited lifetime

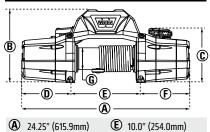


- **B** 10.5" (266.8mm)
- **(F)** 7.14" (181.3mm)
- **©** 7.84" (199.0mm) **(G)** 3.15" (80.0mm)
- **(D)** 7.11" (180.6mm)

Mounting bolt pattern: 10.0" x 4.5" (254.0mm x 114.3mm)

#### 12V DC PERFORMANCE SPECS (first layer)

Line Pull	Line Speed	Motor	Pull by layer:
Lbs. (kg)	Ft./min.	Current	layer/Lbs. (kg)
	(M/min.)		
0	28.1 (8.6)	67 amps	1/12000 (5440)
2000 (910)	14.2 (4.3)	141 amps	2/9895 (4488)
4000 (1810)	9.3 (2.8)	209 amps	3/8418 (3818)
5000 (2720)	7.8 (2.4)	272 amps	4/7325 (3323)
8000 (3630)	6.4 (2.0)	336 amps	5/6483 (2941)
10000 (4536)	4.3 (1.3)	401 amps	
12000 (5440)	3.3 (1.0)	469 amps	

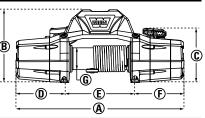


- **B** 10.5" (266.8mm)
- **(F)** 7.14" (181.3mm) **(C)** 7.84" (199.0mm) **(G)** 3.15" (80.0mm)
- **(D)** 7.11" (180.6mm)

Mounting bolt pattern: 10.0" x 4.5" (254.0mm x 114.3mm)

# 12V DC PERFORMANCE SPECS (first layer)

12V DC PERFURMANCE SPECS (IIISt layer)				
Line Pull	Line Speed	Motor	Pull by layer:	
Lbs. (kg)	Ft./min. (M/min.)	Current	layer/Lbs. (kg)	
0	33 (10.27)	62 amps	1/10000 (4536	
2000 (910)	14.9 (4.5)	144 amps	2/8246 (3740)	
4000 (1810)	11.2 (3.4)	215 amps	3/7015 (3182)	
6000 (2720)	8.5 (2.6)	380 amps	4/6104 (2769)	
8000 (3630)	6.5 (2.0)	353 amps	5/5402 (2450)	
10000 (4536)	4.8 (1.5)	409 amps		



- **A** 24.25" (615.9mm) **B** 10.5" (266.8mm)
- **E** 10.0" (254.0mm) **(F)** 7.14" (181.3mm)

**G** 3.15" (80.0mm)

- **©** 7.84" (199.0mm) (D) 7.11" (180.6mm)
- Mounting bolt pattern: 10.0" x 4.5" (254.0mm x 114.3mm)

#### 12V DC PERFORMANCE SPECS (first layer)

Line Pull	Line Speed	Motor	Pull by layer:
Lbs. (kg)	Ft./min. (M/min.)	Current	layer/Lbs. (kg)
0	35 (12.8)	63 amps	1/8000 (3629)
2000 (910)	17.2 (5.2)	167 amps	2/6777 (3074)
4000 (1810)	11.7 (3.6)	255 amps	3/5878 (2666)
6000 (2720)	8.5 (2.6)	335 amps	4/5190 (2354)
8000 (3630)	6.2 (1.9)	413 amps	5/4646 (2107)







# The New Standard in Standard-Duty Winches

With the lowest amp draw and fastest line speed under load, the new VR EVO series of winches are the hardest-working, standard-duty winches we've ever offered. They feature IP68-rated waterproof construction for performance in all conditions, a two-in-one wireless/corded remote that gives you options when winching, and our legendary reliability-standard. Plus, they're covered by our industry-leading limited lifetime warranty. All VR EVO winches are available at a price that won't pull you out of your budget.

- Available in 8,000, 10,000, and 12,000 lb. capacities
- Choice of durable steel or easy-to-handle synthetic rope
- Rugged, one-piece, cast-aluminum tie plate for added strength and durability

- Two-in-one remote with wired and wireless controls for increased winching options
- Sealed Albright® contactor delivers the ultimate
- Control pack can be relocated for low-profile installations
- Limited lifetime warranty (mechanical), seven

VR EVO is the gateway to the WARN brand and has the best warranty in the business-you can't afford to trust anything less.

#### 103254 VR EVO 12

85' of 3/8" steel rope and roller fairlead

#### 103255 VR EVO 12-S

90' of 3/8" synthetic rope and black hawse fairlead

#### 103252 VR EVO 10

90' of 0.3/8" steel rope and roller fairlead

#### 103253 VR EVO 10-S

90' of 3/8" synthetic rope and black hawse fairlead

#### 103250 VR EVO 8

90' of 5/16" steel rope and roller fairlead

#### 103251 VR8-S

90' of 3/8" synthetic rope and black hawse fairlead





# **Center-Mounted Convertible Control Pack**

You can mount the control pack separately from the winch, or keep it attached for an integrated look. Your choice.





# **Two-in-one Remote**

A versatile, two-in-one remote gives users the option, and security, of either wired or wireless connectivity when operating the winch. You have a full-range of options, whatever the terrain or circumstances.









#### **VR EVO 12 AND 12-S**

#### SPECIFICATIONS

Part numbers: 103254 (VR EV0 12), 103255 (VR EV0 12-S)

Rated line pull: 12,000 lbs. (5443 kg) single-line
Motor: 12V DC, series wound

Electrical controls: Albright Contactor

**Remote Control:** 2-in-1 plug-in remote, wireless capability and 11.5' (3.5m) lead

Geartrain: 3-stage planetary

Gear ratio: 234:1

**Clutch (freespooling):** Rotating ring gear clutch

Brake: Spring Brake

**Drum diameter/Length:** Steel and Synthetic: 2.5"/ 9.0" (6.73cm/ 23cm)

**Rope:** Steel: 3/8"x 85' (9.5mm x 25.9m) Synthetic: 3/8"x 90' (9.5mm x 27.4m)

Fairlead: Steel: Roller, Synthetic: Die Cast Hawse

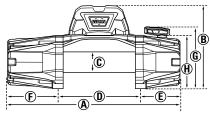
Recommended Battery: 650 CCA minimum for winching

Battery leads: 0.98" x 6.5' (25mm x 2m)

Finish: Powder coating over primer undercoating
Weight: VR EVO 12: 90.8 lbs. (41.2 kg),
VR EVO 12-S: 72.3 lbs. (32.8 kg)

Warranty: Limited lifetime

#### DIMENSIONS



(A) 21.02" (534mm) (E) 4.84" (123mm) (B) 10.08" (256mm) (F) 6.18" (157mm) (C) 2.54" (64mm) (G) 7.5" (191.4mm)

© 2.54" (64mm)

© 10" (254mm)

Mounting bolt pattern: 10.0" x 4.5" (254mm x 114.3mm)

**(H)** 6.79" (172.4mm)

#### 12V DC PERFORMANCE SPECS (first layer)

Line Pull	Line Speed	Motor	Pull by layer:
Lbs. (kg)	Ft./min. (M/min.)	Current	layer/Lbs. (kg)
0	26.2 (8.0)	55 amps	1/12000 (5443)
2000 (910)	13.9 (4.2)	120 amps	2/9517 (4317)
4000 (1810)	9.5 (2.9)	178 amps	3/7886 (3577)
6000 (2720)	8.1 (2.5)	234 amps	4/6732 (3054)
8000 (3630)	6.8 (2.1)	288 amps	5/5872 (2664)
10000 (4536)	4.9 (1.5)	337 amps	
12000 (5440)	4.0 (1.2)	396 amps	

#### **VR EVO 10 AND 10-S**

# SPECIFICATIONS

Part numbers: 103252 (VR EVO 10), 103253 (VR EVO 10-5)

Rated line pull: 10,000 lbs. (4536 kg) single-line

Motor: 12V DC, series wound

**Electrical controls:** Albright Contactor

Remote Control: 2-in-1 plug-in remote, wireless capability and 11.5' (3.5m) lead

Geartrain: 3-stage planetary

Gear ratio: 218:1

**Clutch (freespooling):** Rotating ring gear clutch

Brake: Spring Brake

**Drum diameter/Length:** Steel and Synthetic: 2.5"/9.0" (6.73cm/23cm)

**Rope:** Steel: .354" x 90' (9mm x 27.4m) Synthetic: 3/8" x 90' (9.5mm x 27.4m)

Fairlead: Steel: Roller, Synthetic: Die Cast Hawse

Recommended Battery: 650 CCA minimum for winching

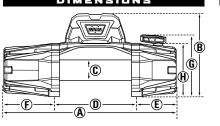
Battery leads: 0.98" x 6.5' (25mm x 2m)

Finish: Powder coating over primer undercoating

**Weight:** VR EVO 10: 91.9 lbs. (41.7 kg), VR EVO 10-S: 72.4 lbs. (26 kg)

Warranty: Limited lifetime

# DIMENSIONS



(A) 21.02" (534mm) (E) 4.84" (123mm)
(B) 10.08" (256mm) (F) 6.18" (157mm)
(C) 2.54" (64mm) (G) 7.5" (191.4mm)
(D) 10" (254mm) (H) 6.79" (172.4mm)

Mounting bolt pattern: 10.0" x 4.5" (254mm x 114.3mm)

#### 12V DC PERFORMANCE SPECS (first layer)

Line Pull	Line Speed	Motor	Pull by layer
Lbs. (kg)	Ft./min. (M/min.)	Current	layer/Lbs. (kg)
0	27.1 (8.3)	58 amps	1/10000 (4536)
2000 (910)	13.9 (4.2)	125 amps	2/7996 (3627)
4000 (1810)	9.9 (3.0)	185 amps	3/6661 (3021)
6000 (2720)	8.2 (2.5)	244 amps	4/5708 (2589)
8000 (3630)	6.5 (2.0)	303 amps	5/4993 (2265)
10000 (4536)	5.2 (1.6)	358 amps	

#### VR EVO 8 AND 8-S

#### SPECIFICATIONS

Part numbers: 103250 (VR EVO 8), 103251 (VR EVO 8-S)

Rated line pull: 8,000 lbs. (3629 kg) single-line

Motor: 12V DC, series wound

**Electrical controls:** Albright Contactor

**Remote Control:** 2-in-1 plug-in remote, wireless capability and 11.5' (3.5m) lead

Geartrain: 3-stage planetary

Gear ratio: 218:1

Clutch (freespooling): Rotating ring gear clutch

Brake: Spring Brake

**Drum diameter/Length:** Steel and Synthetic: 2.5"/9.0" (6.73cm/23cm)

**Rope:** Steel: 5/16" x 90' (8mm x 27.4m) Synthetic: 3/8" x 90' (9.5mm x 27.4m)

Fairlead: Steel: Roller, Synthetic: Die Cast Hawse

**Recommended Battery:** 650 CCA minimum for winching

**Battery leads:** 0.98" x 6.5' (25mm x 2m)

Finish: Powder coating over primer undercoating

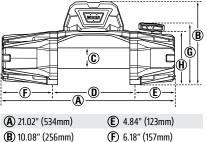
**Weight:** VR EVO 8: 83.5 lbs. (37.9 kg),

VR EVO 8-S: 72.4 lbs. (32.8 kg)

Warranty: Limited lifetime

**(C)** 2.54" (64mm)

#### DIMENSIONS



① 10" (254mm) ① 6.79" (172.4mm)

Mounting bolt pattern: 10.0" x 4.5" (254mm x 114.3mm)

**(G)** 7.5" (191.4mm)

#### 12V DC PERFORMANCE SPECS (first layer)

Line Pull	Line Speed	Motor	Pull by layer
Lbs. (kg)	Ft./min. (M/min.)	Current	layer/Lbs. (kg)
0	24.8 (7.6)	57 amps	1/8000 (3630)
2000 (910)	13.1 (4.0)	122 amps	2/6545 (2969)
4000 (1810)	9.6 (2.9)	183 amps	3/5538 (2512)
6000 (2720)	7.6 (2.3)	242 amps	4/4800 (2177)
8000 (3630)	6.0 (1.8)	298 amps	





# WARN 16.5ti AND 16.5ti-s

# Highest Capacity, Most Technologically Advanced Winches for Big Trucks

With 16,500 lbs. of pulling power, these winches are made for the biggest, heaviest, and longest pulls. The 16.5ti and 16.5ti-s feature the full diagnostic ability of WARN thermometric technology, plus the extreme sealing, durability, and reliability that the WARN ti winches are known for.

- Thermometric indicator (ti) provides motor temperature feedback via LED on remote control
- Extreme-duty sealing helps protect the winch from the outside elements
- Metal control box for added protection for the electronics
- · Contactor control for the ultimate in durability and reliability
- Class-leading cone brake holds the winch's full-rated load
- Chip-resistant powder-coated finish with primer undercoating for superior corrosion resistance
- · Industry-leading warranty: Limited lifetime (mechanical components); seven year (electrical components)
- Available with lightweight, easy-to-handle, Spydura Pro rope and Epic Hook or durable steel rope and standard hook

Whether you opt for the 16.5ti or 16.5ti-s, you'll get the biggest, most powerful winch in the WARN truck lineup.

#### 68801 16.5ti

90' of 7/16" steel rope and a roller fairlead

#### 97740 16.5ti-s

**(D)** 6.21" (157.8mm)

80' of 3/8" Spydura Pro synthetic rope with polished aluminum hawse fairlead and Epic Hook

# **(**615.4mm) **E** 10.0" (254.0mm) **B** 9.80" (248.8mm) **(E)** 8.01" (203.8mm) **(C)** 8.49" (215.7mm) **(G)** 3.5" (85mm)

Mounting bolt pattern: 10.0" x 4.5" (254.0mm x 114.3mm)

#### SPECIFICATIONS

Part numbers: 68801 (16.5ti), 97740 (16.5ti-s)

Rated line pull: 16,500 Lbs. (7484 kg) single-line

Motor: 12V DC, series wound

Electrical controls: Contactor

**Remote Control:** Remote switch, with LED indicator 12' (3.7m) lead

**Geartrain:** 3-stage planetary

Gear ratio: 315:1

Clutch (freespooling): Rotating ring gear

Brake: Automatic mechanical cone Drum diameter/Length: 3.5"/8.2" (9cm/21cm)

**Rope:** 16.5ti: 7/16" x 90' (11mm x 27m) steel,

16.5ti-s: 3/8" x 80' (9.5mm x 24.3m) Spydura Pro synthetic

Fairlead: 16.5ti: Roller, 16.5ti-s: Aluminum hawse

Recommended Battery: 650 CCA minimum for winching

Battery leads: 2 gauge, 72" (1.83m) Finish: Argent gray powder coat

**Weight:** 16.5ti: 134 lbs. (61 kg), 16.5ti-s: 104 lbs. (47 kg)

Warranty: Limited lifetime

# 12V DC PERFORMANCE SPECS (first layer)

Line Pull	Line Speed	Motor	Pull by layer:
Lbs. (kg)	Ft./min. (M/min.)	Current	layer/Lbs. (kg)
0	23.6 (7.20)	68 amps	1/16500 (7484)
2000 (907)	12.07 (3.68)	138 amps	2/13500 (6123)
4000 (1814)	9.22 (2.81)	189 amps	3/11423 (5181)
6000 (2721)	7.37 (2.25)	240 amps	4/9900 (4491)
8000 (3628)	6.08 (1.85)	291 amps	5/8735 (3962)
10000 (4536	) 5.12 (1.56)	342 amps	
12000 (5443	) 4.40 (1.34)	393 amps	
14000 (6350	) 3.86 (1.18)	444 amps	
16000 (7257	3.38 (1.03)	494 amps	
16500 (7484	3.24 (0.99)	507 amps	





#### WARN MIS AND MIS-S

# **More Than Enough Power for the Heaviest Loads**

Got a big truck? The M15 and M15-S offer 15,000 lbs. of pulling capacity for heavy-duty jobs. The large-frame architecture means this winch will stand up to the stresses of heavy winching. Plus, its removable control pack allows for clearance and ease of access.

- High strength carrier plates designed to handle heavy gear train stresses
- Best-in-class cone brake holds full-rated load of winch
- Chip-resistant powder-coated finish resists corrosion
- Remote-mount control box allows for various mounting options
- Industry-leading warranty: Limited lifetime (mechanical components); seven year (electrical components)
- Available with lightweight, easy-to-handle Spydura Pro synthetic rope and Epic Hook or durable steel rope and standard hook

When you need that extra pulling power for your big truck or SUV, the M15 and M15-S fit the bill.

#### 47801 M15

90' of 7/16" wire rope and a roller fairlead

#### 478022 (24V) M15

90' of 7/16" steel rope and a roller fairlead

#### 97730 M15-S

80' of 3/8" Spydura Pro synthetic rope, polished aluminum hawse fairlead, and Epic Hook.

#### 12V DC PERFORMANCE SPECS (first layer)

Line Pull	Line Speed	Motor	Pull by layer:
Lbs. (kg)	Ft./min.	Current	layer/Lbs. (kg)
	(M/min.)		
0	22.2 (6.77)	67 amps	1/15000 (6804)
2000 (910)	7.27 (2.22)	135 amps	2/12273 (5567)
4000 (1810)	5.41 (1.65)	185 amps	3/10385 (4711)
6000 (2720)	4.43 (1.35)	235 amps	4/9000 (4082)
8000 (3630)	3.79 (1.16)	285 amps	5/7941 (3602)
10000 (4540)	3.31 (1.01)	335 amps	
12000 (5440)	2.93 (.893)	385 amps	
14000 (6350)	2.61 (.796)	435 amps	
15000 (6800)	2.48 (.756)	460 amps	

#### SPECIFICATIONS

**Part numbers:** 47801 (M15), 478022 (M15, 24V), 97730 (M15-S)

Rated line pull: 15,000 lbs. (6804 kg) single-line

Motor: Series wound

**Electrical controls:** Contactor

Remote Control: Remote switch, 12' (3.7m) lead

Geartrain: 3-stage planetary

Gear ratio: 315:1

**Clutch (freespooling):** Rotating ring gear

Brake: Automatic mechanical cone

Drum diameter/Length: 3.5"/8.2" (9cm/21cm)

**Rope:** M15: 7/16" x 90' (11mm x 27m) steel,

M15-S: 3/8" x 80' (9.5mm x 24.3m) Spydura Pro synthetic

Fairlead: M15: Roller, M15-S: Aluminum hawse
Recommended Battery: 650 CCA minimum for winching

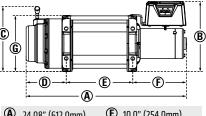
Battery leads: 2 gauge, 72" (1.83m)

Finish: Argent gray powder coat

**Weight:** M15: 135 lbs. (61 kg), M15-S: 102 lbs. (46 kg)

Warranty: Limited lifetime

#### DIMENSIONS



(£) 24.08" (612.0mm) (£) 10.0" (254.0mm) (F) 8.08" (204.8mm) (£) 9.79" (248.7mm) (£) 8.44" (214.4mm) (£) 6.03" (153.2mm)

Mounting bolt pattern: 10.0" x 4.5" (254.0mm x 114.3mm)



# WARN MIZ AND MIZ-S

# A Reliable Workhorse to Meet Heavy Winching Needs

Big torque, 12,000 lbs. of pulling power, and fast no-load retrieval speed give the M12 and M12-S a great combination of heavy-duty capacity and high performance. If you've got a big truck and are looking for a true workhorse, these winches are where it's at.

- Large frame design to handle heavier winch loads
- High speed motor for fast line speed and powerful pulls
- Best-in-class cone brake holds the winch's full rated load
- Chip-resistant powder-coated finish resists corrosion
- Remote-mount control box allows for various mounting options
- Industry-leading warranty:
   Limited lifetime (mechanical components);
   seven year (electrical components)
- Available with lightweight, easy-to-handle Spydura synthetic rope and Epic hook or durable steel rope and standard hook

Whether on the jobsite, on the trail, or at your favorite hunting spot, the M12 and M12-5 winches will let you go prepared, no matter the terrain.

#### 17801 M12

125' of 3/8" wire rope and a roller fairlead

#### 265072 (24V) M12

125' of 3/8" steel rope and a roller fairlead

#### 97720 M12-S

100' of 3/8" Spydura synthetic rope with polished aluminum fairlead and Epic Hook

# 12V DC PERFORMANCE SPECS (first layer)

Line Pull	Line Speed	Motor	Pull by layer:
Lbs. (kg)	Ft./min.	Current	layer/Lbs. (kg)
	(M/min.)		
0	30 (9.1)	67 amps	1/12000 (5443)
2000 (910)	14 (4.3)	140 amps	2/10054 (4560)
4000 (1810)	8.6 (2.6)	210 amps	3/8651 (3924)
6000 (2720)	6.9 (2.1)	250 amps	4/7592 (3444)
8000 (3630)	5.8 (1.8)	320 amps	5/6764 (3068)
10000 (4540)	4.4 (1.3)	370 amps	
12000 (5440)	3.9 (1.2)	440 amps	

# SPECIFICATIONS

**Part numbers:** 17801 (M12), 265072 (M12, 24V), 97720 (M12-S)

Rated line pull: 12,000 Lbs., (5440 kg) single-line

Motor: Series wound

Electrical controls: Contactor

Remote Control: Remote switch. 12' (3.7m) lead

Geartrain: 3-stage planetary

Gear ratio: 261:1

Clutch (freespooling): Rotating ring gear

Brake: Automatic mechanical cone

Drum diameter/Length: 3.5"/8.2" (9cm/21cm)

**Rope:** M12: 3/8" x 125' (9.5mm x 38m) steel,

M12-S: 3/8" x 100' (9.5mm x 30m) Spydura synthetic

Fairlead: M12: Roller, M12-S: Aluminum hawse

Recommended Battery: 650 CCA minimum for winching

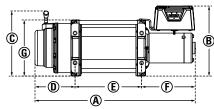
Battery leads: 2 gauge, 72" (1.83m)

Finish: Argent gray powder coat

Weight: M12: 133 lbs. (60 kg), M12-S: 102 lbs. (46 kg)

Warranty: Limited lifetime

#### DIMENSIONS



② 24.08" (612.0mm) ① 10.0" (254.0mm)

(B) 10.53" (267.5mm) (F) 8.08" (204.8mm) (C) 9.79" (248.7mm) (G) 8.44" (214.4mm)

**(D)** 6.03" (153.2mm)

Mounting bolt pattern: 10.0" x 4.5" (254.0mm x 114.3mm)

TRUCK & SUV WINCHES 29





# WARN 9.5xp AND 9.5xp-s

# Fast, Powerful, and Reliable—For Extreme Conditions

The fast, powerful 9.5xp and 9.5xp-s winches are designed for the serious off-roader who demands a winch that will perform under the most extreme conditions in the world. With 9,500 lbs. of pulling power and the fastest line speed of any WARN winch under load, the 9.5xp delivers extreme performance that eats up the competition—even in competition.

- High-output parallel series wound winch motor is the strongest and most durable in the industry
- Delivers the fastest line speed of any WARN winch under load
- Extreme-duty winch sealing. Enables superior water resistance
- Best-in-class cone brake holds winch's full-rated load
- Remote-mount control box allows for various mounting options
- High gloss, chip-resistant powder coat finish.
   Provides superior corrosion resistance
- Industry-leading warranty: Limited lifetime (mechanical components); seven year (electrical components)
- Available with either lightweight, easy-to-handle Spydura synthetic rope or durable steel rope

The 9.5xp and 9.5xp-s winches are classic pulling powerhouses designed for high performance, no matter the situation.

### 68500 9.5xp

100' of 5/16" diameter steel rope and roller fairlead

#### 87310 9.5xp-s

100' of 3/8" Spydura synthetic rope and a polished aluminum hawse fairlead

# 12V DC PERFORMANCE SPECS (first layer)

Line Pull	Line Speed	Motor	Pull by layer:
Lbs. (kg)	Ft./min. (M/min.)	Current	layer/Lbs. (kg)
0	37.5 (11.43)	71 amps	1/9500 (4313)
2000 (910)	16.6 (5.06)	169 amps	2/7773 (3526)
4000 (1810)	11.8 (3.60)	248 amps	3/6577 (2983)
6000 (2720)	9.3 (2.83)	328 amps	4/5700 (2585)
8000 (3630)	7.4 (2.25)	413 amps	5/5029 (2281)
9500 (4310)	6.2 (1.89)	482 amps	

#### SPECIFICATIONS

Part numbers: 68500 (9.5xp), 87310 (9.5xp-s)
Rated line pull: 9,500 Lbs., (4310 kg) single-line
Motor: 12V 6 hp (4.48kw), High output parallel series wound

Electrical controls: Contactor

Remote Control: Remote switch, 12' (3.7m) lead

**Geartrain:** 3-stage planetary

Gear ratio: 156:1

**Clutch (freespooling):** Sliding ring gear

Brake: Automatic mechanical cone

**Drum diameter/Length:** 9.5xp: 2.5"/9.0" (6.4cm/23cm), 9.5xp-s: 2.625"/9.0" (6.6cm/23cm)

**Rope:** 9.5xp: 5/16" x 100' (8mm x 30m) steel,

9.5xp-s: 3/8" x 100' (9.5mm x 30m) Spydura synthetic **Fairlead:** 9.5xp: Roller, 9.5xp-s: Aluminum hawse

Recommended Battery: 650 CCA minimum for winching

Battery leads: 2 gauge, 72" (1.83m)

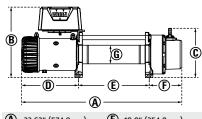
Finish: High-gloss powder coat

**Weight:** 9.5xp: 97 lbs. (44 kg), 9.5xp-s: 79 lbs. (36 kg)

Warranty: Limited lifetime

**(D)** 8.03" (204.0mm)

#### DIMENSIONS



(A) 22.63" (574.9mm) (E) 10.0" (254.0mm) (B) 9.94" (252.5mm) (F) 4.60" (116.8mm) (C) 6.96" (176.7mm) (G) 2.62" (66.7mm)

Mounting bolt pattern: 10.0" x 4.5" (254.0mm x 114.3mm)



# WARN 9.5cti AND 9.5cti-s

# **Excellent Performance, Thermometric Winch**

The 9.5cti and 9.5cti-s have a massive protective structure combined with sophisticated operator feedback to deliver fast line speeds, and long duty cycles. A fantastic winch for the serious off-roader looking for classic good looks and world-class performance.

- Motor-mounted thermal sensor relays temperature information to winch operator by way of the hand-held remote control with LED indicator
- Extreme-duty winch sealing system keeps the water out
- Best-in-class cone brake holds winch's full-rated load
- High gloss, chip-resistant black powder coat finish over a massive cast-aluminum alloy housing
- Industry-leading warranty: Limited lifetime (mechanical components); seven year (electrical components)
- Available with either lightweight, easy-to-handle Spydura synthetic rope or durable steel rope

A proven winner, the 9.5cti and 9.5cti-s offer all the performance you want wrapped in a durable chassis.

#### 97550 9.5cti

125' of 5/16" steel rope and roller fairlead

#### 97600 9.5cti-s

100' of 3/8" Spydura synthetic rope and polished aluminum hawse fairlead

#### 12V DC PERFORMANCE SPECS (first layer)

Line Pull	Line Speed	Motor	Pull by layer:
Lbs. (kg)	Ft./min. (M/min.)	Current	layer/Lbs. (kg)
0	47.0 (14.32)	42 amps	1/9500 (4313)
2000 (910)	16.5 (5.02)	140 amps	2/7773 (3526)
4000 (1810)	12.0 (3.66)	223 amps	3/6577 (2983)
6000 (2720)	9.2 (2.80)	307 amps	4/5700 (2585)
8000 (3630)	7.1 (2.16)	390 amps	5/5029 (2281)
9500 (4310)	5.9 (1.80)	452 amps	

# SPECIFICATIONS

Part numbers: 97550 (9.5cti), 97600 (9.5cti-s)

Rated line pull: 9,500 Lbs., (4310 kg) single-line

Motor: Series wound

**Electrical controls:** Contactor

Remote Control: Remote switch, LED indicator,

12' (3.7m) lead

Geartrain: 3-stage planetary

Gear ratio: 156:1

Clutch (freespooling): Sliding ring gear

Brake: Automatic mechanical cone

**Drum diameter/Length:** 9.5cti: 2.5"/9.0" (6.4cm/23cm), 9.5cti-s: 2.625"/9.0" (6.6cm/23cm)

9.5cti-s: 2.625"/9.0" (6.6cm/23cm) **Rope:** 9.5cti: 5/16" x 125' (8mm x 38m) steel.

9.5cti-s: 3/8" x 100' (9.5mm x 30m) Spydura synthetic

Fairlead: 9.5xp: Roller, 9.5xp-s: Aluminum hawse

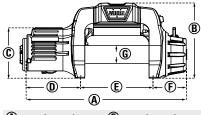
Recommended Battery: 650 CCA minimum for winching

**Battery leads:** 2 gauge, 72" (1.83m) **Finish:** High-gloss powder coat

Weight: 9.5xp: 100 lbs. (45 kg), 9.5xp-s: 78 lbs. (35 kg)

Warranty: Limited lifetime

## DIMENSIONS



(A) 23.1" (586mm) (E) 10.0" (254mm) (B) 10.4" (264mm) (F) 4.7" (118mm)

© 6.9" (175mm) © 2.5" (63mm)

**(**214mm)

Mounting bolt pattern: 10.0" x 4.5" (254.0mm x 114.3mm)

32 TRUCK & SUV WINCHES 33



# WARN 9.DRc

# **Compact, Lightweight Winch for Rock Sports**

Competitive rock sports means tackling tough climbs, intense approach angles and tight turns. That's why rock rigs need a low-profile, lightweight winch like the WARN 9.0Rc that delivers maximum power in a compact, 54 lb. unit. The 9.0Rc is a winch built for rock crawlers looking for efficiency, reliability and legendary WARN performance.

- Short drum configuration and 50' of Spydura synthetic rope
- Ballistic nylon sliding sleeve that provides extra rope protection against abrasion and wear
- Exclusive multi-segment cam actuated brake for positive operator control during winching
- Best-in-class cone brake holds the winch's full-rated load
- Gloss red paint with primer undercoat gives superior corrosion resistance
- Industry-leading warranty: Limited lifetime (mechanical components); seven year (electrical components)

Specially designed for the rigors of rock sports, the 9.0Rc is the choice of champions.

#### 71550 9.0Rc

50' of 3/8" synthetic rope combined with a 360-degree swivel hook

# 12V DC PERFORMANCE SPECS (first layer)

Line Pull	Line Speed	Motor	Pull by layer:
Lbs. (kg)	Ft./min. (M/mi	n.) Current	layer/Lbs. (kg)
0	32 (9.75)	85 amps	1/9000 (4082)
2000	16 (4.88)	187 amps	2/7280 (3302)
4000	11.4 (3.47)	284 amps	3/6670 (3026)
6000	8.9 (2.71)	367 amps	4/6230 (2826)
8000	6.8 (2.07)	458 amps	
9000	5.6 (1.70)	408 amps	

#### SPECIFICATIONS

Part numbers: 71550

Rated line pull: 9,000 lbs. (4080 kg) single-line

Motor: Series wound 12V

**Electrical controls:** Contactor

Remote Control: Remote switch, 12' (3.7m) lead

Geartrain: 3-stage planetary

Gear ratio: 216:1

Clutch (freespooling): Sliding ring gear

Brake: Automatic mechanical cone

**Drum diameter/Length:** 2.75"/4.75" (7.0cm/12cm)

Rope: 3/8" x 50' (9.5mm x 15m) Spydura synthetic

Fairlead: Aluminum hawse

Recommended Battery: 650 CCA minimum for winching

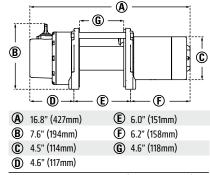
Battery leads: 2 gauge, 72" (1.83m)

Finish: Gloss red paint over primer undercoating

Weight: 54 lbs. (25 kg)

Warranty: Limited lifetime

#### DIMENSIONS



Mounting bolt pattern: 6.0" x 4.5" (151mm x 114.3mm)





#### WARN XDS & XDSi

# **Long Time Best-Selling Winches**

Long-time best sellers, the compact, low-profile XD9 and upright, durable XD9i offer up 9,000 lb. capacities, fast no-load retrieval speeds of 38 ft/min, and classic looks. Proven for years, these are among the most trusted winches in our lineup.

- XD9 features low-profile, compact design with removable control box
- XD9i has an integrated control box provides excellent protection to electronics
- Best-in-class cone brake holds the winch's full-rated load
- Chip-resistant, powder-coated finish for protection against the elements
- Industry-leading warranty: Limited lifetime (mechanical components): seven year (electrical components)

If you're looking for a tried-and-true, battle-tested winch, the XD9000 and XD9000i are excellent options.

#### 28500 XD9

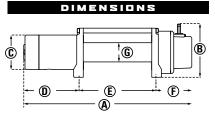
100' of 5/16" steel rope

#### 27550 XD9i

125' of 5/16" steel rope and roller fairlead

#### 104183 XD9i Multi-Mount

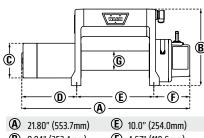
125' of 5/16" steel rope, steel hawse fairlead, Multi-Mount Carrier, and Quick Connect wiring



<b>A</b> 21.87" (555.5mm)	<b>E</b> 10.0" (254.0mm)
<b>B</b> 7.61" (193.2mm)	<b>(F)</b> 4.67" (118.6mm)
<b>(C)</b> 4.50" (114.3mm)	<b>(G)</b> 2.50" (63.5mm)

**(D)** 7.20" (182.9mm)

Mounting bolt pattern: 10.0" x 4.5" (254.0mm x 114.3mm)



#### **B** 9.94" (252.4mm) **(F)** 4.67" (118.6mm) **(C)** 4.50" (114.3mm) **(G)** 2.50" (63.5mm) **(D)** 7.13" (181.1mm)

Mounting bolt pattern: 10.0" x 4.5" (254.0mm x 114.3mm)

#### SPECIFICATIONS

Part numbers: 28500 (XD9), 27550 (XD9)

Rated line pull: 9,000 Lbs., (4080 kg) single-line

Motor: Series wound 12V

Electrical controls: XD9: Contactor, XD9i: Solenoid

Remote Control: Remote switch, 12' (3.7m) lead

**Geartrain:** 3-stage planetary

Gear ratio: 156:1

Clutch (freespooling): Sliding ring gear Brake: Automatic mechanical cone

Drum diameter/Length: 2.5"/9.0" (6.4cm/23cm)

Rope: XD9: 5/16" x 100' (8mm x 30m) steel. XD9i: 5/16" x 125' (8mm x 38m) steel

Recommended Battery: 650 CCA minimum for winching

Battery leads: 2 gauge, 72" (1.83m)

Finish: Argent gray powder coat

Weight: XD9: 83 lbs. (38 kg), XD9i: 93 lbs. (42 kg)

Warranty: Limited lifetime

#### 12V DC PERFORMANCE SPECS (first layer)

Line Pull	Line Speed	Motor	Pull by layer:
Lbs. (kg)	Ft./min. (M/min.)	Current	layer/Lbs. (kg)
0	38 (11.58)	56 amps	1/9000 (4082)
2000 (910)	15 (6.8)	161 amps	2/7364 (3340)
4000 (1810)	10.3 (3.14)	252 amps	3/6231 (2826)
6000 (2720)	7.5 (2.29)	332 amps	4/5400 (2449)
8000 (3630)	5.1 (1.55)	423 amps	5/4765 (2161)
9000 (4080)	3.9 (1.19)	478 amps	



# WARN M8 AND M8-S

# **Compact, Tough, and Reliable**

The M8 and M8-S have been trusted by off-roaders for over 30 years. These 8,000 lb. capacity winches offer outstanding reliability and value. Their low-profile design allows for a variety of mounting options, making them perfect for most trucks, Jeeps, and SUVs.

- Low-profile design and separate control box allows for a wide range of mounting options
- · Best-in-class cone brake holds the winch's full-rated load
- Durable 3-stage planetary gear train for smooth, reliable, operation
- · Chip-resistant, powder-coated finish for protection against the elements
- Industry-leading warranty: Limited lifetime (mechanical components); seven year (electrical components)
- Available with lightweight, easy-to-handle Spydura synthetic rope or steel rope

The compact, capable M8 and M8-S are best sellers with thousands of units sold over the years. See why for yourself.

#### 26502 M8

100' of 5/16" steel rope and a roller fairlead

100' of 3/8" Spydura synthetic rope and polished aluminum hawse fairlead

#### 12V DC PERFORMANCE SPECS (first layer)

Line Pull	Line Speed	Motor	Pull by layer:
Lbs. (kg)	Ft./min.	Current	layer/Lbs. (kg)
	(M/min.)		
0	30.2 (9.20)	80 amps	1/8000 (3629)
2000 (910)	14.2 (4.33)	200 amps	2/6545 (2969)
4000 (1810)	9.9 (3.02)	285 amps	3/5538 (2512)
6000 (2720)	7.3 (2.22)	350 amps	4/4800 (2177)
8000 (3630)	4.8 (1.46)	435 amps	5/4235 (1921)

# SPECIFICATIONS

Part numbers: 26502 (M8), 265032 (M8, 24V), 87800 (M8-S)

Rated line pull: 8,000 Lbs., (3630 kg) single-line

Motor: Series wound: 12V 4.8 hp. 24V 2.1 hp

**Electrical controls:** Contactor Remote Control: Remote switch, 12' (3.7m) lead

**Geartrain:** 3-stage planetary

Gear ratio: 216:1

Clutch (freespooling): Sliding ring gear

Brake: Automatic mechanical cone

**Drum diameter/Length:** M8: 2.5"/9.0" (6.4cm/23cm), M8-S: 2.625"/9.0" (6.6cm/23cm)

Rope: XD9: 5/16" x 100' (8mm x 30m) steel.

XD9i: 3/8" x 100' (9.5mm x 30m) Spydura synthetic

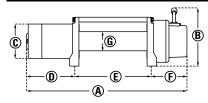
Fairlead: M8: Roller. M-8-S: Aluminum hawse **Recommended Battery:** 650 CCA minimum for winching

Battery leads: 2 gauge, 72" (1.83m)

Finish: Argent gray powder coat

Weight: M8: 83 lbs. (38 kg), XD9i: 65 lbs. (29 kg) Warranty: Limited lifetime

#### DIMENSIONS



**A** 21.043" (534.4mm)

**E** 10.0" (254.0mm)

**B** 7.61" (193mm) **(C)** 4.50" (114.3mm)

**(F)** 4.67" (118.6mm) **(G)** 2.50" (63.5mm)

**(D)** 6.373" (161.8mm)

Mounting bolt pattern: 10.0" x 4.5" (254.0mm x 114.3mm)

**36** TRUCK & SUV WINCHES





#### WARN M8274-50

# Fastest Line Speed, Longest Wire Rope, Legendary Performance

Loved by off-roaders who compete, it's our fastest winch. No-load retrieval speed for the M8274-50 is 79.3 feet per minute, and that's not all. At 150 ft. of 5/16" cable, it also has a very long line capacity. Its unique spur gear drivetrain and upright design are totally rugged.

- Automatic disc brake delivers smooth operation and superior heat dissipation
- Upright, foot-forward mounting configuration
- Industry-leading warranty: Limited lifetime (mechanical components); seven year (electrical components)

This is the icon, the one that launched Warn Industries to the head of the class—and we've never looked back.

#### 38631 M8274-50

150' of 5/16" steel rope and a roller fairlead.

(A) 16.82" (427.2mm) (E) 8.5" (215.9mm) (B) 15" (381.0mm) (F) 4.5" (114.3mm) (C) 16.547" (420.2mm) (G) 3.5" (88.9mm) (D) 10.0" (254.0mm) (H) 1.9" (48.2mm)

Mounting bolt pattern: 10.0" x 4.5" (254.0mm x 114.3mm)

#### SPECIFICATIONS

Part numbers: 38631

Rated line pull: 8,000 Lbs., (3630 kg) single-line

Motor: Series wound 12V 4.6 hp/3.43kw

Electrical controls: Solenoid

Remote Control: Remote switch, 12' (3.7m) lead Geartrain: Spur gear

Gear ratio: 134:1

**Clutch (freespooling):** Sliding motor pinion gear

Brake: Automatic disc type

**Drum diameter/Length:** 3.5"/8.5" (9cm/22cm)

**Rope:** 5/16" x 150' (8mm x 46m) steel,

Fairlead: Roller

**Recommended Battery:** 650 CCA minimum for winching

Battery leads: 2 gauge, 72" (1.83m)

**Finish:** Powder coat with clear coat

**Weight:** 121 lbs. (55 kg)

Warranty: Limited lifetime

#### 12V DC PERFORMANCE SPECS (first layer)

Line Pull	Line Speed	Motor	Pull by layer:
Lbs. (kg)	Ft./min. (M/min.)	Current	layer/Lbs. (kg)
0	79.3 (22.17)	49 amps	1/8000 (3629)
2000 (910)	23.7 (7.22)	182 amps	2/7460 (3384)
4000 (1810)	16.4 (5.0)	286 amps	3/6980 (3166)
6000 (2720)	12.0 (3.66)	385 amps	4/6620 (3003)
8000 (3630)	8.7 (2.65)	480 amps	5/6290 (2853)



# **PULL POINTS** Knowing where your vehicle's recovery points are is critical. Pulling from the wrong location can damage your rig. Whether it's tow hooks, a receiver shackle bracket, or a factory tow point, knowing where to pull from is a must.

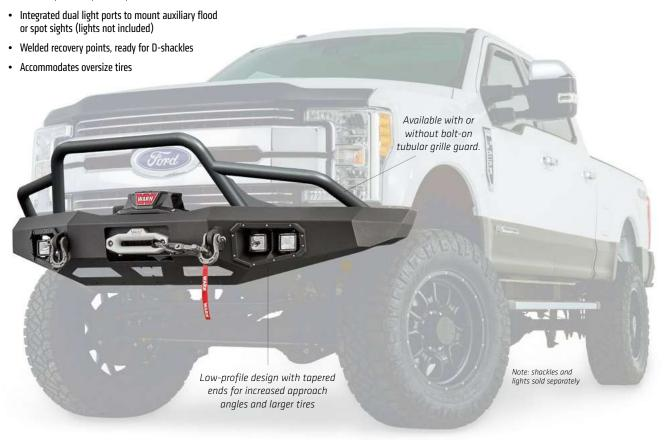
# **WARN ASCENT FRONT BUMPERS**

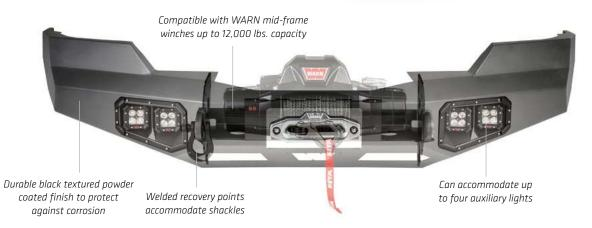
# **Combines Low-Profile Styling With High Performance Off-Road Features**

When a WARN Ascent™ Bumper rides on your truck, you open up a world of possibilities. You get the look you want, the rugged functionality you need. Precision angles and a unique low-profile design maximize approach angles and optimize off-road performance. Plus, the WARN Ascent Bumpers come ready to fit the legendary WARN mid-frame winches—like the ZEON Platinum and a host of others. When it comes to integrated style and functionality, there's nothing else like it, not even close.

#### **KEY FEATURES:**

- Angled design sits high to maintain maximum ground clearance and approach angles
- Winch ready—accepts most WARN mid-frame (foot-down) winches up to 12,000 lbs. (5443 kg): ZEON and ZEON Platinum, 9.5cti, 9.5 xp, XD9000i, XD9000, M8000, and VR winches
- Durable black textured powder coat over 11-gauge steel withstands rigorous salt spray testing, delivering up to 2X corrosion protection
- Easy to install—Pre-drilled bolt holes and cutouts make it easy to mount a WARN winch, even after bumper install
- Designed to fit late model Chevy/GMC, Ford, Ram, and Toyota trucks





# WARN ASCENT BUMPERS: BRUTE STRENGTH MEETS ADVANCED DESIGN



2017-19 Ford Super Duty F250, F350 100472 Baja Grille Guard Tube 100918 Ascent Front Bumper

2011-16 Ford Super Duty F250, F350 100475 Baja Grille Guard Tube 100917 Ascent Front Bumper



2017-19 Ford Raptor 99850 Ascent Bumper with integrated grille guard tube (sold only with tube)



2019 Ram 1500 (new body style) 100475 Baja Grille Guard Tube 103638 Ascent Front Bumper

2013-18 Ram 1500, 2019 Classic body style 100475 Baja Grille Guard Tube 100922 Ascent Front Bumper



2018-19 Ford F150 100473 Baja Grille Guard Tube 100916 Ascent Front Bumper 2015-17 Ford F150 100472 Baja Grille Guard Tube 100915 Ascent Front Bumper



2019 Ford Ranger 104296 Baja Grille Guard Tube 103465 Ascent Front Bumper



2019 Ram 2500/3500 (new body style) 104825 Baja Grille Guard Tube

104256 Ascent Front Bumper

2013-18 Ram 2500-3500, 2019 Classic body style (pictured above)

100473 Baja Grille Guard Tube 100923 Ascent Front Bumper

#### BAJA STYLE GRILLE GUARD TUBES FOR ASCENT BUMPERS

WARN Ascent front bumpers are now available with an optional Baja Style Front Grille Guard This low-profile, bolt-on, tubestyle grille guard provides extra protection to both the vehicle and the WARN winch. Installation is easy since the bumpers now come pre-drilled for the bars.



2015-19 Chevy Silverado 2500-3500 100473 Baja Grille Guard Tube 100921 Ascent Front Bumper



2019 Chevy Silverado 1500 104825 Baja Grille Guard Tube 105785 Ascent Front Bumper

2016-18 Chevy Silverado 1500 100474 Baja Grille Guard Tube 100920 Ascent Front Bumper 2014-15 Chevy Silverado 1500 100473 Baja Grille Guard Tube 95800 Ascent Front Bumper



2016-18 GMC Sierra 1500 100477 Baja Grille Guard Tube 99464 Ascent Front Bumper



2015-19 GMC Sierra 2500 HD 100476 Baja Grille Guard Tube 99152 Ascent Front Bumper



2014-19 Toyota Tundra 100472 Baja Grille Guard Tube 99777 Ascent Front Bumper



2016-19 Toyota Tacoma 100476 Baja Grille Guard Tube 100927 Ascent Front Bumper



# **WARN ASCENT REAR BUMPERS**

# **Wrap Your Truck In Rugged Protection**

The WARN Ascent Rear Bumper is designed to sit high, maintaining maximum ground clearance and approach angles. The angled design with black finish offers a custom look, and delivers maximum off-road performance.

# KEY FEATURES:

- Bumper features integrated light ports to mount auxiliary flood or spot sights (lights not included)
- Corner steps for easy access to truck bed and is parking sensor compatible
- Durable black textured powder coat over 11-gauge steel delivers maximum corrosion protection
- Laser-cut and CNC- formed for precise fit and durability
- Rear bumpers preserve park-assist sensors



98050 2017-19 Ford Super Duty F250/350 96290 2011-2016 Ford Super Duty F250/350



96255 2015-19 Ford F150



100360 2014-19 Tundra



104823 2019 Ram 1500 96440 2010-18 Ram 1500 (pictured above), 2019 Ram Classic



98054 2016-19 Tacoma



96445 2014-18 Ram 2500/3500 96440 2010-13 Ram 2500/3500



96550 2014-18 GMC Sierra 1500 96550 2014-19 GMC Sierra 2500/3500



96550 2011-18 Chevrolet Silverado 1500 96550 2011-19 Chevrolet Silverado 2500/3500

# **WARN HD BUMPERS**

# Heavy Duty Protection For Chevy, GMC, Ram, and Ford Trucks

When you want the ultimate front bumper for your truck, you want the WARN Heavy Duty Bumper. These units are contoured to the shape of the vehicle's grille and body and have that custom-made look. They offer excellent protection thanks to a one-piece welded design that incorporates round light ports and a concealed winch mount. The WARN Heavy Duty Bumper is for the larger capacity WARN winches, including the 16.5ti.







#### **KEY FEATURES INCLUDE:**

- Welded, one-piece construction uses heavy 1/4" and 3/16" thick steel
- Integrated winch mounting structure provides maximum strength. Rated for use with all WARN Heavyweight Series winches
- Bumpers available with or without tubular grille/brush guard
- Brush guards constructed of large diameter, welded steel tubing
- Welded eyelets for D-shackles (shackles sold separately)
- Commercial duty rated and fleet approved
- Bumper design provides generous tire clearance and accommodates oversize tires
- Bumper features integrated light ports. Additional light mounting holes on top of the bumper
- Black powder-coat finish with undercoat delivers maximum durability



# WARN ELITE SERIES FRONT BUMPERS FOR THE JEEP JL. JK AND JT

#### **Built For Life Off-Road**

Whether you're on the trail, on an overland expedition, or just looking for a sturdy place for your WARN winch, the WARN Elite Front Bumper is what you'll want on the front of your JL. Designed, engineered, and made in the USA, the WARN Elite Front Bumper offers the features Wrangler owners need with a great new style that's perfect for the life off road.



#### **FEATURES**

- Advanced Bumper geometry designed to increase approach angles and articulation. Will accommodate 37" tires with a 2" lift (full-width)
- Integrated winch mount is engineered and tested for the high stresses of winching. Fits ZEON, ZEON Platinum, VR, M8, XD9, XD9i, 9.0Rc, and 9.5xp winches. Will not fit WARN PowerPlant, 9.5cti, M8274-50, M12, M15, 16.5ti
- State-of-the-art flat black powder-coated finish. Stands up to 408 hour salt spray testing and excellent UV protection
- Integrated off-road jack points for easy access
- Precision welded eyelets for shackles, allowing for increased recovery options
- Recessed light buckets for OE fog lights or aftermarket lights (full-width only)
- Bumpers are available with or without integrated grille guard tube (bar is welded on)
- Lower bumper skid cover protects critical components such as swaybar disconnects. Sold separately (PN 101445)



101330 Elite Stubby Front Bumper with Grille Guard Tube, Jeep JL, JT

101325 Elite Series Stubby Front Bumper Without Grille Guard Tube, Jeep JL, JT

101445 Lower bumper skid plate, JL and JT



**101450** Elite Series Stubby Front Bumper

101565 Lower bumper skid plate, JK

101410 Elite Series Stubby Front Bumper with Grille Guard Tube, without Grille Guard Tube, Jeep JK (not pictured)

101465 Elite Series Full-Width Front Bumper with Grille Guard Tube, Jeep JK

101420 Elite Series Full-Width Front Bumper without Grille Guard Tube, Jeep JK (not pictured)

101565 Lower bumper skid plate, JK

# WARN ELITE SERIES REAR BUMPER FOR THE JEEP JL and JK WRANGLER

# Easy-Open Tire Carrier Design Accommodates A Spare Tire Up To 40"

The perfect companion to the Elite Series Front Bumper is the Elite Series Rear Bumper. Available with or without a tire carrier, these bumpers are made in the USA from the same durable steel as the front bumpers, have high clearance corners for maximum off-road performance, and wear a durable, high-tech powdercoated finish to protect against corrosion and look great.

- State-of-the-art flat black powdercoated finish features a five-step pretreatment process with zirconium nanotechnology. Stands up to 408 hour salt spray testing and excellent UV protection
- · Maintains factory receiver
- Welded eyelets for shackles to increase your recovery options
- · Optional tire carrier uses a chassis-mounted pivot and has a tailgatesynchronized swing-out design. It can be easily opened with one hand, and takes the weight off of the tailgate
- JL Bumper is rear parking, blind spot sensor compatible Also includes provision to relocate backup camera

#### Elite Rear bumper for the 2018-19 Jeep JL Wrangler





50 MOUNTING SYSTEMS, BUMPERS, ARMOR

# CRAWLER SERIES FRONT BUMPER FOR JEEP JL, JK AND JT

# Extreme Off-Road Performance With High-Clearance, Tapered Ends, And Maximum Approach Angles.

The Crawler Series bumpers offer off-road performance and extreme durability in one rugged package. Available in full-width and stubby versions, these include a winch mount that sits atop the bumper to accommodate a wide range of WARN mid-frame winches up tp 12,000 lbs. (M8274-50 winch mount sold separately). With tapered corners and welded eyelets for shackles, the Crawler Series has everything Jeep owners need in a durable off-road bumper.

- Tapered corners for increased approach angles (Full-Width)
- Mid-frame winch mount (included) positions winch on top of bumper for easy use
- Accepts factory driving lights
- Available with or without welded-on grille guard tube
- Welded eyelets accommodate shackles for increased recovery options



102705 M8274-50 mounting plate (sold separately)

- Built-in tabs for off-road jacks
- State-of-the-art flat black powdercoated finish. Stands up to 408 hour salt spray testing and excellent UV
  protection
- Optional skid plate for further front-end protection
- One SKU for both JL, JK and JT models



102146 JL, JK and JT Full-Width Crawler Bumper With Grille Guard Tube
101445 Skid Plate for Jeep JL and JT



102145 JK, JL & JT Full-Width Crawler Bumper Without Grille Guard Tube



102510 JK, JL & JT Stubby Crawler Bumper Without Grille Guard Tube



102520 JK, JL & JT Stubby Crawler Bumper With Grille Guard Tube

101565 Skid Plate for Jeep JK 101445 Skid Plate for Jeep JL and JT



# WARN CRAWLER SERIES REAR BUMPER FOR THE JEEP JL WRANGLER

**Heavy-Duty Steel For All Conditions** 

This extremely durable, ready-for-rock steel bumper reinforces your rig's rear end and delivers maximum performance and utility on and off the trail. This rugged bumper is built to take the abuse that impacting rocks, trees and the earth can inflict on your vehicle.

 State-of-the-art flat black powdercoated finish features a five-step pretreatment process with zirconium nanotechnology. Stands up to 408 hour salt spray testing and excellent UV protection

- Tapered design improves departure angle and accommodates larger tires
- Welded eyelets for shackles add recovery options
- Rear parking and blind spot sensor compatible. Also includes provision to relocate backup camera
- · License plate mounting brackets included
- Integrated jack points to better accomodate off-road jacks





52 MOUNTING SYSTEMS, BUMPERS, ARMOR





# **JL AND JT RUBICON BUMPER ACCESSORIES**

# Extra Protection And Functionality For The Jeep Rubicon JL and JT's Factory Winch-Ready Bumper

If you have the Jeep Rubicon's factory-optional steel winch-ready bumper and would like to add more style and functionality, we offer products that'll help you go prepared when venturing off road.

#### 1.) WINCH CARRIER

Accommodates WARN ZEON, ZEON Platinum, VR, M8, XD9, and Mopar Rubicon winches.

- Engineered and certified to withstand 12,000 lbs. pulls
- Positions winch to improve airflow and delivers zero interference with grille
- Constructed of 1/4"-thick steel

101255

- Easy to install with no cutting, grinding, or drilling
- Manufactured in the USA

#### 2.) HOOK STAY

Available in red or black, the WARN Hook Stay is made from durable powder-coated metal and provides a convenient place to put your winch hook when not in use. Plus, it covers up the gap around the bumper's fairlead and includes license plate mounting bracket.

102300 Red 102222 Black

# 3.) RECOVERY POINT

These multi-purpose load-bearing recovery points allow you to add shackles to your Rubicon bumper. In addition, these can be used as jack points for an off-road jack. Sold as a pair.

102370

#### 4.) GRILLE GUARDS

These grille guards provide increased front end protection and are available in low, mid, and stinger styles

- Sturdy 2" tube bolts to the factory bumper, providing rugged style and additional protection to the Jeep's grille
- Easy bolt-on installation—no cutting, drilling, or grinding
- Durable powder-coated finish guards against corrosion and looks great



**102346** Stinger Grille Guard Tube



102350 Mid Grille Guard Tube



102355 Low Grille Guard Tube

# WARN ELITE TUBE DOORS FOR THE JEEP JL AND JT

# **Get Closer To The Action**

Replacing the original doors with rugged tube doors delivers maximum visibility while crawling over rocks and riding trails. Few vehicles can match a Wrangler's total convertibility, so take advantage of removable doors and get that wide-open, bold look for epic summers on and off the trail.

- Unique double tube design adds comfort and strength Lockable for added security

- Opens from both sides for easy in and out
  Powder coated flat black for a long-lasting finish
  Front doors have armrests

- Padded armrests available for added comfort
  Designed to fit 97-06 Wrangler mirrors
  Adjustable hinge positioning for a perfect fit
  Threaded hinge shaft is Torx fastener compatible
- Easy to install, remove and store



104290 Padded Arm Rests for front tube doors (optional, sold as a pair)



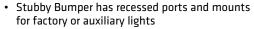


# **WARN ROCK CRAWLER BUMPERS**

# Maximum Off-Road Performance for Jeep TJ, YJ, and CJ

For those looking to equip their classic Jeep for serious rock crawling, WARN offers its Rock Crawler Bumpers. The full-width Rock Crawler Bumper has high-clearance tapered ends for increased approach angles. The narrower Stubby version allows for maximum approach for increased off-road ability (Stubby is available for the TJ only). Whichever you choose, you're going to get an extremely durable place to mount your WARN winch and increased performance in the rocks.

- Rock Crawler Bumpers available for TJ, YJ, and CJ
- Laser-cut, CNC-formed, and robotically welded steel construction for maximum durability
- Welded eyelets to accommodate D-shackles
- Black powder-coated finish resists corrosion
- Full width Rock Crawler Front Bumper features pre-drilled holes for auxiliary lights



• Stubby Bumper features recessed jack points for increased recovery options

· Available with or without bolt-on grille guard tube

· Winch plate for Rock Crawler Bumper is sold separately; winch plate for Stubby Bumper is included



87700 Rock Crawler Stubby Bumper for 1997-06 TJ





61856 Rock Crawler Bumper for 1987-95 YJ

61858 Grille Guard Tube for 1987-95 YJ 21390 Winch Mounting Plate

ROCK CRAWLER REAR BUMPER FOR JEEP JK, TJ, YJ AND CJ

**High Clearance And The Ability To Securely Carry A Heavier Tire** 

This tough, durable bumper gives maximum off-road performance, thanks to its tapered ends for increased approach angles. For increased recovery options on Jeep JK, TJ, YJ, and CJ, there's an integrated 2" receiver hitch to mount your portable winch or shackle bracket (not rated for towing). The Rear Rock Crawler JK Bumper features welded eyelets for D-shackles and a cutout for the factory receiver hitch.







The WARN Tire Carrier for the Rock Crawler Rear Bumper is designed to carry a heavier wheel and tire, up to 37" in diameter. The carrier pivots on a robust 1–1/2" solid steel shaft pin that comes up through the bumper into the frame carrier. The shaft itself is welded - not bolted. Structural T-joint welds (vs. corner welds) will make this unit stand the test of time. A polyurethane pad reduces rattling. Includes frame reinforcing brackets.

#### FRONT AND REAR ROCK CRAWLER BUMPER PART NUMBERS

#### **ROCK CRAWLER FRONT BUMPER (Full width)**

61853 '97-06 TI

61856 '87-95 YJ

61859 '76-86 CJ

# **ROCK CRAWLER FRONT BUMPER (Stubby)**

87700 '97-06 TJ

#### **GRILLE GUARD TUBE**

61855 '98-06 TJ

(Requires winch plate PN 37170, bumper PN 61853)

#### 61858 '86-95 Y

(Requires winch plate PN 21390, not compatible with M8274-50 winch plate PN 21395)

#### 61861 '76-86 CJ

(Requires winch plate PN 13910 or 11310)

#### **ROCK CRAWLER REAR BUMPER** (will not accept tire carrier)

61857 '97-06 TJ

61857 '87-95 YJ

61860 '76-86 CI

# **ROCK CRAWLER BUMPER FOR TIRE CARRIER**

(designed to accept tire carrier)

74300 '07-17 JK

65509 '87-95 YI

65508 '97-06 TJ

62947 '76-86 CJ7

TIRE CARRIER (carrier only – bumper sold separately)

**63253** (For use with PN 62947)

**64337** (For use with PN 65508, PN 65509)

**74299** (For use with PN 74300)

# WINCH MOUNTING PLATES FOR JEEP VEHICLES

# For Use With Rock Crawler Or Factory Bumper

Jeep owners have multiple options for mounting a WARN winch on a Jeep JL, JK, TJ, YJ, or CJ. This includes mounting plates that pair with stock bumpers, WARN bumpers with separate mounting plates, and full-on winch bumpers with integrated mounting plates and grille guard tubes. No matter which option you choose, you get product that's engineered to work with the extreme forces of winching, exceptional durability that's been designed and tested for life off road, and no-compromise quality that'll last for years.



#### GRILLE GUARD TUBE FOR JEEP TJ STOCK BUMPER

Black, powder-coated steel tube for the Jeep Wrangler TJ factory bumper. Accommodates all current WARN winches (except M8274-50).

Note: WARN winch plate is required





Winch mounting plate for JEEP TJ WRANGLER For mounting M8274-50 Winch

Winch mounting plate for JEEP TJ WRANGLER For all current WARN mid-frame winches, except M8274-50

Winch mounting plate for JEEP CJ WRANGLER For all current WARN midframe winches, except M8274-50

Winch mounting plate for JEEP YJ WRANGLER For all current WARN mid-frame winches, except M8274-50



SEE APPLICATION CHARTS IN THE BACK OF THE CATALOG FOR SPECIFIC PART NUMBERS.

# UNIVERSAL FLATBED WINCH MOUNTING PLATES

#### **FOOT DOWN WINCH MOUNT**

Kit includes winch mounting plate, solenoid mounting bracket and nuts and bolts kit. Pre-drilled to mount the ZEON, PowerPlant, 9.5cti, 9.5xp, XD9i, XD9, M8, and VR winches. 13942 Foot down winch mount kit 60368 Plate only

#### **FOOT FORWARD WINCH MOUNT**

Kit includes winch mounting plate with nuts and bolts kit. Pre-drilled to mount the ZEON, M12, 9.5xp, XD9, M8274-50, M8, and VR winches (not pictured).

11078 Foot forward winch mount kit (not pictured)

#### FOOT DOWN WINCH MOUNT FOR TRAILERS

Designed to be mounted to a trailer. The ends of the mounting plate are cut at an angle to accommodate the shape of a trailer tongue (other plates are square on the ends). Pre-drilled to mount the ZEON, 9.5cti, 9.5xp, XD9i, XD9, M8, VR, and the WARN 1700 and 4700 winches. Kit includes mounting plate and filler plate (filler plate is designed to mount WARN utility winch fairlead).

63885 Foot down winch mount kit 68782 Filler plate only



# WARN BODY ARMOR FOR JEEP VEHICLES

#### **Built To Absorb Whatever Nature Dishes Out**



Tube style rock sliders for the Wrangler JK

74580 '07-17 JK, two door

----

'07-17 JK, four door

#### WARN ROCK SLIDERS FOR THE JEEP WRANGLER

Take on the toughest trails with WARN Rock Sliders. These rugged parts are designed to guard against damage from rocks and boulders, keeping your vehicle looking and performing at its best. Thick steel construction and black powder-coated finish ensure durability and good looks. For the TJ, YJ, and CJ, the steel plate bolts right to the Jeep's body. For Wrangler JK tube-style sliders use support brackets to bolt to the frame/subframe. Mounting hardware is included.



Plate style rock sliders for the Wrangler TJ, YJ and CJ

69875 '04-05 TJ Unlimited 71500 '03-06 TJ 63002 '97-02 TJ 63003 '87-95 YJ 63004 '76-86 CJ7

#### WARN OIL PAN SKID PLATE FOR THE JEEP TJ WRANGLER

Bolt-on design with a frame attachment bracket that allows drive shaft travel. It also means easy conversion from a stock to lifted vehicle. Made from 1/8" 11-gauge steel and black powder-coated.

#### 65020 '97-03 Jeep TJ

(6-cylinder. Excludes Rubicon and Unlimited models)



# WARN STEERING BOX SKID PLATE FOR THE JEEP WRANGLER

Provides maximum protection and clearance. Large holes allow for debris clearance without sacrificing structural support. Made from 3/16" steel and black powder-coated.

64250 Jeep TJ '97-06 (includes Rubicon)



Bolts directly onto the frame using the existing factory attachment points. On the TJ model, the skid plate has a dropped center relief for proper fuel pump clearance and protection. Both plates feature drain holes to keep the plate free of debris. Durable black powder-coat finish fights off rust.

67820 Jeep TJ 66550 Jeep YJ

**60 MOUNTING SYSTEMS, BUMPERS, ARMOR** 



# SEMI HIDDEN KITS FOR TRUCKS AND SUVs

Mount Your Winch Behind A Low-Profile, High-Performance Steel Bumper









103210 2015-19 Chevy Colorado

102876 2005-11 Tacoma





#### **KEY FEATURES:**

• Fits all current WARN mid-frame winches (excluding M8274-50 and PowerPlant)

Easy install-no need to relocate the winch control pack

Built-in port for clutch lever access or lighting (except 3rd Gen Tacoma)

• Provides two recovery points for shackles

Low-profile 2" grille guard tube adds front-end protection

 Constructed of heavy-gauge steel with a durable black textured powder coated finish to protect against corrosion.

• Made in the USA



100044 2016-19 Tacoma

62 MOUNTING SYSTEMS, BUMPERS, ARMOR

# **WARN ROCK CRAWLER BUMPERS**

For the Ever-Popular 1989–95 Toyota 4WD Pickups



#### FRONT ROCK CRAWLER BUMPER

This bumper replaces the factory front bumper for increased off-road performance, durability, and style. These units showcase sloped vertical surfaces, which are tapered and welded. This is to maintain approach angles and not act like a plow in deep mud or snow. The bumper's sides continue around to match up with the vehicle's flares and style lines. Welded eyelets are ready for D-shackles and the winch mounting system is integrated and pull-tested for mid-frame winches up to 12,000 lbs. Made from 3/16" and 1/4" steel, and covered in a black powder-coated finish. Will mount the 9.5xp, XD9i, XD9, M8, and VR (does not fit ZEON). Not rated for tow-bar use.

68450 1992-95 4WD pickup (Excludes Tacoma)

68451 Grille Guard Tube (optional)

68450 1989-91 4WD pickup

68451 Grille Guard Tube (optional)

# **REAR ROCK CRAWLER BUMPER**

The WARN Rock Crawler Rear Bumper for the Toyota Pickup is designed with off-road performance in mind. The bumper sits high and tight, and is sloped to maintain approach angles and ground clearance. Welded eyelets will mount D-shackles, creating anchor points to increase your vehicle's recovery options.

These bumpers are built from 3/16" and 1/4" laser-cut steel, which is CNC formed, and robotically welded for excellent fit and durability. These units come finished in a black powder coating, and are compatible with factory and aftermarket rear receivers.

68490 1989-95 4WD pickup (Excludes Tacoma)





# FORD SUPER DUTY HIDDEN KIT

# Mount A WARN Winch, Maintain Factory Style

Some Ford Super Duty owners want the functionality of a winch, but without the winch visible on the front of the vehicle. For these folks, WARN offers the Hidden Kit Mounting System.

• Mount a WARN Heavy Weight series winch (M12, M15, 16.5ti)

 Uses factory frame holes while retaining the factory bumper

• The bumper extends out 8 inches

 Any gaps in the bumper are filled in Skirting Kit (sold separately)

 Winch's controls are accessed through the top of the bumper

Made in the USA



The WARN Hidden Kit extends the original equipment Ford bumper out 8 inches. Winch controls to are easily accessed through openings in the top of the bumper.

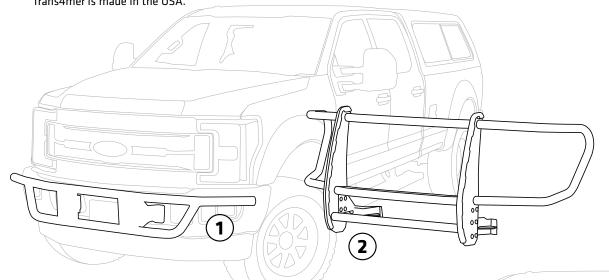
PN 98055 Hidden Kit – 2017-19 Ford Super Duty PN 98336 Skirting Kit for Hidden Kit, 2017-19 Ford Super Duty



# TRANS4MER GEN III SYSTEM

# **Designed For The Newest Generation Of Trucks**

The all-new Trans4mer III features extra welds and fewer bolts for a clean, easy install – no cutting, drilling or grinding. They're also easy to order, with kits that have no more than two part numbers. Constructed of heavy-gauge steel with a durable black powder coated finish to protect against corrosion, these kits work with all current WARN large and mid-frame winches. Trans4mer is made in the USA.



# FRONT END PROTECTION SYSTEM (NON-WINCH APPLICATIONS)

#### 1. BUMPER GUARD PUSH BAR SYSTEM

- Toughest push bar on the market featuring 2" welded tubes and steel reinforcement plates
- Enables mounting of lights on the top tube and to either side of the vertical reinforcement plate

#### 2. FULL GRILLE GUARD PUSH BAR SYSTEM

- Includes full grille guard and mounting bracket
- 2" tubes and cross members; one cross member includes welded tabs to mount lights
- Replaceable rubber trim adds protection and style

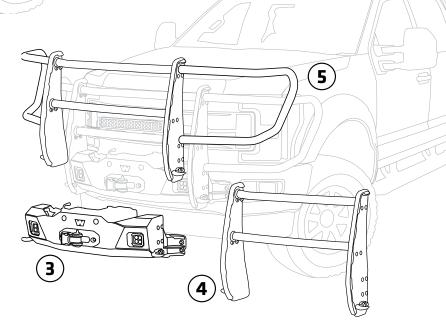
#### **WINCH MOUNTING SYSTEM**

#### 3. WINCH MOUNTING KIT

- Kit includes mounting brackets and winch carrier
- Two options to choose from—large or mid-frame winch mounting trays (large frame is available for HD trucks only)
- Includes J-hooks to assist with vehicle recovery
- Also includes provisions to mount lights

#### 4. BOLT-ON CENTER-ONLY TALL GRILLE GUARD

- Rugged protection for the OE bumper, winch, and vehicle grille
- Includes 2" tubular cross members; one with welded tabs to mount lights
- Replaceable rubber trim adds protection and style
- Requires winch mounting kit



#### 5. BOLT-ON FULL GRILLE GUARD BUNDLE

- Includes welded upgrights and headlamp guards
- Offers increased protection for the OE bumper, winch, vehicle grille, headlights, and fender
- Constructed with 2" tubes and cross members; welded tabs allow for mounting of lights
- Replaceable rubber trim adds protection and style

# Trans4mer Gen III Mid-frame winch mounting systems for 2017-19 Ford Super Duty

Fits ZEON, VR12, VR10, 9.5cti, 9.5xp, XD9, XD9i, M8, and VR8







# Trans4mer Gen III Large-frame winch mounting systems for 2017-19 Ford Super Duty

Fits 16.5ti, M15, M12, and M8274-50







# Trans4mer Gen III Front End Protection System for 2017-19 Super Duty

System is intended for front-end protection, not designed to mount a winch or handle heavy pulls







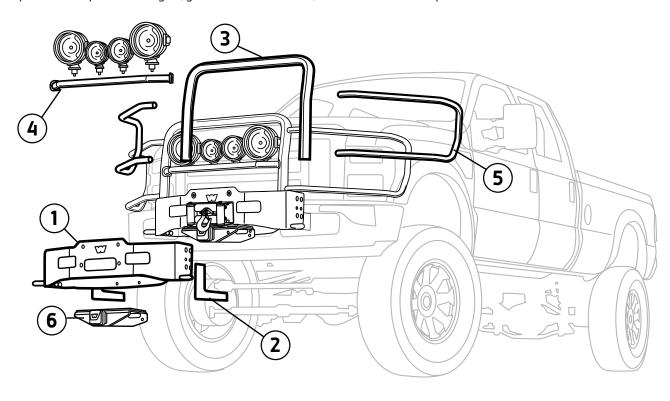
#### AVAILABLE FOR THE FORD RANGER, AND MORE.

Warn Industries is constantly developing new applications. If you dont't find your vehicle listed there, see the application charts in the back of this catalog. You may also check our website or call WARN Customer Service.

# TRANS4MER GEN II MOUNTING SYSTEM

# **Customize Your Mounting System With Optional Receiver, Lights And Guards**

The Gen II winch tray bolts directly to the frame for a strong, durable place to mount your WARN winch. Trans4mer Gen II also provides the option to add lights, guards and a universal-fit, front-end receiver for a portable winch.



# **GEN II TRANS4MER COMPONENTS:**

# 1) WINCH CARRIER (required)

- Fits mid-frame and large-frame winches
- Includes 2 tow hooks
- Available in black and stainless steel

# 2) MOUNTING BRACKET (required)

• Engineered to fit specific vehicles

# 3] GRILLE GUARD (optional)

- Engineered to fit specific vehicles
- Provides added protection for your grille
- Allows for mounting optional upgrades
- Available in black and stainless steel
- Available in short\* and tall sizes

\*Short sizes will not accommodate light bars or headlamp guards.

# 4) LIGHT BAR (optional)

- Bolts to grille guard, with 2 mounting options
- 2" tubular steel
- Available in black and stainless steel
- Can hold up to 4 lights

# 5) HEADLAMP GUARD (optional)

- Engineered to fit specific vehicles
- Bolts to grille guard
- 2" tubular steel
- Available in black and stainless steel

# 6) 2" RECEIVER (optional)

- Use with Warn multi-mount system or receiver shackle
- Universal fit
- Available in black only



Ford Super Duty equipped with WARN Gen II Trans4mer Mounting Kit, Grille Guard Tube (tall version), Headlamp Guards, and Light Bar



Ford F150, equipped with Gen II Trans4mer Mounting Kit and Grille Guard Tube (tall version)

Chevy Silverado HD equipped with WARN Gen II Trans4mer Mounting Kit, Grille Guard Tube (tall version), Headlamp Guards, and Light Bar



Ram HD equipped with WARN Gen II Trans4mer Mounting Kit, Grille Guard Tube (tall version), Headlamp Guards, and Light Bar



Ram HD, with Stainless Gen II Trans4mer winch carrier

70 MOUNTING SYSTEMS, BUMPERS, ARMOR

# CHOOSING CAPACITY The formula to select the minimum pulling capacity for a truck/ SUV winch is simple. Take the rig's GVWR (gross vehicle weight rating) and multiply it by 1.5. A vehicle with an 8,000 lb. GVWR would therefore need a minimum 12,000 lb. winch.

# TRANS4MER GEN I MOUNTING SYSTEM

# The Original, Engineered For Late Model Trucks And SUVs

The first generation Trans4mer® can be configured in several ways to match your needs. This system is engineered so the Grille Guard uprights bolt directly to the vehicle's frame, and the Winch Carrier then bolts to the Grille Guard uprights. All components are sold separately, so you can configure the system to meet your needs. Available for earlier-model full-size trucks and SUVs.



# **TRANS4MER GEN I COMPONENTS:**

# A) GRILLE GUARD (required)

- Vehicle specific
- Bolts directly to frame
- Base component for all other options.

# B) BRUSH AND HEADLIGHT GUARD (optional)

- Vehicle specific
- Bolts directly to grille guard
- 2" tubular steel
- Protects headlights and fenders

# C) WINCH CARRIER (optional)

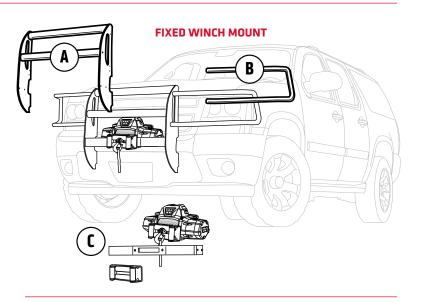
- Winch specific
- Fixed mount
- Bolts directly to grille guard
- Available for large or mid-frame winches

# E) FRONT RECEIVER BAR (optional)

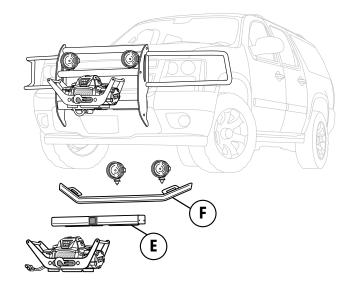
- Standard 2" front receiver
- Bolts directly to grille guard
- Fits portable winch carrier
- For mid-frame winches only

# F) MOUNTING BAR FOR LIGHTS (optional)

- Bolts directly to grille guard
- Welded mounting tabs



# PORTABLE WINCH MOUNT WITH LIGHT BAR



# **MULTI-MOUNT WINCH MOUNTING SYSTEM**

# Portable Configuration For Winching From The Front Or Rear

For those looking for added versatility with their winch, the WARN Multi-Mount system allows you to have a winch on the front or rear of the vehicle for maximum flexibility. Simply add the receiver to the front of the vehicle, and the Quick Connect wiring to the rear, and you're ready to go.





# **WARN FRONT RECEIVER**

Mount your portable winch to the front of your vehicle with the WARN 2" front receiver. Mounts directly on most vehicle frames without drilling. For part numbers, see application guide.

# WINCH CARRIER

Mount your WARN winch to this carrier for a portable winch configuration.

Pre-drilled to mount the ZEON 8 and 10, 9.5xp, XD9i, XD9, M8, VR8 and 10 winches.

Carrier kit includes Quick Connect wiring for front of vehicle (winch and rear wiring sold separately).

89990 ZEON winch carrier and wiring for front of vehicle. Winch sold separately.
26370 Winch carrier and wiring for front of vehicle. Winch sold separately.



# **QUICK CONNECT POWER ACCESSORIES**

A. 69847 Dust Cover (for Quick Connect plug)

B. 36080 Quick Connect and 28" (71cm) power lead. Connects to winch

C. 22680 Quick Connect plugs only, no power lead

D. 26405 Quick Connect and 7.5' (2.3m) power lead, for front mounting of portable winch

E. 26769 Quick Connect booster cable kit

# QUICK CONNECTOR WIRING KITS FOR REAR OF VEHICLE

32963 20' (6.1m) connection for rear of vehicle. Includes Power Interrupt kit and dust cover

32966 24' (7.3m) connection for rear of vehicle. Includes Power Interrupt kit and dust cover



# **PORTABLE WINCH KITS**

# **Complete Kits, Ready to Winch**



104179 ZEON 10-S Multi-Mount. 10,000 lbs. (4536 kg) capacity with Spydura synthetic rope and polished aluminum hawse fairlead. Kits include winch, remote control, winch carrier, 7.5' power lead with Quick Connect plug for front of vehicle and hawse fairlead.



104183 XD9i Multi-Mount. 9,000 lbs. (4082) capacity with steel rope and hawse fairlead.







2017 Ford F250



# Innovative paint protection and premium style for late-model trucks

For buyers looking to add innovative paint protection and premium style to their pickup trucks, look no further than WARN 4X Flares. Precision molded from durable multi-layer ABS Senosan® plastic and wearing two coats of OEM-grade satin black paint for excellent UV

protection, these flares have a perfect fit and offer a great look. These flares also add an extra line of defense from mud and dirt, thanks to an integrated mud flap. And, with Super Bolt® technology, these innovative flares adhere directly to the body to eliminate vibration and paint damage—no drilling required.\* Preinstalled rubber edging allows for quick and easy installation onto the vehicle.

- Multi-layer Austrian ABS
   Senosan plastic construction
   for outstanding durability
- Double coating of OEMapproved satin black paint for excellent UV protection and great looks. Fully paintable for a custom look
- Advanced aerodynamic design stops rocks and road debris from chipping the vehicle's paint
- Designed to flow with the vehicle's original styling and lines
- Patented Super Bolt technology adheres to any smooth surface. Provides mechanical fixation to body preventing vibration and paint damage
- Integrated anti-splash mudflap widens at flare's bottom adding additional protection from road debris
- Rubber edging preinstalled for quick and easy attachment to the vehicle
- Sold as a set of four
  - See app chart for part numbers

























76 MOUNTING SYSTEMS, BUMPERS, ARMOR 77





# **EPIC SIDEWINDER**

# REPLACES HOOK AND SHACKLE FOR FAST, EASY, MORE DIRECT LINKAGE TO RECOVERY POINTS.

When you need to take a challenge head on, rely on the all new Epic Sidewinder. Built with an ultra-durable forged aluminum body and forged steel pins, this direct-connect rigging system is easy and fast to set, giving you the ultimate in secure anchor-point attachments. When you find yourself in a tough spot, you can find your way out of it with the Sidewinder.

- Replaces winch's hook and shackle to provide faster, easier, more direct link to recovery point and rigging accessories
- Quickly attaches to most bumper recovery points, D-ring shackles, recovery straps, rope extensions, and soft shackles
- Directly attaches to bumper D-ring mount tabs with at least 1-3/8" clearance from face to center hole
- Corrosion, impact, salt, weather, and UV-resistant for long-lasting good looks
- Body made from ultra-durable forged 6061-T6 billet aluminum; screw pin is forged steel
- Optional polyurethane isolator prevents debris from damaging pin shaft and is available in black or red.





Sidewinder is designed to nest securely against fairlead when not in use for a clean look.

# OLD SYSTEM

 Thimble-type shackle mounts typically require three pieces of gear when anchoring to the bumper.



**NEW SYSTEM** 

 Sidewinder directly attaches to most bumper D-ring mount tabs.

One piece of gear with built-in shackle.

Gunmetal **100635** 



Black **100770** 



Isolator (black) 102050 Isolator (red) 101550 Sold separately

# **EPIC HYPERLINK**

# MULTIPURPOSE DUAL-PIN SHACKLE FOR FASTER, EASIER RIGGING.

The all new Epic Hyperlink™ is a shackle reimagined the WARN way—tough, versatile, and with no detail overlooked. A forged aluminum body with two forged steel pins give it unmatched strength. And an intelligent design allows it to quickly and easily connect to other recovery accessories. While some shackles tie you down, the Hyperlink is engineered to help set you free.

- Unique multipurpose dual-pin shackle allows for direct attachment to other recovery accessories for fast, easy rigging
- Quickly attaches to most hooks, straps, snatch blocks, rope extensions, shackle mount links and thimbles, shackles, and soft shackles
- Directly attaches to bumper D-ring mount tabs with at least 1-3/8" clearance from face to center hole
- Body made from ultra-durable forged 6061-T6 billet aluminum; screw pin is forged steel
- Compatible with winches up to 18,000 lbs. (36,000 lb. working load limit); minimum 72,000 lb. ultimate breaking strength
- Available in polished or type III hard-anodized black or gunmetal corrosion-resistant finishes
- · Hyperlink is sold individually







Gunmetal **100625** 

Optional polyurethane isolator (sold separately) protects your bumper's finish by preventing direct contact with Hyperlink and prevents debris from damaging pin shaft. Available in black or red. Sold in pairs.

Isolator (red) 102045 Isolator (black) 102120





Hyperlink direct-connection to thimble-type rope attachment. No need for additional shackles.



Hyperlink direct-connection to snatch block and dual loops of anchor strap.

# **HAWSE FAIRLEADS**

Add durability and rugged style to your WARN winch with our new Epic and Premium fairleads. These forged, 6061-T6 billet aluminum fairleads are bold and built to last. Also available in standard-duty cast iron and polished aluminum for select winches.

# **EPIC FAIRLEADS**

- Available in 1"and 1.5" thicknesses to fit a variety of bumpers and mounting systems
- Corrosion, impact, salt, weather, and UV-resistant for long-lasting good looks
- Large radius opening minimizes rope wear
- Styling matches other WARN Epic accessories
- Available in polished aluminum or type III hard-anodized black and gunmetal finishes

Epic 1.0 Fairlead—Gunmetal 100650

Epic 1.0 Fairlead—Black 100655

Epic 1.0 Fairlead—Polished 100660

Epic 1.5 Fairlead—Gunmetal 100725

Epic 1.5 Fairlead—Black 100730

Epic 1.5 Fairlead—Polished 100735



# PREMIUM FAIRLEADS

- Forged billet 6061 T6 Billet aluminum
- Corrosion, impact, salt, weather, and UV-resistant for long-lasting good looks
- Large radius opening minimizes rope wear
- Available in 1" thickness polished aluminum or type III hard-anodized black finishes

Premium Fairlead - Black 100333 Premium Fairlead - Polished 100334



# STANDARD AND REPLACEMENT FAIRLEADS

- Black fairleads are made of rugged cast iron and are for winches with a 6,000 lbs capacity or higher, designed for wire or synthetic rope
- Polished-aluminum fairleads are for synthetic rope only, designed to minimize the possibility of fraying



Cast-iron hawse fairlead (for synthetic or steel) 97900



Polished aluminum hawse fairlead replacement for 9.0Rc (synthetic only) 73852



# **SHACKLES**

Shackles are a key component to winching and are used for connecting the looped ends of cables, straps and snatch blocks.

# **EPIC SHACKLE**

Made of forged steel with an e-coat and powder coat finish for enhanced resistance to abrasion and corrosion.

3/4" [20 mm] with 7/8" [22 mm] pin diameter. 18,000 lbs. [8165 kg] capacity 92093



# STANDARD SHACKLE

Rugged and made to last a lifetime with a threaded pin for easy removal.

3/4" [20 mm] with 7/8" [22 mm] pin diameter. 18,000 lbs. [8165 kg] capacity 88999



# RECEIVER SHACKLE BRACKET

Turns any standard, 2" (15.9 mm) class III hitch receiver into a reliable recovery point. Hitch pin and clip not included, but sold separately if needed.

Receiver shackle bracket 29312

Hitch pin and clip for class III receiver. 5/8" (15.9 mm) in diameter 63063



# SPYDURA NIGHTLINE SOFT SHACKLE

Our soft shackles are made with flexible, heavy-duty UHMWPE (ultra-high-molecular-weight polyethylene) fibers and are lightweight, easy to pack, and easy to use.

- 1/2" Soft Shackle
- Dual color weave with a light-activated reflective strand for enhanced visibility
- 36,000 lbs. minimum breaking strength

102559



# SPYDURA SOFT SHACKLE

Our soft shackles are made with flexible, heavy-duty UHMWPE (ultra-high-molecular-weight polyethylene) fibers and are lightweight, easy to pack, and easy to use.

- 3/8" Soft Shackle
- 25,110 lbs. minimum breaking strength

102556



# **ROLLER FAIRLEAD**

Reduces wire rope wear, especially on pulls at severe angles. Zinc plated finish.

For winches over 6,000 lbs. (2722 kg) capacity (except M15 and 16.5ti) 5742

For M15 and 16.5ti winches, includes black powder coated frame 69394



# **FAIRLEAD COVER**

Roller fairlead covers are made of high-strength ABS co-laminate and attach easily to a roller fairlead.

Fits the Trans4mer and Jeep mounting kits 60390

Fits the WARN Hidden Kit (Sierra & Super Duty) 25580



# TOW HOOKS

Secured properly to your vehicle's frame, tow hooks provide an attachment point for wire hooks, straps and chains, increasing your recovery options. Mounting hardware is included. Rated to 8,000 lbs. (3,629 kgs) capacity. Sold individually.

Black **13230** 

Chrome **13200** 



# WINCH HOOKS

They are designed for hooking and pulling loads when attached to the end of a rope and are equipped with a safety latch, or gate, to prevent the disengagement of the wire or synthetic rope when attached to a load.

# **STANDARD WINCH HOOK**

This rugged, standard-duty steel hook is is ideal for standard-capacity winches and recreational offroaders of all types. 98426



# **HOOK STRAP**

A hook strap is essential for proper handling of the hook. Use it to easily unspool the rope and to help keep your fingers away from the fairlead during re-spooling. Always wear gloves. 69645

# **EPIC WINCH HOOK**

Made with forged steel, this ultra-rugged hook is E-coat/powder coated for maximum protection against wear and abrasion and features a beefier gate, a deeper-than-standard throat [can handle larger shackles] and a built-in bottle opener that will never be misplaced.

For 18,000 lb. (8165 kg) capacity winches and under **92091** 

For 12,000 lb. (5443 kg)capacity winches and under 92090

For 5,000 lb. (2268 kg)capacity winches and under 92089



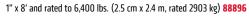
# TREE TRUNK PROTECTORS

When you're stuck and need to use a tree as an anchor point, use a WARN tree trunk protector. These rigging straps are designed to protect trees against permanent damage that chains and rope can cause. Use these rugged, nylon straps along with a shackle to securely connect your winch rope to a wide variety of anchor points. A red warning marker encased in the webbing indicates damage and/or excessive wear.



4" x 8' and rated to 30,000 lbs. (10 cm x 2.4 m, rated 13,608 kg) **88995** 

2" x 8' and rated to 14,400 lbs. (5 cm x 2.4 m, rated 6532 kg) 88897





# **EPIC TREE TRUNK PROTECTORS**

Featuring forged steel ring connectors that are e-coated for durability

4" x 8' and rated to 30,000 lbs. (10 cm x 2.4 m, rated 13,608 kg) 92096

2" x 8' and rated to 14,400 lbs. (5 cm x 2.4 m, rated 6532 kg) **92095** 

1" x 8' and rated to 7,200 lbs. (2.5 cm x 2.4 m, rated 3266 kg) 92094

# **RECOVERY STRAPS**

Use a recovery strap to "snatch" or pull out a stuck vehicle. Nylon webbing absorbs the shock of heavy pulls, while the elastic rebound energy aids in quick recovery. Constructed of tough, high quality nylon webbing. Red warning marker encased in the strap indicates damaged webbing. End loops are reinforced with abrasion-resistant wear pads. Note: you should never use a recovery strap in a winching operation. For winching operations use a tree trunk protector strap or choker chain.

# **PREMIUM RECOVERY STRAPS**

Featuring an 18-inch (45.7 cm), nylon, sliding sleeve to help prevent excessive wear cause by sharp or rough objects and surfaces.

 $3" \times 30"$  and rated to 21,600 lbs. (8 cm x 9 m, rated to 9797 kg) 88924

2" x 30' and rated to 14,400 lbs. (5 cm x 9 m, rated to 6532 kg) 88922



## marker is encas in the strap to indicate damag webbing

# STANDARD RECOVERY STRAPS

3" x 30' and rated to 21,600 lbs. (8 cm x 9 m, rated to 9797 kg) 88913

2" x 30' and rated to 14,400 lbs. (5 cm x 9 m, rated to 6532 kg) **88911** - not pictured





# **SNATCH BLOCKS**

When used properly, snatch blocks can double the pulling power of your winch or change your pulling direction to avoid damaging the winch rope. Snatch blocks also reduce amp draw and winch overheating.

# **EPIC SNATCH BLOCKS**

Featuring durable forged construction, these blocks feature a grease port for a long service life, and are e-coated for enhanced resistance to abrasion and corrosion.

For winch capacities up to 18,000 lbs. (8165 kg) **93195** 

For winch capacities up to 12,000 lbs. (5443 kg) **92188** 



# **HEAVY DUTY SNATCH BLOCKS**

 $\label{powder-coated} \mbox{Featuring a grease ports and powder-coated steel}.$ 

For winch capacities up to 16,500 lbs. (7484 kg) with 7/16" (11 mm) wire rope **63490** 

For winch capacities up to 12,000 lbs. (5443 kg) with 3/8" (9.5 mm) wire rope 15640

# STANDARD SNATCH BLOCK

Standard steel with grease port.

For winch capacities up to 10,000 lbs. (4536 kg) with 5/16" (8 mm) wire rope **88899** 



# RECOVERY / ACCESSORY KITS

# Maximize the Capability of Your Winch with Essential Gear and Accessories

Recovery kits are a must-have item whenever you use a winch. You need special gloves to protect your palms, straps that wrap around anchor points, snatch blocks that can increase your pulling power, and shackles to connect it all together. It's all about going prepared, and these recovery kits are key to helping yourself, or others, get out of a jam when far from civilization.

**EPIC RECOVERY KIT-MEDIUM DUTY** For Winch Capacities Up To 12,000 lbs. (5443 kg)

# **97565** Includes:

• Forged 3/4" (20mm) Epic shackles (2) with an e-coat/powder coat finish. For use with 18,000 lbs. (8165 kg) capacity winches and under

• Epic tree trunk protector featuring forged loops with an e-coat/powder coat finish. 2" x 8' rated to 14,400 lbs (5 cm x 2.4 m rated to 6532 kg)

· Epic snatch block with grease port and an e-coat/powder coat finish. For use with 12,000 lbs. (5443 kg) capacity winches and under

- Premium recovery strap, 2" x 30' and rated to 14,000 lbs. (5 cm x 9.1 m, rated to 6532 kg)
- · Winching gloves with synthetic leather and Kevlar® on the palms
- Rugged, modular Epic backpack is designed for the secure, hands-free carrying of the entire kit. This versatile pack is also sold separately 95510



Backpack carrying case is made from ballistic material for maximum durability

# hold the kit's components.

Modular interior is designed to securely

# **EPIC RECOVERY KIT—HEAVY DUTY** For Winch Capacities Up To 18,000 lbs. (8165 kg)

# **97570** Includes:

- Forged 3/4" (20mm) Epic shackles (2) with an e-coat/powder coat finish. For use with 18,000 lbs. (8165 kg) capacity winches and under
- Epic tree trunk protector featuring forged loops with an e-coat/powder coat finish. 4" x 8' rated to 30,000 lbs (10 cm x 2.4 m rated to 13,608 kg)
- Epic snatch block with grease port and an e-coat/powder coat finish For use with 18,000 lbs. (8165 kg) capacity winches and under
- Premium recovery strap, 3" x 30' and rated to 21,600 lbs. (7.6 cm x 9.1 m, rated to 9798 kg)
- Winching gloves with synthetic leather and Kevlar® on the palms
- Rugged, modular Epic backpack is designed for the secure, hands-free carrying of the entire kit. This versatile pack is also sold separately 95510

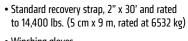


# MEDIUM DUTY ACCESSORY KIT

For Winch Capacities Up To 10,000 lbs. (4536 kg)

# 88900 Includes:

- 3/4" (20mm) D-shackles (2)
- Tree trunk protector, 2" x 8' and rated to 14,400 lbs. (5 cm x 2.4 m, rated to 6532 kg)
- 20,000 lbs. (9072 kg) maximum-capacity snatch block with grease port



· Winching gloves

• Durable, modular duffle with shoulder strap and grab handles is easy to pack, easy to carry





# **MEDIUM DUTY ACCESSORY KIT**

For Winch Capacities Up To 10,000 lbs. (4536 kg)

# **62858** Includes:

- 3/4" (20mm) D-shackles (2)
- Tree trunk protector, 4" x 8' and rated to 30,000 lbs. (10 cm x 2.4 m,
- 20,000 lbs. (9072 kg) maximum-capacity snatch block with grease port
- Standard recovery strap, 3" x 30' and rated to 21,600 lbs. (8 cm x 9 m, rated at 9797 kg)
- Winching gloves
- Soft, top-loading camouflage nylon bag with grab handles is easy to pack, easy to stash. This storage bag is also sold separately 29491



# **HEAVY DUTY ACCESSORY KIT** For Winch Capacities Up To 12,000 lbs. (5443 kg)

# **29460** Includes:

- 3/4" (20mm) clevis D-shackle (1)
- Tree trunk protector, 4" x 8' and rated to 30,000 lbs. (10 cm x 2.4 m, rated to 13608 kg)
- 24,000 lbs. (10886 kg) heavy-duty snatch block with grease port
- Recovery strap, 3" x 30' and rated to 21,600 lbs. (8 cm x 9 m, rated at 9797 kg)
- Winching gloves
- Soft, top-loading camouflage nylon bag with grab handles is easy to pack, easy to stash. This storage bag is also sold separately 29491



# **WIRELESS WINCH CONTROL SYSTEM**

The WARN Wireless Control System lets you remotely control your WARN winch from up to 50' (15.2m) away. The new system is plug-and-play: It simply plugs in where you'd normally attach your corded remote-no wiring, no hassle. Weatherproof transmitter has two large buttons making it easy to operate, even while wearing gloves.

- Two-color LED provides clear operator feedback
- Control your winch from up to 50' (15.2m) away
- Easy plug-and-play installation
- Sealed for protection against the elements
- Activation sequence guards against accidental power-ups
- Kit includes wireless transmitter, receiver, holster, lanyard and mounting hardware



For truck and utility Winches. Works with all five-wire truck and VR EVO winches (excludes 2000 DC Utility and ZEON Platinum winches) 90287



Receiver plugs in where you'd normally attach your corded remote



# **Winch Remote Control**

Remote control stands up to rough treatment offroad. Rubberized, ergonomic pistol-grip handle. Ultraweather/mud resistant thanks to improved sealing. Simple, intuitive operation. 12' (3.7m) lead. Compatible with previous generation of WARN truck winches.

Standard Remote (works with all current WARN Truck/SUV winches, except ZEON Platinum, PowerPlant, 9.5ti,16.5ti and VR EVO) **83665** 

Remote for PowerPlant **83653** Remote for 9.5cti, and 16.5ti **83658** Remote kit for VR EVO **104218** 

# Advanced Wireless Control Window Mount

FOR ZEON PLATINUM WINCHES

Mount the wireless remote to your windshield, or other smooth, flat, non-porus surface.

94437

# Advanced Wireless Winch Control

FOR ZEON PLATINUM WINCHES

Replacement control for ZEON Platinum winches (not compatible with other winches).

93043

# **Control Pack Relocation Kit**

Certain bumpers have space constraints that require a low-profile winch configuration. All ZEON and ZEON Platinum winches have control packs that can be relocated with one of two relocation kits, a short and a long.

ZEON, Short kit (31") **89970**ZEON, Long kit (78") **89960**ZEON Platinum, Short kit (31") **89970**ZEON Platinum, Long kit (78") **92193** 

Additional Wiring For ZEON Platinum (optional)

Light harness kit (Short) 93373 Light harness kit (Long) 93375







# **Winch Rope Cover**

Customize your ZEON or ZEON Platinum winch's look and protect the winch rope with this durable cover.

Slotted design **87555** Solid design **89775** 





# **Control Pack Upgrade Kit**

For those looking to update and upgrade their existing WARN mid-frame winches, Warn Industries has released a Control Pack Upgrade Kit. This product allows owners of select WARN winches to add a new control pack and tie plate providing improved performance and enhanced styling. Features include:

- Updated waterproof control pack with ultra-reliable Albright contactor control
- Robust tie plate replaces tie bars for increased structural rigidity and durability
- Modern, tactical styling looks great on any vehicle
- Easy installation on Gen 1 VR, Tabor, Magnum, M8, XD9, 9.5xp, and M6000 winches









# SPYDURA NIGHTLINE SYNTHETIC ROPE

# For WARN Winches With Up To 12,000 lbs. [5443 kg] Pulling Capacity

Spydura Nightline Synthetic Rope features 3M light-activated reflective strands for high visibility and is constructed with an Ultra-High Molecular Weight Polyethylene [UHMWPE] material that provides tremendous tensile strength and abrasion resistance. This rope is made with a dual-color weave and is coated with a protective, high-temperature urethane.

- Strong abrasion-resistant UHMWPE construction with EVA coating to guard against heat
- Nomex heat sleeve protects rope's vital first layers
- Durable, heavy-duty gusseted rope thimble; includes forged hook

3/8" x 100' [9.5 mm x 30.5 m] diameter Spydura Nightline **102558** 3/8" x 80' [9.5 mm x 24.4 m] diameter Spydura Nightline **102560** 



# **Spydura Nightline Synthetic Rope Extension**

- Made with dual color weave with 3M light-activated reflective strands for high visibility
- Strong abrasion-resistant UHMWPE construction with EVA coating to guard against heat

3/8" x 50' (15.2 m x 9.5 mm) Spydura Nightline Extension 102557





# SPYDURA SYNTHETIC ROPE

# For WARN Winches With Up To 12,000 lbs. (5443 kg) Pulling Capacity

Spydura® Synthetic Rope is constructed with an ultra-high molecular weight polyethylene (UHMWPE) material that provides tremendous tensile strength and abrasion resistance, and is coated with a protective, high-temperature urethane.

3/8" (9.5mm) x 100' (30.5m) synthetic rope **87915** 3/8" (9.5mm) x 80' (24.4m) synthetic rope **88468** 



**Reinforced Thimble** 

# **Spydura Synthetic Rope Extension**

- Loops on both ends allowing you to easily extend the reach of your winch
- Reinforced "soft" eyes are rugged and easy to use
- Ballistic-nylon sliding sleeve provides protects against wear and abrasion

3/8" (9.5mm) x 25' (7.62m) **93118** 

3/8" (15.24m) x 50' (9.5mm) 93119



Protective Urethane Coating Shields against UV, dirt and debris, and helps prevent the rope from splitting and fraying

# SPYDURA PRO SYNTHETIC ROPE

# For WARN Winches With Up To 16,500 lbs. (7484 kg) Pulling Capacity

Spydura Pro synthetic rope is 38% stronger than standard Spydura, yet is still lightweight and easy to handle. Plus it has up to twice the breaking strength of the competition.

Made with a heat-treated fiber that delivers maximum tensile strength.

3/8" (9.5mm) X 100' (30.5m) Spydura Pro **96040** 

3/8" (9.5mm) X 80' (24.4m) Spydura Pro **93120** 

7/16" (11.1mm) x 100' (30.5m) Spydura Pro **91820** 





- Loops on both ends allow you to easily extend the reach of your winch.
- Reinforced "soft" eyes are rugged and easy to use.
- Ballistic-nylon sliding sleeve provides protects against wear and abrasion.
- Made with a heat treated fiber that delivers maximum tensile strength.

For Winches with 12,000 lb. (5443 kg) pull rating or less:

3/8" (9.5mm) x 25' (7.6m) **93121** 

3/8" (9.5mm) x 50' (15.2m) **93122** 

For Winches with 18,000 lb. (8165 kg) pull rating or less:

7/16" (11mm) x 25' (7.6m) **93325** 

7/16" (11mm) x 50' (15.2m) 93326







# **WARN WINCH DAMPER**

The WARN Winch Damper helps to prevent rope recoil in the event of a rope failure. While rope failure does not happen often, this damper will help the rope fall to the ground if such an event were to occur. Made from durable vinyl, the WARN Winch Damper also features a pocket for rigging accessories, a rubber-coated center section to prevent it from sliding down the line, and a reflective strip for increased visibility. The product also complies with 4WD competition damper regulations.

- Rubber-coated center section guards against sliding
- Durable vinyl construction
- Pocket for accessory storage
- Reflective strip for increased visibility
- Complies with 4WD competition damper requirements

91575



**REPLACEMENT ROPES:** 

					SYNTHETIC		
WINCH MODEL	WINCH PN	LENGTH	DIAMETER	WIRE	STANDARD DUTY	SPYDURA	SPYDURA Pro
9.5хр	68500	100' (30.4m)	5/16" (7.9mm)	38314			
9.5xp-s	87310	100' (30.4m)	3/8" (9.5mm)			87915	
9.5cti	97550	125' (38.1m)	5/16" (7.9mm)	38312			
9.5cti Multi-Mount	85760	125' (38.1m)	5/16" (7.9mm)	38312			
9.5cti-s	97600	100' (30.4m)	3/8" (9.5mm)			87915	
9.0Rc	71550	50' (15.2m)	3/8" (9.5mm)			71717	
16.5.ti	68801	90' (27.4m)	7/16" (11.1mm)	61950			
16.5ti-s	97740	80' (24.4m)	3/8" (9.5mm)				93120
Endurance 12.0	73010	80' (24m)	3/8" (9.5mm)	74313			
VR EVO 8	103250	94' (28.6m)	5/16" (7.9mm)	86514			
VR EVO 8-S	103251	90' (27.4m)	3/8" (9.5mm)		104232		
VR EVO 10	103252	80' (24.4m)	3/8" (9.5mm)	32403			
VR EVO 10-S	103253	90' (27.4m)	3/8" (9.5mm)		104232		
VR EVO 12	103254	80' (24.4m)	3/8" (9.5mm)	32403			
VR EVO 12-S	103255	90' (27.4m)	3/8" (9.5mm)		104232		
	38631 - 12V						
M8274-50	375832 - 24V	150' (45.7m)	5/16" (7.9mm)	38311			
M8	26502	100' (30.4m)	5/16" (7.9mm)	38314			
M8-s	87800	100' (30.4m)	3/8" (9.5mm)			87915	
M12	17801 - 12V 265072 - 24V	125' (38m)	3/8" (9.5mm)	38423			
M12-S	97720	100' (30.4m)	3/8" (9.5mm)			87915	
	47801 - 12V	001/27	7/45" /44	C40E0			
M15	478022 - 24V	90' (27m)	7/16" (11mm)	61950			02420
M15-S	97730	80' (24.4m)	3/8" (9.5mm)	20242			93120
PowerPlant 9.5	91800	125' (38.1m)	5/16" (7.9mm)	38312			
PowerPlant 12	91801	80' (24.3m)	3/8" (9.5mm)	74313			
VR8	96800	94' (28.6m)	5/16" (7.9mm)	86514	07703		
VR8-S	96805	90' (27.4m)	3/8" (9.5mm)		97782		
VR10	96810	80' (24.4m)	3/8" (9.5mm)	89213			
VR10-S	96815	90' (27.4m)	3/8" (9.5mm)		97782		
VR12	96820	80' (24.4m)	3/8" (9.5mm)	89213			
VR12-S	97035	90' (27.4m)	3/8" (9.5mm)		97782		
XD9000	28500	100' (30.4m)	5/16" (7.9mm)	38314			
XD9000i	27550	125' (38.1m)	5/16" (7.9mm)	38312			
XD9000i Portable	37441	125' (38.1m)	5/16" (7.9mm)	38312			
ZEON 8	88980	100' (30.4m)	5/16" (7.9mm)	89212			
ZEON 8 Multi-Mount	90260	100' (30.4m)	5/16" (7.9mm)	89212			
ZEON 8-S	89305	100' (30.4m)	3/8" (9.5mm)			87915	
ZEON 8-S Multi-Mount	90330	100' (30.4m)	3/8" (9.5mm)			87915	
ZEON 10	88990 - 12V 90665 - 24V	80' (24.4m)	3/8" (9.5mm)	89213			
ZEON 10 Multi-Mount	90340	80' (24.4m)	3/8" (9.5mm)	89213			
ZEON 10-S	89611	100' (30.4m)	3/8" (9.5mm)			87915	
ZEON 10-S Multi-Mount	90360	100' (30.4m)	3/8" (9.5mm)			87915	
7EON 12	89120 - 12V	80' (24.4m)		Q0212			
ZEON 12 ZEON 12-S	90666 - 24V	80' (24.4m) 80' (24.4m)	3/8" (9.5mm)	89213			02120
	95950	, ,	3/8" (9.5mm)	00242			93120
ZEON Platinum 10	92810	80' (24.4m)	3/8" (9.5mm)	89213		07015	
ZEON Platinum 10-S	92815	100' (30.4m)	3/8" (9.5mm)	00242		87915	
ZEON Platinum 12	92820	80' (24.4m)	3/8" (9.5mm)	89213			02420
ZEON Platinum 12-S	95960	80' (24.4m)	3/8" (9.5mm)				93120

# **Replacement Wire Rope**

Damaged wire rope must be replaced to safely operate any winch. Constructed of aircraft wire rope and galvanized to help resist corrosion. Includes swaged loop on one end, and wire rope terminal on the other.

Wire terminal

ROPE PART NUMBERS



# **Wire Rope Extension**

Galvanized aircraft wire rope with loop on both ends allows you to extend the reach of your winch.

5/16" x 50' (7.9mm x 15.2m) **25430** 3/8" x 75' (9.5mm x 22.9m) **25431** 



# **Winching Gloves**

These gloves are designed to help protect your hands from the sharp barbs and abrasion that may occur when handling winch rope. Mandatory equipment when working with winch rope.

- Durable synthetic leather with Kevlar reinforcement resists abrasion
- Extra reinforcements provide superior knuckle and fingertip protection
- Shock absorbing palm
- Terry cloth sweat wipe, neoprene wrist and pull strap, ID tag



# STEALTH SERIES WINCH COVERS

# Added protection for your WARN winch

The all-new fade-proof Stealth line of WARN winch covers are the ultimate way to protect your winch from the elements. Made from durable, premium materials, such as marine-grade vinyl, these covers fit right, are weather resistant.



ZEON, ZEON Platinum 102639



VR8, VR10, VR12 102642



M8, XD9, 9.5xp, VR8000, VR10000, VR12000 (Cover designed to fit these winches with control pack mounted in original location) 102641



# **KEY FEATURES:**



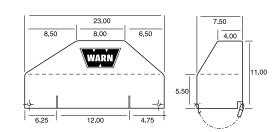


Stealth winch covers feature mesh backing for ventilation, a front flap that opens to allow access the winch drum, and a zipper that provides access to the clutch handle and remote socket.

# **SOFT WINCH COVERS**

WARN soft winch covers are made of durable nylon-backed vinyl, and hold securely with elastic bungee cord fasteners.





Fits 9.5cti, 9.5ti, XD9i, and winches mounted on the Trans4mer, Multi-Mount and Flatbed Mount 13917

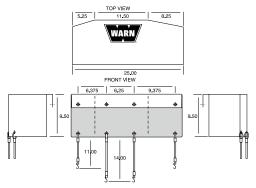
Fits 9.5xp, XD9, M8, (with control pack mounted behind winch motor), mounted on the Trans4mer, Multi-Mount and Flatbed Mount

# HARD COVER

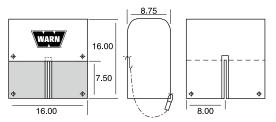
# For XD9i Winch

Made from high impact co-laminate. For XD9i winch with a roller fairlead, mounted on the Trans4mer system only **34035** 

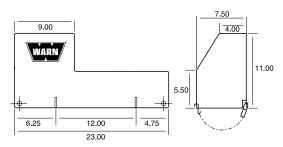




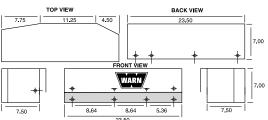
Fits the 16.5ti, M15 and M12 winches mounted on the Trans4mer, and Flatbed Mount **15639** 



Fits the M8274-50 and M8274-70 winch **8557** 

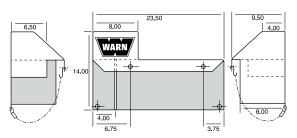


For the 9.5xp, XD9, and M8 winches, mounted the Trans4mer 13916



A SELECTION OF BUNGEE CORDS ARE INCLUDED

Fits 9.5ti and XD9i mounted on the Classic Bumper 18250



Fits 9.5xp, XD9, and M8 winches mounted on the Classic Bumper (when winch control pack is mounted behind the motor) 13918



# **EPIC TRAIL GEAR FOR YOU**

If you're heading out for a day, or staying out for weeks, then you'll need the new line of Epic Trail packs and bags featuring a modular design and MOLLE compatible PALS webbing that lets you easily customize the way you carry, and access, the things you need.

# **EPIC ROLL TOP BACKPACK**

- Rugged, 600D Cordura® nylon construction with heavy-duty vinyl base
- Contoured, adjustable shoulder and sternum straps
- Padded 15" laptop sleeve
- Security pockets inside and out with heavy duty YKK zippers
- Integrated MOLLE compatible PALS webbing for accessory attachment

# 102862



# EPIC TOOL ROLL **ORGANIZER**

- Rugged 600D Cordura® nylon construction
- Heavy duty weather resistant YKK zippers
- 2 small (7" x 4") zipped pockets
- 1 medium (14" x 4") zipped pocket
- 1 large (14" x 8") zipped pocket
- Top and back flat-zipped compartments
- Sewn-in, hook-and-loop patch allows for custom labeling
- Integrated D-rings and straps for secure attachment to nearly anything, including seat backs and headrests
- Carabiners and strapping keep the organizer rolled up and secure
- MOLLE compatible PALS webbing for accessory attachment

102858



- Rugged 600D Cordura® nylon construction with heavy-duty vinyl base for ultimate protection
- Dual compartment design with removable divider keeps smaller items separate, or can be converted to haul large items
- Integrated MOLLE compatible PALS webbing for accessory pouches and gear
- Rugged, double-weave handles for secure grabbing and tossing
- D-rings on the corners allow the duffle to be securely attached to storage racks
- Two accessory pouches included (small and medium)

102863



# **EPIC ROLL BAR BAGS**

- Available in two lengths, 14" and 24"
- Rugged, 600D Cordura® nylon construction with heavy-duty YKK zipper
- Cinch straps for easy attachment to nearly any roll bar
- Sewn-in, hook-and-loop patch allows for custom labeling
- Integrated MOLLE compatible PALS webbing for attachment to any compatible item





# **EPIC GEAR POUCH**

- Rugged 600D Cordura® nylon construction with heavy duty YKK zippers
- 7 internal pockets and elastic strapping keep items safe and secure
- Sewn-in, hook-and-loop patch allows for custom labeling
- Integrated MOLLE compatible PALS webbing can be attached to compatible gear
- Heavy duty nylon straps make for easy attachment to any utility hook



102 ACCESSORIES ACCESSORIES 103




# PREMIUM LOCKING HUBS FOR FORD SUPER DUTY TRUCKS 2005 AND NEWER

# The Super Duty Has Met Its Match

With heat-treated gears, and all-metal cap and dial, our premium locking hubs are designed to handle the stress that modified rigs with bigger tires can dish out. The corrosion-resistant stainless steel hardware will keep them looking good for years. These hubs are easy to instal, easy to turn and easy to maintain. They're just incredibly hard to break.

**95060** (Black) **95070** (Chrome)







# 28751 WARNI WARNI 39198

# PREMIUM MANUAL HUBS

This no-compromise premium hub is designed for the hardcore off-roader who demands high-performance parts.

The ZA Alloy dial on these premium hubs require a full 9/10ths of a turn to ensure positive engagement of the inner drive gear to the clutch ring. A thick, internal wave spring and heavy dial detents ensures that they stay engaged.

A rugged, all-metal build promises years of reliable service, a promise we back up with an industry-leading, limited lifetime warranty. Simply find your vehicle on the following page to locate the correct part number.

# STANDARD MANUAL HUBS

Warn standard hubs are the ideal choice for factory hub replacement, these are the same hubs that we have supplied to OEMs around the world and have many of the features found on our premium hubs, including a 4140 steel clutch ring, inner drive gear and a precision-cast hub body.

Standard hubs are available in three mount styles to fit most 4WD vehicles; Internal mount, external mount and flange mount. Simply find your vehicle on the following page to locate the correct part number.

4WD HUBS APPLICATIONS	Year	Cautionary     Footnotes	Spline Count	Standard Manual PN	Premium Manual PN	Spindle Nut Kit Std/Prem	HUB SI Std	ERVICE KIT Prem
CHEVROLET/GMC	1001	Toothotos	Oount	Munduirit	manuar i iv	Ota/110III	Ota	11011
Blazer, Jimmy, Suburban								
1/2 Ton Pickup								
3/4 Ton Pickup 3/4 Ton Pickup								
1 Ton Pickup								
Ton Pickup, V-Series Crew Cab								
Geo/Chevrolet Tracker	'89-00	J	26		34581			7309
DODGE/RAM								
1/2 Ton Pickup								
1/2 Ton Pickup & Ramcharger 1/2, 3/4 Ton Pickup & Ramcharger								
3/4 Ton Pickup	'9N-93		30	11690	38826	•	11714	2002
3/4 Ton Pickup								
l Ton Pickup								
FORD								
Bronco II, Ranger							39128	
xplorer								
Ranger								
3ronco								
/2 Ton Pickup								
8/4 Ton Pickup, Light Duty								
3/4 Ton Pickup, Heavy Duty								
3/4 Ton Pickup, Heavy Duty		H	30	11690	38826	32721	11714	1171
Ton Pickup	'78-97	H	30	11690	38826	32721	11714	1171
Super Duty (F-250/350; Excursion)								
Super Duty (F-250/350/450/550)								
Super Duty (F-250/350/450/550)	05-19	N	35	950/0				9508
NTERNATIONAL HARVESTER	164 70				20052			
ScoutScout II, Terra, Traveler								
1/2 Ton Pickup, Travelall								
1/2 Ton, 3/4 Ton Pickup								
SUZU								
Frooper II								
Rodeo	'91–99		17		61385			6169
EEP								
J, Universal, M38A1, Willys	'71 & Prior	Α	10		29062			730
CI, Universal (6 bolt)								
🗓, Universal Scrambler (5 bolt)								
eepster C101 Commando	'66-71		10		29062			730
eepster C104	'72-73		27		9062			730
Gladiator, Wagoneer, Pickup	'73 & Prior		10		29062			7301
Full size Wagoneer, Cherokee,  -10 Pickup, Commander	774 01	_	10	0700	20000		11007	2007
-20 Pickup, Commander	74-31 772-76	u	19	9/90	9072		1136/	730
-20 Pickup (Heavy axie)								
eep Station Wagon, Pickup	'65 & Prior		10		29062		11307	730
MAZDA								
Pickup	'94-97	E	27	29071		32720		
Vavajo								
VISSAN								
Pickup, Pathfinder								
Pickup, 4 cylinder								
Pickup (incl. Frontier), 4 cyl Pickup (incl. Frontier), Pathfinder, 6 cyl								
(terra								
SUZUKI								
Samurai, Sierra								
Sidekick, X-90, Vitara, Escudo								
ГОУОТА								
Pickup, Hilux, 4-Runner, with ADD andcruiser								
Pickup, Hilux, 4-Runner								
[100								
100, W/ADD								
/an, Previa								
Tacoma (w/factory man. hubs)								
Hilux Int'l with Torsion bar susp	′98-01	C			28761	29918		730
CUSTOM APPLICATIONS								
Dana 60 axle with 35 spline outer shafts (fro	nt only)		35		62672		l	1171

# FOOTNOTES:

- A Very early vehicles may require that the threaded axle end be cut off.
- B Will not fit '87-early '88 model vehicles, flange mount (Dealer item only. See Ford parts & service).
- C When replacing automatic hubs with manual hubs, you must also purchase Spindle Nut Conversion Kit #27988 for '83-'89 vehicles; Conversion Kit #32720 for '90-'97.
- D Very early '90 vehicles with 23 tooth axle spline require 1989 model hubs.
- E When replacing factory automatic hubs with manual hubs, you must also purchase Spindle Nut Conversion Kit #27988 for '83–'89 vehicles; Conversion Kit #32720 for
- F Will not fit vehicles with factory optional chrome
- G Vehicles with full-time 4WD will require a transfer case conversion kit.
- H When replacing automatic 3 hole cap screw hubs with manual hubs, you must purchase corresponding spindle nut conversion kit per application chart.
- I Hub Set includes Stud Kit (PN 38003).
- J Not for front axle
- K Will not fit factory dual wheel application.
- L International only; will not fit vehicle produced in North America.
- M Black finish
- N Chrome finish

106 4WD HUBS





# **WARN AXON**

# **Groundbreaking Technology Meets Unmatched Reliability**

With the all-new AXON™ lineup, WARN has taken winching to the next level by combining a powerful motor and first-of-its-kind digital contactor into one unit called a Motactor™. The WARN Motactor increases performance, drops installation time, and provides never-before-seen levels of performance and feedback to the user. Tech is nothing without durability, so we made AXON the most durable powersports winch ever. All-metal construction, IP68 waterproof sealing, and increased structural rigidity are made for extreme environments. It's smart, tough, and perfect for a wide range of powersports vehicles. Available in 3,500, 4,500, and 5,500 pulling capacities, with a choice of steel or Spydura® synthetic rope.

- Motactor (motor + digital contactor) dramatically simplifies winch installation—reducing install time by up to 50%
- · Advanced digital controls allow for monitoring of voltage, load, and motor temperature
- Built-in load limiter prevents damage from overloading winch
- All-metal, IP68 waterproof construction is exceptionally durable and keeps the elements out
- All-new modular controls allow for expandability
- Robust new clutch design based on legendary WARN 4WD hub lock know-how
- Limited lifetime warranty (mechanical), 3 year warranty (electrical)

# **AXON 55 Controls**

Includes rockerbar digital control switch and digital corded

# **AXON 45 Controls**

Includes rockerbar digital control switch and digital corded

**AXON 35 Controls** 

Includes rockerbar digital control switch with handlebar mount adaptor. (Remote sold separately)



# **AXON LINE-UP**

# 101155 AXON 55

50' of 1/4" steel rope, roller fairlead, Rockerbar digital control switch, and digital corded remote

# 101150 AXON 55-S

50' of 1/4" Spydura synthetic rope, Epic hawse fairlead, Rockerbar digital control switch, and digital corded remote

# 101145 AXON 45

50' of 1/4" steel rope, roller fairlead, Rockerbar digital control switch, and digital corded remote

# 101140 AXON 45-S

50' of 1/4" Spydura synthetic rope, Epic hawse fairlead, Rockerbar digital control switch, and digital corded remote

# 101240 AXON 45RC

Short drum design is optimized for mounting in the tight space required with some Side x Sides. 27' of 1/4" Spydura synthetic rope, Epic hawse fairlead, Rockerbar digital control switch, and digital corded remote

# 101135 AXON 35

50' of 7/32" steel rope, roller fairlead, Rockerbar digital control switch with handlebar mount

# 101130 AXON 35-S

50' of 3/16" Spydura synthetic rope, Epic hawse fairlead, Rockerbar digital control switch with handlebar mount adaptor









SPECIFICATIONS



# **AXON 55 AND 55-S**

# SPECIFICATIONS

Part number: 101155 (AXON 55), 101150 (AXON 55-S)

Rated line pull: 5,500 Lbs. (2495 kg) single-line

Motor: Motactor with 12V DC permanent magnet

Sealing: IP68-rated waterproof

Gear train: 3-stage planetary Fasteners: All stainless steel

**Rope:** AXON 55: 50' x 1/4" (15m x 6.3mm) steel,

AXON 55-S: 50' x 1/4" (15m x 6.3mm) Spydura synthetic

Hook: Black powder coat Fairlead: AXON 55: Roller,

AXON 55-S: Epic hawse fairlead

**Primary control:** Rockerbar digital control switch

Remote control: Digital corded remote

Brake: Mechanical brake

Mechanical Warranty: Limited lifetime

Electrical Warranty: 3 year

# **AXON 45 AND 45-S**

Part number: 101145 (AXON 45), 101140 (AXON 45-S)

Rated line pull: 4,500 Lbs. (2041 kg) single-line

Motor: Motactor with 12V DC permanent magnet

Sealing: IP68-rated waterproof

Gear train: 3-stage planetary Fasteners: All stainless steel

**Rope:** AXON 45: 50' x 1/4"(15m x 6.3mm) steel, AXON 45-S: 50' x 1/4" (15m x 6.3mm) Spydura synthetic

Hook: Black powder coat

Fairlead: AXON 45: Roller,

AXON 45-S: Epic hawse fairlead

**Primary control:** Rockerbar digital control switch

Remote control: Digital corded remote

Brake: Mechanical Brake

Electrical Warranty: 3 year

# **AXON 45RC (SHORT DRUM)**

# SPECIFICATIONS

Part number: 101240 (AXON 45RC)

Motor: Motactor with 12V DC permanent magnet

Sealing: IP68-rated waterproof

**Gear train:** 3-stage planetary

Hook: Black powder coat

**Primary control:** Rockerbar digital control switch

Remote control: Digital corded remote

Brake: Mechanical Brake

**Mechanical Warranty:** Limited lifetime

Mechanical Warranty: Limited lifetime

Rated line pull: 4,500 Lbs. (2041 kg) single-line

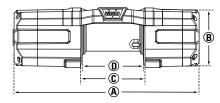
Fasteners: All stainless steel

Rope: AXON 45RC: 27' x 1/4"(8m x 6.3mm)

Spydura synthetic

Fairlead: AXON 45RC: Epic hawse fairlead

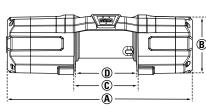
Electrical Warranty: 3 year



- **(A)** 15.0" (381.8mm) **(C)** 5.19" (132mm) **B** 4.82" (122.5mm)
  - **(1)** 5.02" (127.6mm)
- Mounting bolt pattern: 3.0" x 6.59" (76.2mm x 167.4mm)

# 12V DC PERFORMANCE SPECS (first layer)

Line Pull	Line Speed	Motor	Pull by layer:
Lbs. (kg)	Ft./min. (M/min.)	Current	layer/Lbs. (kg)
0	15.8 (4.8)	28 amps	1/5500 (2495)
500 (227)	13.4 (4.1)	49 amps	2/4582 (2078)
1000 (454)	11.5 (3.5)	71 amps	3/3926 (1781)
1500 (680)	10.0 (3.0)	92 amps	4/3434 (1558)
2000 (907)	8.8 (2.7)	114 amps	
2500 (1134)	8.0 (2.4)	135 amps	
3000 (1361)	7.3 (2.2)	155 amps	
3500 (1588)	6.8 (2.1)	176 amps	
4000 (1814)	6.3 (1.9)	196 amps	
4500 (2041)	5.9 (1.8)	216 amps	
5000 (2268)	5.4 (1.6)	235 amps	
5500 (2495)	4.8 (1.5)	254 amps	



- **(A)** 15.0" (381.8mm) **(B)** 4.82" (122.5mm)
- © 5.19" (132mm)

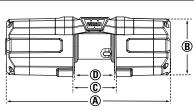
- **(1)** 5.02" (127.6mm)

12V DC PERFORMANCE SPECS (first layer)

Mounting bolt pattern: 3.0" x 6.59" (76.2mm x 167.4mm)

ine Pull	Line Speed	Motor	Pull by layer:
.bs. (kg)	Ft./min.	Current	layer/Lbs. (kg)
	(M/min.)		
)	16.3 (5.0)	33 amps	1/4500 (2041)
500 (227)	13.8 (4.2)	48 amps	2/3749 (1700)
000 (454)	11.8 (3.6)	68 amps	3/3212 (1457)
500 (680)	10.3 (3.1)	91 amps	4/2810 (1275)
2000 (907)	9.1 (2.8)	114 amps	
2500 (1134)	8.3 (2.5)	136 amps	
3000 (1361)	7.7 (2.4)	156 amps	
3500 (1588)	7.3 (2.2)	174 amps	
1000 (1814)	7.0 (2.1)	191 amps	
1500 (2041)	6.7 (2.0)	208 amps	

# DIMENSIONS



- (A) 13.31" (338.1mm) **B** 4.80" (122mm)
  - © 3.47" (88.3mm) (B) 3.30" (83.9mm)

Mounting bolt pattern: 3.0" x 4.87" (76.2mm x 123.7mm)

# 12V DC PERFORMANCE SPECS (first layer)

Line Pull	Line Speed	Motor	Pull by layer:
Lbs. (kg)	Ft./min.	Current	layer/Lbs. (kg)
	(M/min.)		
0	16.3 (5.0)	28 amps	1/4500 (2041)
500 (227)	14.0 (4.3)	49 amps	2/3696 (1676)
1000 (454)	12.1 (3.7)	69 amps	3/3135 (1422)
1500 (680)	10.7 (3.2)	88 amps	4/2722 (1235)
2000 (907)	9.6 (2.9)	108 amps	
2500 (1134)	8.8 (2.7)	126 amps	
3000 (1361)	8.2 (2.5)	145 amps	
3500 (1588)	7.9 (2.4)	163 amps	
4000 (1814)	7.7 (2.3)	181 amps	
4500 (2041)	7.5 (2.3)	198 amps	



# **AXON 35 AND 35-S**

# SPECIFICATIONS

Part number: 101135 (AXON 35),

101130 (AXON 35-S) Rated line pull: 3,500 Lbs. (1588 kg) single-line

Motor: Motactor with 12V DC permanent magnet

Sealing: IP68-rated waterproof Gear train: 3-stage planetary Fasteners: All stainless steel

**Rope:** AXON 35: 50' x 7/32"(15m x 6.3mm) steel, AXON 35-S: 50' x 3/16" (15m x 4.8mm) Spydura synthetic

Hook: Black powder coat Fairlead: AXON 35: Roller,

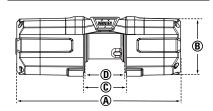
AXON 35-S: Epic hawse fairlead

**Primary control:** Rockerbar digital control switch

with handlebar mount adaptor Remote control: Sold separately

Brake: Mechanical Break

Mechanical Warranty: Limited lifetime Electrical Warranty: 3 year



- **(A)** 13.31" (338.1mm)
  - © 3.47" (88.3mm)
- **B** 4.80" (122mm) **(D)** 3.30" (83.9mm)

Mounting bolt pattern: 3.0" x 4.87" (76.2mm x 123.7mm)

# 12V DC PERFORMANCE SPECS (first layer)

Line Pull	Line Speed	Motor	Pull by layer:
Lbs. (kg)	Ft./min.	Current	layer/Lbs. (kg)
	(M/min.)		
0	20.2 (6.2)	35 amps	1/3500 (1588)
500 (227)	17.8 (5.4)	58 amps	2/2934 (1331)
1000 (454)	15.8 (4.8)	81 amps	3/2525 (1145)
1500 (680)	14.2 (4.3)	105 amps	4/2216 (1005)
2000 (907)	12.9 (3.9)	129 amps	5/1975 (896)
2500 (1134)	11.8 (3.6)	154 amps	
3000 (1361)	10.7 (3.2)	178 amps	
3500 (1588)	9.5 (2.9)	204 amps	







# **WARN VRX**

# **All-New Lineup Takes Performance And Value To Levels Never Before Seen In A Powersports Winch**

Whether you're on the job or on the trail, WARN VRX winches work as hard as you do thanks to all-metal construction, a new clutch based on the legendary WARN 4WD hublock design, an ultra-durable all-metal gear train, and full IP68 waterproof sealing to take on the elements. VRX is available in 2,500, 3,500, and 4,500 lb. capacities and is perfect for a variety of vehicles and any job-big or small.

- Full IP68-rated waterproof sealing keeps the elements out
- Durable all-metal construction
- Robust new clutch design based on 70+ years of WARN 4WD hub lock know-how
- Black powder-coated finish for corrosion resistance
- Load-holding brake for great control
- Smooth and reliable all-metal three-stage planetary gear train
- Limited lifetime warranty (mechanical), 3 year warranty (electrical)

# **VRX 45 Controls** Includes dash-mounted control switch and corded remote.

# **VRX 35 Controls**

Includes handlebar mini-rocker control switch. (Remote sold separately.)



# **VRX 25 Controls**

Includes handlebar mini-rocker control switch. (Remote sold separately.)



50' of 1/4" steel rope, roller fairlead, dashmounted control switch. and corded remote

# 101040 VRX 45-S

50' of 1/4" synthetic rope, cast aluminum hawse fairlead, dash-mounted control switch, and corded remote

# 101035 VRX 35

50' of 7/32" steel rope, roller fairlead, and handlebar mini-rocker switch

# 101030 VRX 35-S

50' of 3/16" synthetic rope, cast aluminum hawse fairlead, and handlebar mini-rocker switch

# 101025 VRX 25

50' of 3/16" steel rope, roller fairlead, and handlebar mini-rocker switch

# 101020 VRX 25-S

50' of 3/16" synthetic rope, cast aluminum hawse fairlead, and handlebar mini-rocker switch









SPECIFICATIONS



# **VRX 45 AND 45-S**

# SPECIFICATIONS

Part number: 101045 (VRX 45), 101040 (VRX 45-S)

Rated line pull: 4,500 Lbs. (2041 kg) single-line

Motor: 12V DC permanent magnet

Sealing: IP68-rated waterproof

Gear train: 3-stage planetary

Fasteners: All stainless steel

**Rope:** VRX 45: 50' x 1/4" (15m x 6.3mm) steel, VRX 45-S: 50' x 1/4" (15m x 6.3mm) synthetic

Hook: Zinc plated

Fairlead: VRX 45: Roller,

VRX 45-S: Cast aluminum hawse

Primary control: Dash-mounted rocker

Remote control: Corded remote

Brake: Mechanical Brake

Mechanical Warranty: Limited lifetime

Electrical Warranty: 3 year

# **VRX 35 AND 35-S**

Part number: 101035 (VRX 35),

101030 (VRX 35-S)

Rated line pull: 3,500 Lbs. (1588 kg) single-line

**Motor:** 12V DC permanent magnet

Sealing: IP68-rated waterproof

Gear train: 3-stage planetary

Fasteners: All stainless steel

**Rope:** VRX 35: 50' x 7/32" (15m x 5.5mm) steel, VRX 35-S: 50' x 3/16" (15m x 4.8mm) synthetic

Hook: Zinc plated

Fairlead: VRX 35: Roller,

VRX 35-S: Cast aluminum hawse

**Primary control:** Handlebar-mounted rocker switch

Remote control: Sold Separately

Brake: Mechanical Brake

Mechanical Warranty: Limited lifetime

Electrical Warranty: 3 year

# **VRX 25 AND 25-S**

SPECIFICATIONS

Part number: 101025 (VRX 25), 101020 (VRX 25-S)

Rated line pull: 2,500 Lbs. (1134 kg) single-line

Motor: 12V DC permanent magnet

Sealing: IP68-rated waterproof

Gear train: 3-stage planetary

Fasteners: All stainless steel

**Rope:** VRX 25: 50' x 3/16" (15m x 4.8mm) steel, VRX 25-S: 50' x 3/16" (15m x 4.8mm) synthetic

Hook: Zinc plated

Fairlead: VRX 25: Roller,

VRX 25-S: Cast aluminum hawse

Primary control: Handlebar-mounted rocker switch

Remote control: Sold Separately

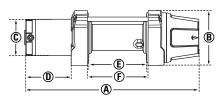
Brake: Mechanical Brake

Mechanical Warranty: Limited lifetime

Electrical Warranty: 3 year

**B** 4.74" (120.5mm)

© 3.07" (78 mm)

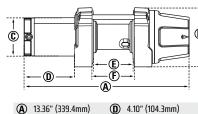


- (380.2mm)
  - ① 3.99" (101.4mm) **E** 5.02" (127.6mm)
- **B** 4.74" (120.5mm) © 3.15" (80 mm) **(F)** 5.19" (132mm)

Mounting bolt pattern: 3.0" x 6.59" (76.2mm x 167.4mm)

# 12V DC PERFORMANCE SPECS (first layer)

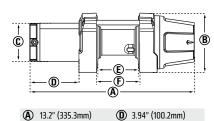
ine Pull	Line Speed	Motor	Pull by layer:
bs. (kg)	Ft./min.	Current	layer/Lbs. (kg)
	(M/min.)		
)	16.2 (4.9)	20 amps	1/4500 (2041)
500 (227)	14.1 (4.3)	44 amps	2/3749 (1700)
000 (454)	12.2 (3.7)	69 amps	3/3212 (1457)
500 (680)	10.5 (3.2)	94 amps	4/2810 (1275)
2000 (907)	9.0 (2.7)	119 amps	
2500 (1134)	7.7 (2.3)	145 amps	
3000 (1361)	6.5 (2.0)	171 amps	
3500 (1588)	5.6 (1.7)	198 amps	
1000 (1814)	4.9 (1.5)	225 amps	
1500 (2041)	4.3 (1.3)	252 amps	



- (339.4mm)
- **B** 4.74" (120.5mm) **©** 3.07" (78 mm)
- **(E)** 3.30" (83.9mm) **(F)** 3.48" (88.3mm)
- Mounting bolt pattern: 3.0" x 4.87" (76.2mm x 123.7mm)

# 12V DC PERFORMANCE SPECS (first layer)

Line Pull	Line Speed	Motor	Pull by layer:
Lbs. (kg)	Ft./min.	Current	layer/Lbs. (kg)
	(M/min.)		
0	15.8 (4.8)	20 amps	1/3500 (1588)
500 (227)	13.4 (4.1)	41 amps	2/2934 (1331)
1000 (454)	11.2 (3.4)	60 amps	3/2525 (1145)
1500 (680)	9.3 (2.8)	79 amps	4/2216 (1005)
2000 (907)	7.6 (2.3)	100 amps	5/1975 (896)
2500 (1134)	6.2 (1.9)	124 amps	
3000 (1361)	5.0 (1.5)	155 amps	
3500 (1588)	4.0 (1.2)	192 amps	



Mounting bolt pattern: 3.0" x 4.87" (76.2mm x 123.7mm)

**(E)** 3.30" (83.9mm)

**(F)** 3.48" (88.3mm)

# 12V DC PERFORMANCE SPECS (first layer)

Line Pull	Line Speed	Motor	Pull by layer:
Lbs. (kg)	Ft./min.	Current	layer/Lbs. (kg)
	(M/min.)		
0	17.5 (5.3)	20 amps	1/2500 (1134)
500 (227)	14.3 (4.3)	45 amps	2/2141 (971)
1000 (454)	12.0 (3.6)	71 amps	3/1872 (849)
1500 (680)	9.9 (3.0)	98 amps	4/1663 (754)
2000 (907)	8.0 (2.4)	128 amps	5/1496 (679)
2500 (1134)	6.8 (2.1)	159 amps	



# CHOOSING THE RIGHT WINCH: VRX VS. AXON

Whether it's a hard-working ATV or a dune-hopping Side x Side, different vehicles—and different tasks—require different winches. Warn offers its powersports winches in capacities ranging from 2,500 lbs. (1134 kg) all the way up to a massive 5,500 lbs. (2495 kg), with ultra-durable steel or lightweight, easy-to-handle synthetic rope.

But no matter which winch you choose, you'll get IP68-rated waterproofing to keep the water and elements out; all-metal construction for the ultimate in durability; a three-stage planetary gear train for smooth and reliable operation; and an easy-to-turn clutch dial based on decades of WARN 4WD hub-lock know-how.

# PRODUCT LINE COMPARISON

FEATURES	VRX	AXON
Available capacities (lbs.)	2,500, 3,500, 4,500	3,500, 4,500, 5,500
Suitable Vehicles	ATVs and 2 person Side x Sides	Large ATVs and 2 person and 4 person Side x Sides
Anchoring System	Through-drum technology	Through-drum technology
Motor Type	Standard-duty permanent magnet	WARN patented Motactor — integrated high-performance motor and contactor
Contactor	External, remotely mounted contactor	WARN patented Motactor — integrated high-performance motor and contactor
Remote Control	VRX 25 — handlebar switch VRX 35 — handlebar switch VRX 45 — dash rocker and wired remote	AXON 35 — Rockerbar digital control switch and handlebar mount adaptor AXON 45 — Rockerbar digital control switch and digital wired remote AXON 55 — Rockerbar digital control switch and digital wired remote
Performance Sensors	None	Actively monitors winch load, temperature, and vehicle battery condition
Clutch Mechanism	Hub-lock based, easy-grip, protected clutch design	Hub-lock based, easy-grip, protected clutch design
Synthetic Rope		Spydura synthetic rope
Hawse Fairlead	Cast aluminum hawse	Epic premium aluminum hawse
Brake system		Integrated compact spring brake
Winch structural bracing	Tie rods	Tie plate
Final point of assembly		WARN facility in Oregon, USA
Sealing	IP68	IP68
Corrosion resistance		408 hour salt spray
Fasteners	All stainless steel	All stainless steel
Warranty Mechanical		Limited lifetime
Warranty Electrical	3 years	3 years





# STEEL VS. SYNTHETIC WINCH ROPE.

WARN AXON and VRX winches are available with either steel rope or synthetic rope. But which one is right for you? Let's look at some of the features and benefits of both.

Steel rope is extremely durable, abrasion resistant, and is good for utility applications where the line may contact objects like stumps, rocks, and other things that rub against the rope. Of course it's still a good choice for vehicle recovery, and has been used for decades by enthusiasts and workers alike. However, steel rope is heavier and less flexible than synthetic line. Steel rope is less expensive than synthetic rope.

Synthetic rope is strong, lightweight, easy to handle, and it'll even float on water making it great for vehicle recovery. Synthetic rope is more prone to damage by abrasion, and requires the use of the included abrasion sleeve when the rope comes into contact with an object. Additionally, synthetic rope should be inspected regularly for ultraviolet (UV) wear and is more expensive than steel rope. However, it's a great choice for those who are looking to keep weight down, push the limits with their vehicle, and use the winch frequently.

# WINCH SPECIFICATIONS: AXON VS. VRX

	VRX 25 VRX 25-S	VRX 35 VRX 35-S	VRX 45 VRX 45-S	AXON 35 AXON 35-S	AXON 45 AXON 45-S AXON 45RC	AXON 55 AXON 55-S
Pulling Capacity	2,500 lbs	3,500 lbs	4,500 lbs	3,500 lbs	4,500 lbs	5,500 lbs
Finish	Semi-gloss black powdercoat	Semi-gloss black powdercoat	Semi-gloss black powdercoat	Satin black powder coat	Satin black powder coat	Satin black powder coat
Mechanical Warranty	Limited lifetime	Limited lifetime	Limited lifetime	Limited lifetime	Limited lifetime	Limited lifetime
Electrical Warranty	3 year	3 year	3 year	3 year	3 year	3 year
Weight	VRX 25 - 17.3 lbs VRX 25-S - 14.7 lbs	VRX 35 - 18.8 lbs VRX 35-S - 15.1 lbs	VRX 45 - 21.7 lbs VRX 45-S - 17.0 lbs	AXON 35 - 23.3 lbs AXON 35-S - 19.7 lbs	AXON 45 - 25.8 lbs AXON 45-S - 21.1 lbs AXON 45RC - 20.0 lbs	AXON 55 - 25.8 lbs AXON 55-S - 21.1 lbs
Winch Dimensions (WxDxH)	13.1" x 4.7" x 4.7"	13.4" x 4.7" x 4.7"	15.0" x 4.7" x 4.7"	13.3" x 4.6" x 4.8"	AXON 45, 45-5 - 15.0" x 4.6" x 4.8" AXON 45RC - 13.3" x 4.6" x 4.8"	15.0" x 4.6" x 4.8"
Mounting pattern	3.0" x 4.87"	3.0" x 4.87"	3.0" x 6.59"	3.0" x 4.87"	AXON 45, 45-5 - 3.0" x 6.59" AXON 45RC - 3.0" x 4.87"	3.0" x 6.59"
Rope type	VRX 25 - 3/16" x 50' wire VRX 25-5 - 3/16" x 50' synthetic rope	VRX 35 - 7/32" x 50' wire VRX 35-5 - 3/16" x 50' synthetic rope	VRX 45 - 1/4" x 50' wire VRX 45-S - 1/4" x 50' synthetic rope	AXON 35 - 7/32" x 50' wire AXON 35-S - 3/16" x 50' Spydura synthetic rope	AXON 45 - 1/4" x 50' wire AXON 45 - 5 - 1/4" x 50' Spydura synthetic rope AXON 45RC - 1/4" x 27' Spydura synthetic rope	AXON 55 - 1/4" x 50' wire AXON 55-5 - 1/4" x 50' Spydura synthetic rope
Winch Structural Bracing	Zinc plated tie-rods	Zinc plated tie-rods	Zinc plated tie-rods	Tie plate	Tie plate	Tie plate
Hook	Zinc plated	Zinc plated	Zinc plated	Black powder coat	Black powder coat	Black powder coat
Fairlead	VRX 25 - Roller VRX 25-S - Cast aluminum hawse	VRX 35 - Roller VRX 35-S - Cast aluminum hawse	VRX 45 - Roller VRX 45-S - Cast aluminum hawse	AXON 35 - Roller AXON 35-S - EPIC Pre- mium Hawse Fairlead	AXON 45 - Roller AXON 45-S, 45RC- EPIC Premium Hawse Fairlead	AXON 55 - Roller AXON 55-S - EPIC Pre- mium Hawse Fairlead
Clutch	Hub-lock based, easy-grip, recessed clutch design	Hub-lock based, easy-grip, recessed clutch design	Hub-lock based, easy-grip, recessed clutch design	Hub-lock based, easy-grip, recessed clutch design	Hub-lock based, easy- grip, recessed clutch	Hub-lock based, easy- grip, recessed clutch
Winch Controls	Handlebar mini-rocker	Handlebar mini-rocker	Dash-mounted rocker Wired remote	Rockerbar digital control switch and handlebar mount adaptor	Rockerbar digital control switch and digital wired remote	Rockerbar digital control switch and digital wired remote
Fasteners	All stainless steel	All stainless steel	All stainless steel	All stainless steel	All stainless steel	All stainless steel
Gears	Powdered metal	Powdered metal	Powdered metal with bushings	Powdered metal	Heat treated powdered metal with bushings	Heat treated powdered metal with bushings
Geartrain	3-stage planetary	3-stage planetary	3-stage planetary	3-stage planetary	3-stage planetary	3-stage planetary
Gear ratio	153:1	153:1	198:1	168:1	239:1	239:1
Brake	Integrated compact spring brake	Integrated compact spring brake	Integrated compact spring brake	Integrated compact spring brake	Integrated compact spring brake	Integrated compact spring brake
End housing	Die-cast aluminum	Die-cast aluminum	Die-cast aluminum	Die-cast aluminum	Die-cast aluminum	Die-cast aluminum
Durability	1100+ cycles	1100+ cycles	1100+ cycles	1100+ cycles	1100+ cycles	1100+ cycles
Corrosion resistance	240 hour salt spray	240 hour salt spray	240 hour salt spray	408 hour salt spray	408 hour salt spray	408 hour salt spray
Sealing	IP68	IP68	IP68	IP68	IP68	IP68
No Load Line Speed	17.5 ft/min	15.8 ft/min	16.2 ft/min	20.2 ft/min	16.3 ft/min	15.8 ft/min
Full Load Line Speed	6.8 ft/min	4.0 ft/min	4.3 ft/min	9.5 ft/min	AXON 45, 45-S - 6.7 ft/min AXON 45RC - 7.5 ft/min	4.8 ft/min
No Load Current Draw	20 A	20 A	20 A	35 A	AXON 45, 45-S - 33 A AXON 45RC - 28 A	28 A
Full Load Current Draw	159 A	192 A	252 A	204 A	AXON 45, 45-S - 208 A AXON 45RC - 198 A	254 A

120 POWERSPORTS 121

# **WINCH MOUNTING SYSTEMS**

# FOR ATVS AND SIDE X SIDES

WARN mounting systems are made to withstand the rigors of winching and the incredible forces that come with it. Plus, they have that just-right fit because they're designed and built with precision. Laser cut to the vehicle's exact dimensions, shaped on a computer controlled press brake, and robotically welded for consistent results. The application charts on page 163 showcases the most current, in-production vehicles.









2019 RZR XP TURBO S **101690** 



# **WARN BUMPERS**

# TRAIL PROTECTION AND A BOLD, CUSTOMIZED LOOK

Warn Bumpers are designed, engineered, and built tough because we know they'll be pushed to their limits. Made to fit your Side x Side and your lifestyle, these bumpers have the off-road durability you want and the rugged functionality you need. Made from ultrastrong steel and wrapped in a durable corrosion-resistant powder-coated finish, these bumpers not only stand up to 408 hour salt spray testing, but they'll stand up to the most extreme recovery duty, thanks to an integrated winch mount.

- Angled design sits high to maintain maximum ground clearance and approach angles
- Winch ready accepts the AXON and VRX models
- Integrated light port to mount auxiliary lights
- Welded recovery points ready for D-shackles
- Durable black textured powder coat over steel construction
- Bumper accommodates oversize tires
- Easy to install—Pre-drilled bolt holes and cutouts make it easy to mount a WARN winch, even after bumper install



2018 CAN-AM MAVERICK TRAIL 102506



2016-18 HONDA PIONEER 1000 **101700** 



2018 POLARIS RANGER **101708** 



# MULTI-MOUNT PORTABLE WINCH SYSTEM

# FOR ATVS AND SIDE X SIDES

If your ATV or Side x Side has a 11/4" or 2" Class I front or rear receiver, then the Multi-Mount carrier is a versatile way to mount a WARN® winch. Plus, it allows you to quickly remove the winch whenever vou want.

The Multi-Mount works by simply bolting a WARN winch to the carrier, installing the Quick Connect wiring kit, and inserting the carrier into the receiver.



# **HOW TO ORDER** You'll need three items:



# ATV WITH A 11/4" RECEIVER:

- 1. Choose a VRX 25 or VRX 35 winch.
- 2. Winch carrier designed to fit 11/4" receiver 70925
- 3. 50 amp Quick Connect wiring kit for both front and back of vehicle. Includes 20" winch lead, 48" front battery lead and 96" rear battery lead 70918

# SIDE X SIDE WITH A 11/4" RECEIVER:

- 1. Choose a VRX 25 or VRX 35 winch.
- 2. Winch carrier designed to fit 11/4" receiver 70925
- 3. 50 amp Quick Connect wiring kit for both front and back of vehicle. Includes 20" winch lead, 48" front battery lead, and 120" rear battery lead 70928

# **SIDE X SIDE WITH A 2" RECEIVER:**

- 1. Choose a VRX 45 winch.
- 2. Winch carrier designed to fit 2" receiver 70919
- 3. 175 amp Quick Connect wiring kit for both front and back of vehicle. Includes 20" winch lead, 48" front battery lead, and 120" rear battery lead 70920

# ATV A WITH 2" RECEIVER:

- 1. Choose a VRX 25 or VRX 35 winch.
- 2. Winch carrier designed to fit 2" receiver 70917
- 3. 50 amp Quick Connect wiring kit for both front and back of vehicle. Includes 20" winch lead, 48" front battery lead, and 120" rear battery lead 70928

# **MULTI-MOUNT ACCESSORIES** AND REPLACEMENT PARTS

**POWER LEADS WITH QUICK CONNECT PLUG** 

50 amp-for use with Powersports winches, 3500 lbs. capacity and less

20" winch lead 48" hattery lead 72886 96" battery lead 120" battery lead

Quick Connect plugs only 22681

175 amp-for use with Powersports winches 4,000 lbs. capacity and higher

28" winch lead 36080 48" battery lead 90" battery lead 120" battery lead

Quick Connect plugs only 22680

# Wiring Kit (for use with Powersports winches, 3500 lbs. capacity and less)

Designed for the Multi-Mount owner who wants to wire a second bike. Kit includes front and rear power leads with 50 amp Quick Connect plugs, remote control plug with wiring harness, electrical contactor, and installation wires.

# STEEL RECEIVER SHACKLE BRACKET

Utilizes a 11/4" Class I receiver as a recovery or pulling point.

(Includes bracket, hitch pin and shackle).

28884 (Shackle only) For 2" receivers use 29312



**Hitch Cover** For 2" receiver (black rubber). **Dust Caps For Quick Connect Plugs** 

60917 for 50 amp plugs. 69847 for 175 amp plugs.



# **EPIC HAWSE FAIRLEADS**

Constructed of forged billet aluminum with a hard anodized gunmetal finish. Designed with a large opening radius to help minimize rope wear. For use with synthetic rope only.

Epic Hawse Fairlead (short), replacement for AXON 35 and 45RC, upgrade for VRX 25 and 35, ProVantage 2500 and 3500, and Vantage 2000 and 3000 winch lines. 100967

Epic Hawse Fairlead (long), replacement for AXON 45 and 55, upgrade for VRX 45, ProVantage 4500, and Vantage 4000 winch lines. 100968



# REPLACEMENT HAWSE FAIRLEADS

Designed to be used with synthetic rope, and to decrease the possibility of fraying. Replacements available for VRX, ProVantage and Vantage powersports winches.

Replacement fairlead for Vantage 4000-S. Cast aluminum construction with durable black powdercoat finish, 7.37" wide, 94244

Replacement fairlead for Vantage 2000-S and 3000-S. Cast aluminum construction with durable black powdercoat finish. 6.25" wide. 94242

# **ROLLER FAIRLEAD**

Reduces excessive wear on your winch rope and aids in angled pulls



Replacement for VRX 25, and Vantage 2000 and 3000

Replacement for VRX 35 and AXON 35 100965

Replacement for VRX 45, AXON 45 and 55, Vantage 4000

Replacement for ProVantage 2500 and 3500 69373 Replacement for ProVantage 4500 82550

# REPLACEMENT ROPE FOR POWERSPORTS WINCHES

Strong, lightweight, and easy-to-handle synthetic, or durable long lasting steel winch rope. Available in a variety of lengths and diameters. Synthetic ropes include sliding wear sleeve.

		ROPE INFORMATION		ROPE PART	NUMBERS
WINCH MODEL	PART NUMBER	LENGTH	DIAMETER	WIRE	SYNTHETIC
ProVantage 2500	90250	50' (15.2m)	3/16" (4.8 mm)	60076	
ProVantage 2500-s	90251	50' (15.2m)	3/16" (4.8 mm)		73599
ProVantage 3500	90350	50' (15.2m)	3/16" (4.8 mm)	60076	
ProVantage 3500-s	90351	50' (15.2m)	3/16" (4.8 mm)		73599
ProVantage 4500	90450	55' (15.2m)	7/32" (5.6 mm)	68851	
ProVantage 4500-s	90451	55' (16.8m)	7/32" (5.6 mm)		77835
Vantage 2000	89020	50' (15.2m)	5/32" (3.9 mm)	89561	
Vantage 2000-s	89021	50' (15.2m)	5/32" (3.9 mm)		89563
Vantage 3000	89030	50' (15.2m)	3/16" (4.8 mm)	60076	
Vantage 3000-s	89031	50' (15.2m)	3/16" (4.8 mm)		73599
Vantage 4000	89040	55' (15.2m)	7/32" (5.6 mm)	68851	
Vantage 4000-s	89041	55' (16.8m)	7/32" (5.6mm)		77835
VRX 25	101025	50' (15.2m)	3/16" (4.8 mm)	60076	
VRX 25-S	101020	50' (15.2m)	3/16" (4.8 mm)		73599
VRX 35	101035	50' (15.2m)	7/32" (5.6 mm)	100972	
VRX 35-S	101030	50' (15.2m)	3/16" (4.8 mm)		73599
VRX 45	101045	50' (15.2m)	1/4" (6.35mm)	100973	
VRX 45-S	101040	50' (15.2m)	1/4" (6.35mm)		100975
AXON 35	101135	50' (15.2m)	7/32" (5.6 mm)	100972	
AXON 35-S	101130	50' (15.2m)	3/16" (4.8 mm)		73599
AXON 45	101145	50' (15.2m)	1/4" (6.35mm)	100973	
AXON 45-S	101140	50' (15.2m)	1/4" (6.35mm)		100975
AXON 45RC	101240	27' (8.23m)	1/4" (6.35mm)		100976
AXON 55	101155	50' (15.2m)	1/4" (6.35mm)	100973	
AXON 55-S	101150	50' (15.2m)	1/4" (6.35mm)		100975





SYNTHETIC ROPE EXTENSION

Includes lightweight 1/4" diameter rope, which

of distance. 4,000 lb. single line capacity.

# **SYNTHETIC ROPE CONVERSION KITS**


For use with WARN Powersports winches with aluminum drums. All kits include synthetic rope, rock guard sleeve and fairlead.

Epic Hawse Fairlead (short) and 50' of Spydura synthetic rope for AXON 35 and 45RC, upgrade for VRX 25 and 35, ProVantage 2500 and 3500, and Vantage 2000 and 3000 winch lines. 100969

Epic Hawse Fairlead (long) and 50' of Spydura synthetic rope for AXON 45 and 55, upgrade for VRX 45, ProVantage 4500, and Vantage 4000 winch lines. 100970

For ProVantage 2500 and 3500, Vantage 2000 and 3000. Includes 50' of 3/16" diam. rope with roller fairlead

**PN 77835** For ProVantage 4500, and Vantage 4000. Includes 50' of 7/32" diam, rope with roller fairlead



**POWERSPORTS 125** 124 POWERSPORTS

# **WARN EPIC ACCESSORIES**

Featuring a WARN-exclusive 12-stage coating process, utilizing e-coat and powder coatings, these market-leading accessories deliver visual appeal, improved impactresistance, and a longer wear cycle than standard winch accessories.

# EPIC TREE TRUNK PROTECTOR

TOOL ROLL RECOVERY KIT

one convenient tool roll. The kit includes:

The WARN Epic Tree Trunk Protector is designed to help protect a live tree from damage during winching operations and self-recovery situations. The strap is constructed of premium quality nylon with an encased red warning marker to indicate damaged webbing. Plus, end loops are reinforced with durable ring connectors and e-coated and powder coated for premium protection against wear and abrasion. The 1" x 8' Tree Trunk Protector is rated to 7,200 lbs.



The Epic Shackle provides a means for connecting the looped ends of cables, straps, and snatch blocks. The shackle's pin is threaded to allow easy removal. Rated for 5,000 lb. capacity winches



and under.



This compact recovery kit offers must-have Powersports winching accessories in

• A tool roll, two 1/2" (12.7mm) shackles, a tree strap, and winching gloves

The tool roll is constructed of durable ballistic nylon with secure



The WARN Epic Winch Hook provides maximum

It's also been uniquely designed with a built-in

beverage opener. The hook is rated for 5,000 lb.

protection and reliability against wear and abrasion.

# **EPIC SNATCH BLOCK**

**EPIC WINCH HOOK** 

capacity winches and under.

For 5,000 lb. (2268 kg) capacity

Able to accept both wire and synthetic rope, the Epic Snatch Block is reliable, durable, and ready for action. When used properly, the multi-purpose snatch block can double the pulling power of any winch or change your pulling direction without

damaging the rope. It also helps to reduce heat buildup and amp draw during recovery. Rated for 5,000 lb. winch capacities and under.

Rated for 5,000 lbs. (2268 kg) winch capacity and under



Double your pulling power, change your pulling direction, and keep your winch in proper working order. Accessory Kit includes 1/2" (12.7mm) shackle, 9,000 lbs. (4082 kg) maximum capacity snatch block, and two 1"x 8' (25.4mm x 2.4m) tree trunk protectors and WARN winching gloves. It all comes in a heavyweight denier carry bag. 88915

WARN



# TREE TRUNK PROTECTOR

1" x 8' (25mm x 2.4m) load strap. Rated to 6,400 lbs. (2903 kg) 88896

# WINCH COVER

Made of durable, tight-fitting neoprene; resists water and cracking

ProVantage 2500 and 3500, Vantage 2000 and 3000, VRX 25 and 35, AXON 35 and 45RC **71980** 

For ProVantage 3500 and 4500, Vantage 4000, VRX 45, and AXON 45 and 55 71975



# WINCH HOOK BUMP STOP FOR **POWERSPORTS WINCHES**

- · Extends the life of your WARN winch
- · Prevents winch hook from bottoming out
- Prolongs hook and winch life
- Split design for easy installation
- Rubber construction

99944



# REPLACEMENT CONTACTORS



100995

**Standard Duty Contactor** For VRX 2500, 2500-S, 3500. 3500-S. 4500. and 4500-S



**Heavy Duty Contactor** For VRX, ProVantage, and Vantage 4000/4000-S

Vantage 3000-S, Vantage 2000, Vantage 2000-S 89564

# SNATCH BLOCK

Assists in double-lined and angled pulls. Rated for 4,500 lb. (2041 kg) winches and under.



# SHACKLE

For 4,500 lbs. (2041 kg) capacity winches and under. 1/2" (12.7mm) shackle with 5/8 (15.9mm) diameter pin. 88998



# RECEIVER SHACKLE BRACKET

Utilizes a 11/4" Class I receiver as a recovery or pulling point.

Includes bracket, hitch pin and shackle. 62041 Shackle only. 88998



# **ILLUMINATED DASH ROCKER SWITCH KIT**

Illuminated dash-mounted switch is designed to operate your WARN winch. Kit includes illuminated dash-mounted switch, socket for corded remote, and all required wiring.

99897



# REMOTE CONTROL REPLACEMENT AND UPGRADE KIT

PN 64259 Everything needed to add a hand-held remote control to your Vantage, ProVantage, and VRX winches. Includes remote control, socket, and wiring.

Replacement remote only. 64849 For Vantage 4000, ProVantage 4500, and VRX 45 winches. Works with PN 64259 and PN 99897. Does not work with integrated socket Mini Rocker switch.

Everything needed to add a hand-held remote control to your AXON winch. Includes remote control, socket, and wiring. 100963

Replacement remote only. For AXON winches only. 100964



# **WIRELESS CONTROL SYSTEM**

- · Control your winch from up to 50' away
- · Easy plug-and-play installation
- Sealed for protection against the elements
- Activation sequence guards against accidental power-ups
- Kit includes wireless transmitter, receiver, holster, lanyard and mounting hardware

For Powersports Winches. Works with WARN ProVantage, Vantage, and VRX winches.







Replacement Contactor For Vantage 3000,

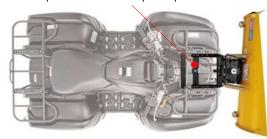




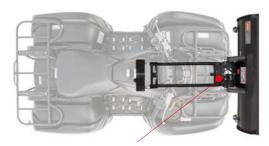
# **WARN PROVANTAGE PLOW SYSTEM FOR ATVS**

HIGH PERFORMANCE, EXCEPTIONAL CONTROL, AND OUTSTANDING DURABILITY

The stable, wide plow bases and durable, extra-large plow skids deliver exceptional performance.



CHOICE OF FRONT OR CENTER MOUNT DESIGN



Long-lasting, large diameter pivot assemblies rotate the blade smoothly, precisely, and reliably, for years of service.

The plow blade trips forward when striking an immovable object, helping protect the plow assembly from damage Plows lift up high to clear the tallest curbs.

The blade can be optimized for varying conditions with an adjustable attack angle and spring tension system.

A special low-friction powder-coated finish helps keep material off the blade.

Made from thick-gauge steel with reinforcing ribs, a center cross member, and a sturdy boxed design.



Tall blade heights push

# **HOW TO ORDER:**









# ORDER YOUR ATV PLOW MOUNTING PLATE

Mounting plates vary by ATV make and model (see app chart for part number). Or use the Universal Plow Mount 91810



# CHOOSE YOUR PLOW BLADE RAISING MECHANISM

Winch or ProVantage Plow Lift.

# PROVANTAGE FRONT-MOUNT ATV PLOW SYSTEM



- 1 Straight Plow Blade\* 50" Blade **78950** 
  - 54" Blade **78954** 60" Blade **78960**
- 2 Plow Base/Push Tube Assembly (front mount) 92100
- 3 Plow mounting kit See application charts for part numbers
- \* Tapered blade is also compatible with the front-mount system: 80954 (54"), 80960 (60")
- 4 WARN winch (Optional. Choose from winch or Plow Lift)
- (5) Plow HD Mounting (Optional part. Increase the durability of your mounting points) Standard mount 85243 Offset mount 85244
- Control snow run off)
- 6 Plow HD Wear Bar (Optional. Wear-form steel construction lasts up to 30% longer) 54" **84054**

60" **84060** 

- Blade Side Wall (Optional. For tapered blade.
- 8 Plow Markers (Optional. 2' high antenna) 67679

# PROVANTAGE CENTER-MOUNT ATV PLOW SYSTEM



# **Center-Connection Advantages:**

- Center-mount adds rigidity and extra stability to the ATV during plowing operations
- Designed for high ground clearance and quick installation



- 1 Straight Plow Blade\*
  - 50" Blade **78950** 54" Blade **78954** 60" Blade **78960**
- (2) Plow Base/Push Tube Assembly (center mount)
- (3) Plow mounting kit See application charts for part numbers
- \* Tapered blade is also compatible with the center-mount system: 80954 (54"), 80960 (60")

- 4 WARN winch (Optional, Choose from winch or Plow Lift)
- 5 Plow Pulley

(Optional. Provides better control of plow blade by doubling the lifting advantage) 84526

- 6 Snow Control Flap (Optional. Controls snow kick back) 67870
- 7 Plow HD Wear Bar

(Optional. Wear-form steel construction lasts up to 30% longer)

50" **84050** 54" **84054** 60" **84060**  8 Blade Side Wall

(Optional. For straight blade. Control snow run off)

# Plow Markers

(9) (Optional. 2' high antenna)

PLOWS 133

132 PLOWS

# WARN STANDARD PLOW SYSTEM FOR ATVS



# **Optional Accessories and Upgrades For Your Standard Plow System**



60" Blade **86772** 

**Plow Markers** 2' high antenna

Flexible rubber top flap controls snow (cut to size) 60" **67870** 

> Blade Side Wall Control run off of snow and other materials. Made of heavy duty steel



 Replaces winch rope for plow lifting duties

**Atv Provantage Snow Plow** 

· Wide design reduces wear and tear on roller fairleads

• Fits all WARN ProVantage ATV snow plow applications



**Plow Skids** For Standard straight blade

Plow Lifting Larger diameter roller reduces wear

> 69373 (fits WARN ATV winches 2000-

**Roller Fairlead For** 



**Plastic Wear Bar** Excellent on concrete/brick 48" 67860

54" **67861** 60" **67862** 

60" 62601

Steel Wear Bar Replacement part for standard steel wear bar 48" 39416 54" **39415** 

# PROVANTAGE SIDE X SIDE PLOW SYSTEM



# **Optional Accessories and Upgrades For Your Side X Side Plow System**

**Plow Markers** 2' high antenna 67679



Blade Side Wall Control snow run off



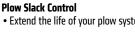
**Plow Lift Rope** 8' of durable synthetic rope. Temporarily replaces your wire rope for plow season and saves wear and tear



Plow HD Skids Wear-form steel construction Outlast standard skids by up to 30%

# 85368 (for 72" blade) Standard Skids

Replacement part.



• Extend the life of your plow system and winch rope

• Eliminates winch overrun when lowering the plow (also corrects cable tangles) 85888 (for UTV)



• Protects your vehicle from

impact and stops "over raised"

conditions Allows you to fine

tune system for a variety of

stop positions

**85950** (for UTV)

# Plow HD Wear Bar

- Extends plow system life • Wear-form steel construction
  - Lasts up to 30% longer than standard wear bars **85287** (72")

# Steel Wear Bar

Replacement part for standard steel wear bar **72047** (72")



Roller Fairlead For Plow Lifting

Larger diameter roller reduces wear on rope 82550 (fits WARN winches 4000-4500 lbs)





# WARN CORDED PULLZALL

# **Portable Lifting And Pulling Tool**

- Lifts or pulls up to 1,000 lbs. (454 kg)
- Replaces old-fashioned come-a-longs and chainfalls
- AC version perfect for use where power is available

When you're in the shop and have access to a power source, just plug in PullzAll and let it help you tackle those labor-intensive chores. Move heavy machinery. Hoist an engine block. Lift a load precisely into place, then nail it, weld it, whatever it. You think up the task, and PullzAll revolutionizes the amount of work one person can do.

**885000** (120V) **885001** (120V CSA)

Clutch: None

# SPECIFICATIONS

Switch: Forward/reverse Trigger: Variable speed Power: AC 120V / 230V

Wattage: 1200w Load indicator: Electronic, with LED Brake: Dynamic

Steel rope: 7/32" X 15' (6mm X 4.6m)

Weight: 15 lbs. (6.8 kg)

20" L. x 12.50" W. x 13.25" H. (.50m L. x .31m W. x .33m H.)

# SPECIFICATIONS

WARN CORDLESS

**DC Powered Lifting And Pulling Tool** 

• Includes two rechargeable battery packs (with charger)

and effortlessly. Comes with two batteries.

When work takes you to more remote locations, bring the

From tough tasks like pulling pipe to stretching wire fence,

you'll come to count on PullzAll to get the job done quickly

mechanical muscle of the portable, cordless PullzAll with you.

PULLZALL

• Lifts or pulls up to 1,000 lbs. (454 kg)

• Cordless 24V version is great for use in the field

Switch: Forward/reverse Trigger: Variable speed

Power: 24 volt DC

Wattage: 7200w

885005

Battery: Rechargeable NiMH battery pack (with rapid charger)

Load indicator: Electronic, with LED Clutch: None

Brake: Dynamic

7/32" X 15' (6mm X 4.6m)

Weight: 18 Lbs. (8.2 kg)

20" L. x 12.50" W. x 13.25" H. (.50m L. x .31m W. x .33m H.)







Rigging Kit 🤏 🥃

• Carry bag to hold Drill Winch and rigging items • 5/8" D-shackles

- Two load anchor straps

685014

UTILITY 139 138 UTILITY





# **WARN 5000 DC**

# **Heavy Puller For Trailers and General Load-Moving**

The 5000 DC boasts a ready-for-anything attitude. Bring on the big loads, the big jobs no one wants to tackle. Couple 60' of wire rope with the powerful 3-stage planetary gear train and you've got a peerless load-mover. Pulls up to 5,000 lbs, no problem.

# 99963

# SPECIFICATIONS

**Capacity:** 5,000 lbs. (2268 kg) single-line **Steel rope:** 1/4" x 60' (6.4mm x 18.3m) Power: 12V DC **Drum Diameter:** 2.5" (63.5mm) **Motor:** Permanent magnet, 3.0" diameter **Fairlead:** Hawse

**HP:** 1.9 hp Electrical leads: 2-6' (1.8 m) x 6 Gauge cable Controls: Remote with 12' (3.7 m) lead

**Duty Cycle:** Intermittent

Mounting Bolt Patten: 4 holes - 4.5" x 4.26" (114.3mm x 108.3mm)

Replacement Steel Rope: 71297

**Length:** 14.83" (376.8mm) Weight: 42 Lbs. (19.1 kg)

Brake: Dynamic and mechanical braking Warranty: Limited one year

Gear train: 3-stage planetary

Clutch (Freespool): Lever -

Gear Ratio: 216:1

# **WARN 4000 DC**

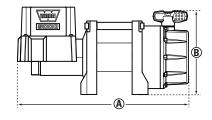
# Versatile and Powerful. **Great For Trailers or the Jobsite**

The new 4000 DC has heavy-duty pulling power; perfect for loading a heavy vehicle onto a trailer or winching the big loads at work. With durable steel rope, a roller fairlead, and a sturdy remote control, this winch is ready to go to work.

# SPECIFICATIONS

**Capacity:** 4000 lbs. (1814 kg) single line **Steel Rope:** 7/32" x 43' (5.6mm x 13.1m) Power: 12V DC **Drum Diameter:** 2.375" (60.3 mm) Motor: Permanent magnet, 3.0" diameter Fairlead: Roller **HP:** 1.9 hp **Electrical Leads:** 2 - 6' (1.8 m) x 6 gauge cable Controls: Remote with 12' (3.7 m) lead **Duty Cycle:** Intermittent **Gear train:** 3-stage planetary Mounting Bolt Patten: 3 holes - 3.1" Gear Ratio: 176:1 x 2.5" (78.7mm x 63.5mm) Clutch (Freespool): Lever -**Length:** 15.87" (403.1mm) Multi-Directional Weight: 36 lbs. (16.3 kg) Brake: Dynamic and mechanical braking

# DIMENSIONS

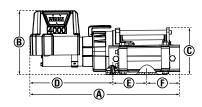


# **(A)** 14.8" (376mm)

# **B** 7.25" (184.15mm)

# PERFORMANCE SPECS (first layer)

Lbs. (kg)	Ft./min. (M/min.)	Current	layer/Lbs. (kg)	
0 (0)	13.8 (4.2)	40 Amps	1/5000 (2268)	
1000 (453.6)	10.9 (3.3)	81 Amps	2/4280 (1941)	
2000 (907.2)	9.3 (2.8)	118 Amps	3/3750 (1701)	
3000 (1360.8)	8.1 (2.5)	152 Amps	4/3341 (1515)	
4000 (1814.4)	6.8 (2.1)	188 Amps	5/3020 (1369)	
5000 (2268)	5.4 (1.6)	220 Amps		



**(A)** 15.90" (404.0mm) **B** 6.79" (172.5mm)

Replacement Wire Rope: 78987

- **(C)** 4.98" (126.6mm)
- **1** 8.82" (224.0mm) **(E)** 3.59" (91.3mm)
- **(F)** 3.49" (88.7mm)

# PERFORMANCE SPECS (first layer)

Warranty: Limited one year

Line Pull	Line Speed	Motor	Pull by layer:	
Lbs. (kg)	Ft./min. (M/min.)	Current	layer/Lbs. (kg)	
0 (0)	7.2 (2.2)	6.7 Amps	1/4000 (1814)	
500 (226.8)	6.8 (2.1)	24.1 Amps	2/3410 (1547)	
1000 (453.6)	5.7 (1.7)	44.7 Amps	3/3170 (1438)	
2000 (907.2)	10.9 (3.3)	180 Amps	4/2950 (1338)	
3000 1360.8)	8.9 (2.7)	210 Amps		
4000 (1814.4)	6.9 (2.1)	240 Amps		

# **WARN 2000 DC**

# Ideal For Use On Trailers or Hitch Mounts

The compact yet powerful WARN 2000 DC utility winch is great for a variety of tasks, whether it's loading a vehicle onto a trailer or simply moving a heavy load at the jobsite. With 2,000 lbs. of pulling capacity, a new easy-to-use clutch lever, and a corded remote, this light-duty winch is big on features and value.

# 92000

Clutch (Freespool): Pull and Turn

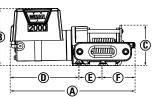
**Brake:** Self braking transmission Warranty: Limited one year

## SPECIFICATIONS **Steel Rope:** 3/16" x 35' (4.8mm x 10.7m) Capacity: 2,000 lbs. (907 kg) single-line **Drum Diameter:** 1-1/4 in. (31.8 mm) Power: 12 volt DC Fairlead: Hawse Motor: Permanent magnet, 3.0" **Electrical Leads:** diameter 2 - 6' (1.8 m) x 8 gauge cable **HP:** 1.6 hp Duty Cycle: Intermittent Controls: Remote with 12' (3.7 m) lead Gear Train: Split Ring Gear Gear Ratio: 153:1 Length: 13.26" (336.8mm)

Mounting Bolt Patten: 2 Holes - 3.1" (78.7 mm) center Weight: 18 lbs. (8.2 kg.)



# DIMENSIONS



- **(**336.7mm)
- **B** 6.08" (154.4mm)
- **(C)** 4.29" (109.0mm)
- **①** 7.30" (158.3mm)
- **(E)** 2.45" (62.2mm)
- **(F)** 3.51" (89.2mm)

# PERFORMANCE SPECS (first layer)

Line Pull	Line Speed	Motor	Pull by layer:	
Lbs. (kg)	Ft./min. (M/min.)	Current	layer/Lbs. (kg)	
0 (0)	7.2 (2.2)	6.7 Amps	1/2000 (907)	
500 (226.8)	6.8 (2.1)	24.1 Amps	2/1504 (682)	
1000 (453.6)	5.7 (1.7)	44.7 Amps	3/1348 (612)	
1500 (680.4)	4.8 (1.5)	72.0 Amps	4/1222 (554)	
2000 (907.2)	4.2 (1.3)	80.0 Amps	5/1117 (507)	





# **WARN 3000 ACI**

# A Plug-In Pulling Powerhouse

With a 3,000 lbs. pulling capacity, a TEFC induction AC motor for a long duty cycle and 100' of 5/16" wire rope, the 3000 ACI is just what you need when you need a heavy-hauling AC-powered winch. The perfect fixed-mount station winch.

# SPECIFICATIONS

Capacity: 3,000 Lbs. (1361 kg) single line Power: 120/230 volt Motor: TEFC induction AC motor **HP:** 0.7 hp 56C Controls: Drum switch/station type Gear train: 3-stage planetary Gear Ratio: 216:1

Clutch (freespool): Lever Brake: Dynamic and mechanical braking

Warranty: Limited one year

**Steel rope:** 5/16" x 100' (7.9mm x 30.5m) **Drum Diameter:** 2.5" (63.5mm)

Mounting Bolt Patten: 4 holes -4.5" x 4.0" (114.3mm x 102mm)

Length: 24.45" (621mm) Weight: 76 lbs. (34.5 kg)

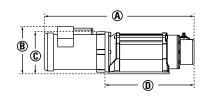
Replacement steel rope: 27110

DIMENSIONS

Fairlead: None

Electrical leads: None

**Duty Cycle:** Intermittent



**A** 24.4" (620mm)

**B** 7.7" (196mm) **©** 6.9" (175mm)

**(D)** 14.5" (368mm)

### PERFORMANCE SPECS (first layer)

Line Pull	Line Speed	Motor	Pull by layer:	
Lbs. (kg)	Ft./min. (M/min.)	Current	layer/Lbs. (kg)	
0(0)	12.2(3.7)	9.1 Amps	1/3000(1361)	
1000(453.6)	8.8(2.7)	11.0 Amps	2/2700(1225)	
1500(680.4)	8.8(2.7)	12.7 Amps	3/2460(1116)	
2000(907.2)	8.6(2.6)	14.8 Amps	4/2250(1021)	
2500(1134)	8.5(2.6)	17.7 Amps	5/2070(939)	
3000(1360.8)	8.1(2.5)	20.9 Amps		

# **WARN 1500AC**

# **Extra Muscle For The Bigger Shop Chores**

The WARN 1500AC delivers 1,500 lbs. (680kgs) of AC-powered pulling capacity. A powerful 0.8-horsepower permanent magnet motor, industrial planetary gearing, and all-metal housing provide smooth, reliable pulling power. A vented motor end cap and externally serviceable brushes provide improved motor cooling, extended run time and motor life. Includes a 10-foot (3m) power cord, 43-feet of 3/16" diameter steel rope, and a sealed pendant remote with 10-foot (3m) lead.

# SPECIFICATIONS

**Capacity:** 1,500 lbs. (680 kg) single-line

Power: 120V AC, GFCI Motor: 120V AC, permanent magnet

**HP:** 0.8 hp (600W) Controls: Pendant remote with 10'

(3m) lead

Gear train: Planetary, differential planetary

Note: not for sale in Canada

Gear ratio: 261:1

**Clutch (freespool):** Pull and turn **Brake:** Self braking transmission Warranty: Limited one year

Rope: Galvanized steel, 3/16" x 43' (4.8mm x 13.1 m)

Drum diameter: 2.0" (52mm)

Fairlead: Roller

Electrical leads: Power Cord - 10' (3m) Duty cycle: Intermittent

Mounting Bolt Patten: 4 holes

3.1" x 2.5" (78.8mm x 63.5mm) Length: 15.42" (392mm)

Weight: 28 lbs. (12.7 kg) Replacement steel rope: 82654

### PERFORMANCE SPECS (first layer)

Line Pull	Line Speed	Motor Current	
Lbs. (kg)	FT./min (M/min.)	(At 120V AC)	
0 (0)	10.9 (3.3)	.7 Amps	
250 (113.4)	8.8 (2.7)	1.9 Amps	
500 (226.8)	8.0 (2.4)	3.3 Amps	
750 (340.2)	6.9 (2.1)	4.8 Amps	
1000 (453.6)	6.1 (1.9)	6.5 Amps	
1250 (567)	5.5 (1.7)	8.2 Amps	
1500 (680.4)	4.9 (1.5)	9.9 Amps	
Above perform	ance specs are based	on first layer of	drum

# WARN 1000AC

# **Ac Pulling Power For Shops And Indoor Worksites**

Ideal for use anywhere 120-Volt AC power is available, the WARN 1000AC winch delivers 1,000 lbs. of pulling capacity. 43' of wire rope, a long duty cycle and legendary WARN durability make this a tool you can rely on to get the job done.



### SPECIFICATIONS

Capacity: 1,000 lbs. (454 kg) single-line Power: 120V AC, GFCI

Motor: 120V AC, permanent magnet **HP:** 0.8 hp (600W)

Controls: Pendant remote with 10' (3m) lead

Gear train:

Planetary, differential planetary Gear ratio: 261:1

Clutch (freespool): Pull and turn **Brake:** Self braking transmission Warranty: Limited one year

**Rope:** Galvanized steel wire, 3/16" x 43' (4.8mm x 13.1 m) Drum diameter: 2.0" (52mm)

Fairlead: Hawse

Electrical leads: Power Cord - 10' (3m) Duty cycle: Intermittent Mounting bolt pattern: 4 holes -

3.1" x 2.5" (78.8mm x 63.5mm) Length: 15.42" (392mm)

**Weight:** 26.5 lbs (12.0 kg) Replacement steel rope: 82654

### PERFORMANCE SPECS (first layer)

Line Pull	Line Speed	Motor Current	
Lbs. (kg)	FT./min (M/min.)	(At 120V AC)	
0 (0)	9.6 (2.9)	.6 Amps	
250 (113.4)	8.4 (2.6)	1.6 Amps	
500 (226.8)	7.6 (2.3)	2.8 Amps	
750 (340.2)	6.7 (2.0)	4.1 Amps	
1000 (453.6)	6.1 (1.9)	5.4 Amps	
Above perform	ance specs are based	on first layer of	drum



# Pullzall Rigging Cable Galvanized aircraft steel rope with loop on both ends allows you to hook up to another sharp object for an anchor point. Sold in packs of six. 83362 10" (25.4cm) length Pullzall Rigging Kit Pullzall Battery Pullzall 12V Charger

24V NiMH pack for the cordless PullzAll.

Perfect for use as a spare and as a

direct-replacement unit.

685013

For use with cordless PullzAll, this

cigarette lighter of your automobile and

product plugs into the accessory/

will charge the 24V NiMH battery.

• Carry bag designed to hold PullzAll and

rigging items

• 5/8" D-shackles

685014

• Two load anchor straps

# **UTILITY WINCH ACCESSORIES**

# **Wireless Winch Control System**

The WARN Wireless Control System lets you remotely control your WARN winch from up to 50' (15.2m) away. The new system is plug-and-play: It simply plugs in where you'd normally attach your corded remote-no wiring, no hassle. Weatherproof transmitter has two large buttons making it easy to operate, even while wearing gloves.

- Two-color LED provides clear operator feedback
- Control your winch from up to 50' (15.2m) away
- Easy plug-and-play installation
- Sealed for protection against the elements
- Kit includes wireless transmitter, receiver, holster, lanyard and mounting hardware

90287 Works with 4000 DC, and 5000 DC utility winches



# 20000

# **Portable Anchor Plate**

- Mounting platform for WARN Utility winches
- Allows the winch to be portable and anchored to a variety of objects

70770

# **Quick Connect Plugs**

 Allows for convenient connect disconnect to the battery power source





# **Utility Winch Rigging Kit**

- Snatch block, rated to 7,000 lbs. (3175 kg)
- 5/8" (16mm) D-shackles
- Load/anchor strap rated to 14,400 lbs. (6532 kg)
- Nylon soft carrying case

70792



# **Roller Fairlead**

- Assists in guiding the wire rope onto the winch drum
- Upgrade for WARN 1700/4700 winches
- Extends wire rope life

64952



# **Neoprene Winch Covers**

Keep your WARN winch looking new with these Neoprene winch covers. Made from durable, form-fitting Neoprene, these covers provide protection from flying stones, road debris, and the elements.

- Elastic cover stretches over winch and resists flapping—no cords or straps
- UV protectant spray included to prolong the life of the winch cover

**91423** Fits 2000 DC

91424 Fits 4000 DC

**91425** Fits 5000 DC

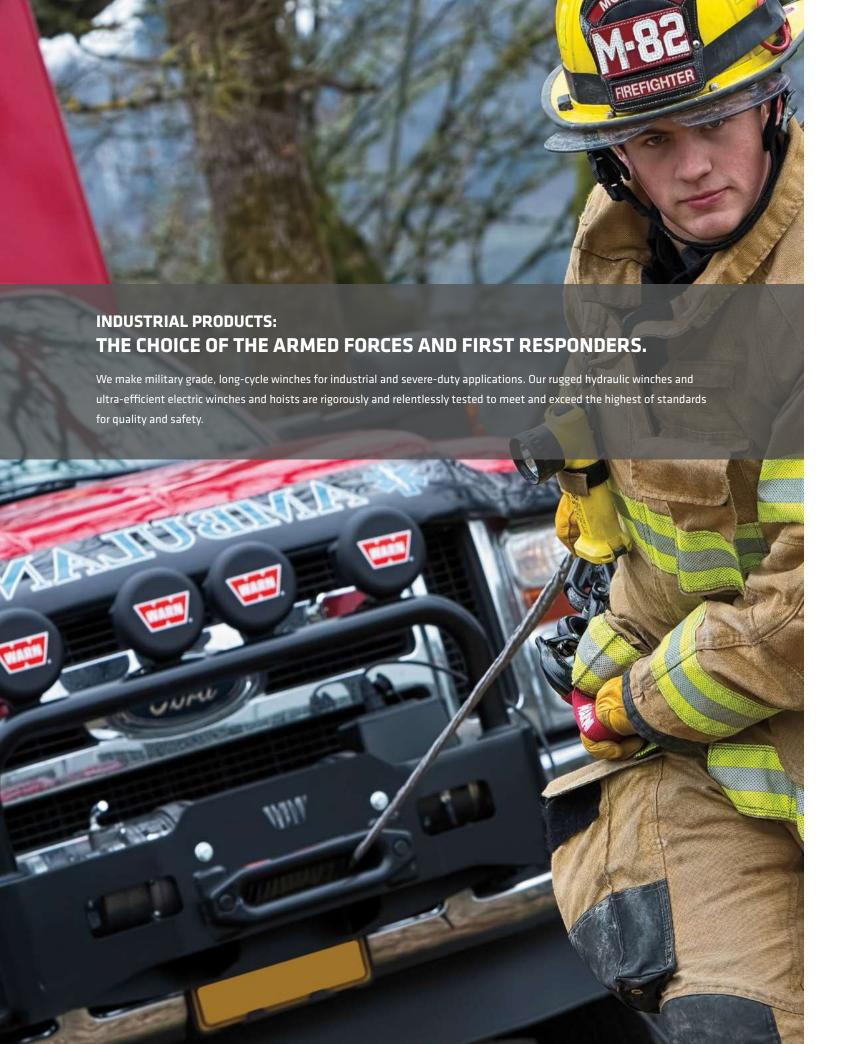


# **Hitch Adaptor**

- Use to mount WARN Utility winches
- Mounts to 2" Class III receiver
- Black powder-coat finish
- Hitch pin included

....





# WARN HYDRAULIC PLANETARY GEAR WINCHES

For hydraulic winching applications, no product performs better than a WARN® Industrial winch. Powerful hydraulic motors allow for extended duty. Hardened steel gear trains deliver efficient and reliable operation plus fast line speeds. Like their electric cousins, these products comply with worldwide quality and safety standards.

### **SERIES 30XL**

For heavy tow, utility and trailer applications.

77880 (Standard Drum, Manual Clutch) 77900 (Standard Drum, Air Clutch) 77890 (Long Drum, Manual Clutch) 75990 (Long Drum Air Clutch)

# **SERIES 20XL**

Great for carriers, trailers, or severe-duty applications.

74750 (Standard Drum, Air Clutch) 77550 (Standard Drum, Manual Clutch) 77560 (Long Drum, Air Clutch) 77570 (Long Drum, Manual Clutch)


### **SERIES XL-LP WINCHES**

For systems that operate below 3,000 psi. 78970 (20XL-LP, Standard Drum, Air Clutch) 78980 (20XL-LP, Standard Drum, Manual Clutch)

78980 (20XL-LP, Standard Drum, Manual Clutch)
79210 (20XL-LP, Long Drum, Air Clutch)
79220 (20XL-LP, Long Drum, Manual Clutch)
80508 (30XL-LP, Standard Drum, Air Clutch)
80509 (30XL-LP, Standard Drum, Manual Clutch)
80510 (30XL-LP, Long Drum, Air Clutch)

80511 (30XL-LP, Long Drum, Manual Clutch)

65



# **SERIES 30XL 2-SPEED**

Fast no-load line retrieval. Winching capacity up to 30,000 lbf. (13608 kgf)

**81617** (Long Drum, Air Clutch, Low-Pressure, 2-speed) **82710** (Long Drum, Air Clutch, 2-speed)

# **SERIES 18**

Winching capacity up to 18,000 lbf. (8165 kgf)

**74125** (Anti-Clockwise) **100127** (Clockwise)

### **SERIES 15**

Winching capacity up to 15,000 lbf. (6804 kgf)

**65931** (Anti-Clockwise) **90170** (Clockwise)

# SERIES 12

Perfect for most tow, utility and trailer applications. Winching capacity up to 12,000 lbf. (5443 kgf)

**30285** (Anti-Clockwise, 4.8 cu in) **30286** (Clockwise, 4.8 cu in.)

# **SERIES 9**

Winching capacity up to 9,000 lbf. (4082 kgf)

**30281** (Anti-Clockwise, 4.8 cu in) **30282** (Clockwise, 4.8 cu in) **30279** (Anti-Clockwise, 3.0 cu in)

# **SERIES 6**

Winching capacity up to 6,000 lbf. (2722 kgf) 33445 (Anti-Clockwise)

# DC ELECTRIC PLANETARY GEAR WINCHES

For electrically powered applications, WARN Industrial offers a comprehensive line of products to meet or exceed your expectations. All electric winches feature heavy-duty 12- or 24-volt series-wound industrial motors and hardened steel three-stage planetary gear trains that provide efficient and reliable operation. Every WARN Industrial planetary winch complies with the world's most stringent standards, including SAE J706 and NFPA.

### SERIES 18 DC

Heavy pulling power up to 18,000 lbf. (8165 kgf) 72005 (24V Motor)

# **SERIES 15 DC**

12 or 24v electric winch pulls up to 15,000 lbf. (6804 kgf)

66032 (12V Motor) 65932 (24V Motor)

**91054** (12V, Spydura Pro Rope) **91053** (12V, Spydura Pro Max Rope)



Industrial grade winch pulls up to 9,000 lbf. (4082 kgf)

**30283** (12V Motor) **30284** (24V Motor) **91034** (12V, Spydura Pro Rope)

**SERIES 9 DC** 

# SEVERE DUTY WINCHES

Proven in the harshest situations imaginable, WARN Severe Duty winches are built to stringent standards. Many WARN Severe Duty winches feature contactors and motors that are potted in a two-part silicone compound that provides total protection from water intrusion. A high grade, chemical resistant finish offers the ultimate in corrosion resistance while a powerful series-wound motor with thermal protection and overload interrupt switch provides unmatched performance and durability for today's customer.



# PLANETARY GEAR HOISTS

WARN Industrial hoists combine the performance of heavy duty motors with hardened steel planetary gear trains to provide optimum power in lifting operations. DC electric hoists are available with 12V and

24V motors while hydraulic hoists work with all hydraulic systems. All WARN hoists comply with the most stringent standards.



**89833** (12V Motor) **90124** (24V Motor)

# DC3000

DC electric hoist lifts up to 3,000 lbf. (1361 kgf) **85251** (12V Motor)

**63897** (12V Anti-Clockwise) **85252** (24V Motor)

# DC2500

DC electric hoist lifts up to 2,500 lbf. (1134 kgf)

**74396** (12V Motor) **78355** (12V Motor, Anti-Clockwise)

### 100

# **DC2000 LF**DC electric hoist lifts up to

2,000 lbf. (907 kgf) **70469** (12V Motor) **85160** (24V Motor)

# DC2000 MF

Mid-frame DC electric hoist lifts up to 2,000 lbf. (907 kgf)

**63899** (12V Motor) **85190** (24V Motor)

# DC1600

DC electric hoist lifts up to 1,600 lbf. (726 kgf) 33503 (12V Motor)

85159 (24V Motor)

# DC1200

Midsize hoist lifts up to 1,200 lbf. (544 kgf) **64254** (12V Motor)

**64254** (12V Motor) **85250** (24V Motor)

# DC1000

DC electric hoist lifts up to 1,000 lbf. (454 kgf)

**82469** (12V Motor) **84350** (12V Short Drum) **82970** (24V Motor)

# DC800

**SEVERE DUTY 18** 

**SEVERE DUTY 12** 

service for application assistance

Built to stringent standards.

24V electric self-recovery winch.

Part numbers: Contact Warn Industries customer

Compact hoist lifts up to 800 lbf. (363 kgf)

**82467** (12V Motor) **82468** (24V Motor)

# HY3000

HY2000

36949

Hydraulic hoist lifts up to 3,000 lbf. (1361 kgf)

# 36948 (Anti-Clockwise)

Compact hydraulic hoist lifts up to 2,000 lbf. (907 kgf)

68032

# TRUCK/SUV PRODUCT APPLICATIONS BY VEHICLE MAKE AND MODEL

Application listing is current as of July 2019. Warn Industries is constantly developing new applications. If you can't find your vehicle listed here, call WARN customer service for the latest applications.

# **CONTENTS:**

Chevrolet, GMC150-153	Isuzu158	Nissan161
Dodge/Ram153-155	Jeep158-160	Suzuki161
Ford 155-157	Kia160	Toyota161-162
International Harvester 158	Mazda 160	



# CHEVROLET/GMC

# **MOUNTING SYSTEMS**

MOUNTING SYSTEMS FOOTNOTES:

(V) 20'/6m Power Lead (PN 32963) or 24'/8m Power Lead (PN 32966) required for winching from rear

(31) Not compatible when installing M8274-50 winch

'19 SILVERADO 1500, 2WD & 4WD	
Gen II Trans4mer	
Bracket Kit (Required)	103008
Winch Mount Plate; Mid-Frame; Black (ZEON, 9.5cti, 9.5xp, XD9i, XD9, M8, VR12, VR10, VR8)	88240
Grille Guard Kit, Black	
Headlamp Guard Kit, Black	
Light Bar Kit, Black (31)	
Receiver Kit, Black	
Assaut front human	
Ascent front bumper (ZEON, 9.5cti, 9.5xp, XD9i, XD9, M8, VR12, VR10, VR8)	105785
Baja Grille Guard Tube	
'16-18 SILVERADO 1500, 2WD & 4WD (AND 2019 LEGACY	\
	)
Gen II Trans4mer Bracket Kit (Required)	00400
Winch Mount Plate; Mid-Frame; Black	98400
(ZEON, 9.5cti, 9.5xp, XD9i, XD9, M8, VR12, VR10, VR8)	88240
Grille Guard Kit, Black	
Headlamp Guard Kit, Black	98855
Light Bar Kit, Black (31)	
Receiver Kit, Black	80149
Ascent front bumper	
(ZEON, 9.5cti, 9.5xp, XD9i, XD9, M8, VR12, VR10, VR8)	100920
Baja Grille Guard Tube	
Ascent rear bumper	96550
'14-15 SILVERADO 1500, 2WD & 4WD	
Gen II Trans4mer	
Bracket Kit (Required)	91760
Winch Mount Plate: Mid-Frame: Black	
(ZEON, 9.5cti, 9.5xp, XD9i, XD9, M8, VR12, VR10, VR8)	88240
Grille Guard Kit, Black	
Headlamp Guard Kit, Black	
Light Bar Kit, Black (31)	
Description With Disable	
Receiver Kit, Black	
Ascent front bumper (ZEON, 9.5cti, 9.5xp, XD9i, XD9, M8, VR12, VR10, VR8	80149
	80149
Ascent front bumper (ZEON, 9.5cti, 9.5xp, XD9i, XD9, M8, VR12, VR10, VR8	80149 )95800 100473
Ascent front bumper (ZEON, 9.5cti, 9.5xp, XD9i, XD9, M8, VR12, VR10, VR8 Baja Grille Guard Tube Ascent rear bumper	80149 )95800 100473 96550
Ascent front bumper (ZEON, 9.5cti, 9.5xp, XD9i, XD9, M8, VR12, VR10, VR8 Baja Grille Guard Tube Ascent rear bumper  '07-13 SILVERADO 1500, 2WD & 4WD	80149 )95800 100473 96550
Ascent front bumper (ZEON, 9.5cti, 9.5xp, XD9i, XD9, M8, VR12, VR10, VR8 Baja Grille Guard Tube Ascent rear bumper  '07-13 SILVERADO 1500, 2WD & 4WD Gen I Trans4mer Grille Guard; Black	80149 )95800 100473 96550
Ascent front bumper (ZEON, 9.5cti, 9.5xp, XD9i, XD9, M8, VR12, VR10, VR8 Baja Grille Guard Tube Ascent rear bumper  '07-13 SILVERADO 1500, 2WD & 4WD Gen I Trans4mer Grille Guard; Black	80149 )95800 100473 96550 75230 73745
Ascent front bumper (ZEON, 9.5cti, 9.5xp, XD9i, XD9, M8, VR12, VR10, VR8 Baja Grille Guard Tube Ascent rear bumper  '07-13 SILVERADO 1500, 2WD & 4WD Gen I Trans4mer Grille Guard; Black Angled Light Bar; Black Brush Guard; Black (Three-Bar Wrap Around)	80149 )95800 96550 75230 75590
Ascent front bumper (ZEON, 9.5cti, 9.5xp, XD9i, XD9, M8, VR12, VR10, VR8 Baja Grille Guard Tube Ascent rear bumper  '07-13 SILVERADO 1500, 2WD & 4WD Gen I Trans4mer Grille Guard; Black Angled Light Bar; Black Brush Guard; Black (Three-Bar Wrap Around) Gen I Trans4mer Grille Guard; Stainless	80149 )95800 100473 96550 75230 75590 76007
Ascent front bumper (ZEON, 9.5cti, 9.5xp, XD9i, XD9, M8, VR12, VR10, VR8 Baja Grille Guard Tube Ascent rear bumper  '07-13 SILVERADO 1500, 2WD & 4WD  Gen I Trans4mer Grille Guard; Black Angled Light Bar; Black Brush Guard; Black (Three-Bar Wrap Around) Gen I Trans4mer Grille Guard; Stainless Receiver; Black (use with Trans4mer only)	80149 )95800 95850 75230 75590 756007 29397
Ascent front bumper (ZEON, 9.5cti, 9.5xp, XD9i, XD9, M8, VR12, VR10, VR8 Baja Grille Guard Tube  Ascent rear bumper  '07-13 SILVERADO 1500, 2WD & 4WD  Gen I Trans4mer Grille Guard; Black  Angled Light Bar; Black  Brush Guard; Black (Three-Bar Wrap Around)  Gen I Trans4mer Grille Guard; Stainless  Receiver; Black (use with Trans4mer only)  Winch Carrier; Black  (ZEON, 9.5cti, 9.5xp, XD9i, XD9, M8, VR12, VR10, VR8)	80149 )958001004739655075230755907559029397
Ascent front bumper (ZEON, 9.5cti, 9.5xp, XD9i, XD9, M8, VR12, VR10, VR8 Baja Grille Guard Tube Ascent rear bumper  '07-13 SILVERADO 1500, 2WD & 4WD  Gen I Trans4mer Grille Guard; Black Angled Light Bar; Black Brush Guard; Black (Three-Bar Wrap Around) Gen I Trans4mer Grille Guard; Stainless Receiver; Black (use with Trans4mer only)	80149 )958001004739655075230755907559029397
Ascent front bumper (ZEON, 9.5cti, 9.5xp, XD9i, XD9, M8, VR12, VR10, VR8 Baja Grille Guard Tube Ascent rear bumper  '07-13 SILVERADO 1500, 2WD & 4WD  Gen I Trans4mer Grille Guard; Black Angled Light Bar; Black Brush Guard; Black (Three-Bar Wrap Around)  Gen I Trans4mer Grille Guard; Stainless Receiver; Black (use with Trans4mer only)  Winch Carrier; Black (ZEON, 9.5cti, 9.5xp, XD9i, XD9, M8, VR12, VR10, VR8)  Winch Carrier; Black (M8274-50 only)	80149 )95800100473965507523077590760072939762027
Ascent front bumper (ZEON, 9.5cti, 9.5xp, XD9i, XD9, M8, VR12, VR10, VR8 Baja Grille Guard Tube Ascent rear bumper  '07-13 SILVERADO 1500, 2WD & 4WD  Gen I Trans4mer Grille Guard; Black Angled Light Bar; Black Brush Guard; Black (Three-Bar Wrap Around)  Gen I Trans4mer Grille Guard; Stainless Receiver; Black (use with Trans4mer only)  Winch Carrier; Black (ZEON, 9.5cti, 9.5xp, XD9i, XD9, M8, VR12, VR10, VR8)  Winch Carrier; Black (M8274-50 only)  '03-06, '07 "CLASSIC" SILVERADO 1500, '03-06 AVALAN 1500 WITHOUT CLADDING, 2WD & 4WD	80149 )9580010047396550752307559076007293972939462027
Ascent front bumper (ZEON, 9.5cti, 9.5xp, XD9i, XD9, M8, VR12, VR10, VR8 Baja Grille Guard Tube Ascent rear bumper  '07-13 SILVERADO 1500, 2WD & 4WD  Gen I Trans4mer Grille Guard; Black Angled Light Bar; Black Brush Guard; Black (Three-Bar Wrap Around)  Gen I Trans4mer Grille Guard; Stainless Receiver; Black (use with Trans4mer only)  Winch Carrier; Black (ZEON, 9.5cti, 9.5xp, XD9i, XD9, M8, VR12, VR10, VR8)  Winch Carrier; Black (M8274-50 only)  '03-06, '07 "CLASSIC" SILVERADO 1500, '03-06 AVALAN 1500 WITHOUT CLADDING, 2WD & 4WD  Gen I Trans4mer Grille Guard; Black	80149 )9580010047396550752307559075590293972939462027 CHE76139
Ascent front bumper (ZEON, 9.5cti, 9.5xp, XD9i, XD9, M8, VR12, VR10, VR8 Baja Grille Guard Tube Ascent rear bumper  '07-13 SILVERADO 1500, 2WD & 4WD  Gen I Trans4mer Grille Guard; Black Angled Light Bar; Black (Three-Bar Wrap Around)  Gen I Trans4mer Grille Guard; Stainless Receiver; Black (use with Trans4mer only) Winch Carrier; Black (ZEON, 9.5cti, 9.5xp, XD9i, XD9, M8, VR12, VR10, VR8) Winch Carrier; Black (M8274-50 only)  '03-06, '07 "CLASSIC" SILVERADO 1500, '03-06 AVALAN 1500 WITHOUT CLADDING, 2WD & 4WD  Gen I Trans4mer Grille Guard; Black Angled Light Bar; Black	80149 )9580010047396550752307559076007293972939462027 CHE7613973745
Ascent front bumper (ZEON, 9.5cti, 9.5xp, XD9i, XD9, M8, VR12, VR10, VR8 Baja Grille Guard Tube  Ascent rear bumper  '07-13 SILVERADO 1500, 2WD & 4WD  Gen I Trans4mer Grille Guard; Black  Angled Light Bar; Black  Brush Guard; Black (Three-Bar Wrap Around)  Gen I Trans4mer Grille Guard; Stainless  Receiver; Black (use with Trans4mer only)  Winch Carrier; Black (M8274-50 only)  '03-06, '07 "CLASSIC" SILVERADO 1500, '03-06 AVALAN 1500 WITHOUT CLADDING, 2WD & 4WD  Gen I Trans4mer Grille Guard; Black  Angled Light Bar; Black  Minch Carrier; Black (use with Trans4mer only)	80149 )9580010047396550752307559076007293972939462027 CHE761397374529397
Ascent front bumper (ZEON, 9.5cti, 9.5xp, XD9i, XD9, M8, VR12, VR10, VR8 Baja Grille Guard Tube Ascent rear bumper  '07-13 SILVERADO 1500, 2WD & 4WD  Gen I Trans4mer Grille Guard; Black Angled Light Bar; Black Brush Guard; Black (Three-Bar Wrap Around)  Gen I Trans4mer Grille Guard; Stainless Receiver; Black (use with Trans4mer only)  Winch Carrier; Black ((xse with Trans4mer only)  '03-06, '07 "CLASSIC" SILVERADO 1500, '03-06 AVALAN 1500 WITHOUT CLADDING, 2WD & 4WD  Gen I Trans4mer Grille Guard; Black Angled Light Bar; Black Receiver; Black (use with Trans4mer only)  Winch Carrier; Black (ZEON, 9.5cti, 9.5xp, XD9i, XD9, M8, VR12, VR10, VR8)	80149 )95800 ,100473 ,9655075230 ,75230 ,75590 ,76007 ,29397 ,29394 ,62027  CHE ,76139 ,73745 ,29397 ,29394
Ascent front bumper (ZEON, 9.5cti, 9.5xp, XD9i, XD9, M8, VR12, VR10, VR8 Baja Grille Guard Tube  Ascent rear bumper  '07-13 SILVERADO 1500, 2WD & 4WD  Gen I Trans4mer Grille Guard; Black  Angled Light Bar; Black  Brush Guard; Black (Three-Bar Wrap Around)  Gen I Trans4mer Grille Guard; Stainless  Receiver; Black (use with Trans4mer only)  Winch Carrier; Black (M8274-50 only)  '03-06, '07 "CLASSIC" SILVERADO 1500, '03-06 AVALAN 1500 WITHOUT CLADDING, 2WD & 4WD  Gen I Trans4mer Grille Guard; Black  Angled Light Bar; Black  Minch Carrier; Black (use with Trans4mer only)	80149 )95800 ,100473 ,9655075230 ,75230 ,75590 ,76007 ,29397 ,29394 ,62027  CHE ,76139 ,73745 ,29397 ,29394
Ascent front bumper (ZEON, 9.5cti, 9.5xp, XD9i, XD9, M8, VR12, VR10, VR8 Baja Grille Guard Tube Ascent rear bumper  '07-13 SILVERADO 1500, 2WD & 4WD  Gen I Trans4mer Grille Guard; Black	80149 )95800100473 9655075230752307559076007293972939462027 CHE76139761397374529397
Ascent front bumper (ZEON, 9.5cti, 9.5xp, XD9i, XD9, M8, VR12, VR10, VR8 Baja Grille Guard Tube  Ascent rear bumper  '07-13 SILVERADO 1500, 2WD & 4WD  Gen I Trans4mer Grille Guard; Black  Angled Light Bar; Black  Brush Guard; Black (Three-Bar Wrap Around)  Gen I Trans4mer Grille Guard; Stainless  Receiver; Black (use with Trans4mer only)  Winch Carrier; Black  (ZEON, 9.5cti, 9.5xp, XD9i, XD9, M8, VR12, VR10, VR8)  Winch Carrier; Black (M8274-50 only)  '03-06, '07 "CLASSIC" SILVERADO 1500, '03-06 AVALAN 1500 WITHOUT CLADDING, 2WD & 4WD  Gen I Trans4mer Grille Guard; Black  Angled Light Bar; Black  Receiver; Black (use with Trans4mer only)  Winch Carrier; Black  (ZEON, 9.5cti, 9.5xp, XD9i, XD9, M8, VR12, VR10, VR8)  Winch Carrier; Black (M8274-50 only)  '03-06 SILVERADO 1500 HD, 2500 (NON-HD) 2WD & 4W	80149 )9580010047396550752307559075590293972939462027 CHE76139761397374529397
Ascent front bumper (ZEON, 9.5cti, 9.5xp, XD9i, XD9, M8, VR12, VR10, VR8 Baja Grille Guard Tube Ascent rear bumper  '07-13 SILVERADO 1500, 2WD & 4WD  Gen I Trans4mer Grille Guard; Black	80149 )9580010047396550752307523075590293972939462027 CHE76139293972939462027
Ascent front bumper (ZEON, 9.5cti, 9.5xp, XD9i, XD9, M8, VR12, VR10, VR8 Baja Grille Guard Tube Ascent rear bumper  '07-13 SILVERADO 1500, 2WD & 4WD  Gen I Trans4mer Grille Guard; Black	80149 )958001004739655075230752307559076007293972939462027 CHE293972939462027
Ascent front bumper (ZEON, 9.5cti, 9.5xp, XD9i, XD9, M8, VR12, VR10, VR8 Baja Grille Guard Tube  Ascent rear bumper  '07-13 SILVERADO 1500, 2WD & 4WD  Gen I Trans4mer Grille Guard; Black  Angled Light Bar; Black  Brush Guard; Black (Three-Bar Wrap Around)  Gen I Trans4mer Grille Guard; Stainless  Receiver; Black (use with Trans4mer only)  Winch Carrier; Black  (ZEON, 9.5cti, 9.5xp, XD9i, XD9, M8, VR12, VR10, VR8)  Winch Carrier; Black (M8274-50 only)  '03-06, '07 "CLASSIC" SILVERADO 1500, '03-06 AVALAN 1500 WITHOUT CLADDING, 2WD & 4WD  Gen I Trans4mer Grille Guard; Black  Angled Light Bar; Black  (ZEON, 9.5cti, 9.5xp, XD9i, XD9, M8, VR12, VR10, VR8)  Winch Carrier; Black (M8274-50 only)  '03-06 SILVERADO 1500 HD, 2500 (NON-HD) 2WD & 4W  Gen I Trans4mer Grille Guard; Black  Angled Light Bar; Black  Receiver; Black (M8274-50 only)	80149 )95800100473965507523075590755902939729397 CHE7613976139737452939729397
Ascent front bumper (ZEON, 9.5cti, 9.5xp, XD9i, XD9, M8, VR12, VR10, VR8 Baja Grille Guard Tube Ascent rear bumper  '07-13 SILVERADO 1500, 2WD & 4WD  Gen I Trans4mer Grille Guard; Black	80149 )95800100473965507523075590755902939729397 CHE7613976139737452939729397
Ascent front bumper (ZEON, 9.5cti, 9.5xp, XD9i, XD9, M8, VR12, VR10, VR8 Baja Grille Guard Tube  Ascent rear bumper  '07-13 SILVERADO 1500, 2WD & 4WD  Gen I Trans4mer Grille Guard; Black  Angled Light Bar; Black  Brush Guard; Black (Three-Bar Wrap Around)  Gen I Trans4mer Grille Guard; Stainless  Receiver; Black (use with Trans4mer only)  Winch Carrier; Black  (ZEON, 9.5cti, 9.5xp, XD9i, XD9, M8, VR12, VR10, VR8)  Winch Carrier; Black (M8274-50 only)  '03-06, '07 "CLASSIC" SILVERADO 1500, '03-06 AVALAN 1500 WITHOUT CLADDING, 2WD & 4WD  Gen I Trans4mer Grille Guard; Black  Angled Light Bar; Black  (ZEON, 9.5cti, 9.5xp, XD9i, XD9, M8, VR12, VR10, VR8)  Winch Carrier; Black (M8274-50 only)  '03-06 SILVERADO 1500 HD, 2500 (NON-HD) 2WD & 4W  Gen I Trans4mer Grille Guard; Black  Angled Light Bar; Black  Receiver; Black (M8274-50 only)	80149 )9580010047396550752307523075590293972939462027 D68162737452939729397
Ascent front bumper (ZEON, 9.5cti, 9.5xp, XD9i, XD9, M8, VR12, VR10, VR8 Baja Grille Guard Tube Ascent rear bumper  '07-13 SILVERADO 1500, 2WD & 4WD  Gen I Trans4mer Grille Guard; Black	80149 )95800 )95800100473 9655075230752307559076007293972939462027 CHE293972939462027 D6816273745293972939462027

'15-19 SILVERADO 2500HD & 3500, 2WD & 4WD	
Gen II Trans4mer	
Bracket Kit (Required)	94036
Winch Carrier Kit; Large Frame; Black (16.5ti, M15, M12, M8274-50)	90110
Winch Carrier Kit; Mid Frame; Black (ZEON, 9.5cti, 9.5xp, XD9i, XD9, M8, VR12, VR10, VR8)	88240
Winch Carrier Kit; Industrial; Black (Series 15, 12, 9)	
Grille Guard Kit; Black	
Short Grille Guard Kit; Black (31)	
Headlamp Guard Kit; Black	94165
Light Bar Kit; Black (31)	
Receiver Kit; Black	80149
Bracket Kit (Required)	94036
Winch Carrier Kit; Large Frame; Stainless (16.5ti, M15, M12, M8274-50)	00110
Winch Carrier Kit; Mid Frame; Stainless (ZEON, 9.5cti, 9.5xp, XD9i, XD9, M8, VR12, VR10, VR8)	88245
Grille Guard Kit; Stainless	
Short Grille Guard Kit; Stainless (31)	84790
Headlamp Guard Kit; Stainless	94166
Light Bar Kit; Stainless (31)	
Receiver Kit; Black	80149
Heavy Duty Rumper With Crille / Brush Guard Black	
Heavy Duty Bumper With Grille/Brush Guard, Black (16.5ti, M15, M12)	93470
Heavy Duty Bumper Without Grille/Brush Guard, Black (16.5ti, M15, M12)	92/17
<b>Ascent</b> front bumper (ZEON, 9.5cti, 9.5xp, XD9i, XD9, M8, VR12, VR10, VR	
Baja Grille Guard Tube	
Ascent rear bumper	96550
Bracket Kit (Required)	9016! 90110
Winch Carrier Kit; Mid Frame; Black (ZEON, 9.5cti, 9.5xp, XD9i, XD9, M8, VR12, VR10, VR8)	88740
Winch Carrier Kit; Industrial; Black (Series 15, 12, 9)	
Grille Guard Kit; Black	
Short Grille Guard Kit; Black (31)	
Headlamp Guard Kit; Black	85505
Light Bar Kit; Black (31)	
Receiver Kit; Black	80149
Bracket Kit (Required)	
Winch Carrier Kit; Large Frame; Stainless (16.5ti, M15, M12, M8274-5	0)90115
Winch Carrier Kit; Mid Frame; Stainless (ZEON, 9.5cti, 9.5xp, XD9i, XD9, M8, VR12, VR10, VR8)	00241
Grille Guard Kit; Stainless	0024: 0EE00
Short Grille Guard Kit; Stainless (31)	
Headlamp Guard Kit; Stainless	
Light Bar Kit; Stainless (31)	
Receiver Kit; Black	
<u> </u>	
Heavy Duty Bumper With Grille/Brush Guard, Black (16.5ti, M15, M12)	85887
Ascent rear bumper (2014 only)	96550
'07-10 SILVERADO 2500HD & 3500, 2WD & 4WD	
Gen II Trans4mer	
Bracket Kit (Required)	90140
Winch Carrier Kit; Large Frame; Black (16.5ti, M15, M12, M8274-50)	
Winch Carrier Kit; Mid Frame; Black	000:
(ZEON, 9.5cti, 9.5xp, XD9i, XD9, M8, VR12, VR10, VR8)	88240
WINCH LATTICE KIT: INCLICTUAL: Black (Corioc 1E 17 0)	41/IN
Grille Guard Kit; Black	80980
Short Grille Guard Kit; Black (31)	80980 84785
Grille Guard Kit; Black	80981 8478 8014

# CHEVROLET/GMC

# MOUNTING SYSTEMS (CONTINUED)

Bracket Kit (Required)	0)90115
Short Grille Guard Kit; Stainless (31)	84790
Light Bar Kit; Stainless (31)	80148
Receiver Kit; Black	80149
Gen I Trans4mer Grille Guard; Black	76110
Angled Light Bar; Black	
Brush Guard; Black (Three-Bar Wrap Around)	
Receiver; Black (use with Trans4mer only)	
Winch Carrier: Black	
(ZEON, 9.5cti, 9.5xp, XD9i, XD9, M8, VR12, VR10, VR8)	
Winch Carrier; Black (16.5ti, M15, M12, M8274)	62027
'03-06, '07 "CLASSIC" SILVERADO 2500HD & 3500, 2WD	8 4WD
Gen I Trans4mer Grille Guard; Black	76244
Angled Light Bar; Black	73745
Receiver; Black (use with Trans4mer only)	
Winch Carrier; Black	
(ZEON, 9.5cti, 9.5xp, XD9i, XD9, M8, VR12, VR10, VR8)	
Winch Carrier; Black (16.5ti, M15, M12, M8274)	62027
'01-02 SILVERADO 2500HD AND 3500, 2WD & 4WD	
Gen I Trans4mer Grille Guard; Black	61145
Angled Light Bar; Black	73745
Brush Guards; Black (Three-Bar Wrap Around)	
Receiver; Black (use with Trans4mer only)	29397
Winch Carrier; Black	20204
(ZEON, 9.5cti, 9.5xp, XD9i, XD9, M8, VR12, VR10, VR8)	
Winch Carrier; Black (16.5ti, M15, M12, M8274-50)	b2U2/
Multi-Mount Winch Frame (9.5xp, XD9i, XD9, M8, VR10, VR8) (V)	26370
Multi-Mount Winch Frame (ZEON 8, ZEON 10)	
Front Receiver (Must be Rev. BO or later)	60268
'07-14 TAHOE. SUBURBAN. AVALANCHE WITHOUT CLADD	ING.
'07-14 TAHOE, SUBURBAN, AVALANCHE WITHOUT CLADD 1/2 TON ONLY, 2WD & 4WD	
1/2 TON ONLY, 2WD & 4WD  Gen I Trans4mer Grille Guard; Black	74140
1/2 TON ONLY, 2WD & 4WD  Gen I Trans4mer Grille Guard; Black  Angled Light Bar; Black	74140 73745
1/2 TON ONLY, 2WD & 4WD  Gen I Trans4mer Grille Guard; Black  Angled Light Bar; Black  Brush Guards; Black (Three-Bar Wrap Around)	74140 73745 74830
1/2 TON ONLY, 2WD & 4WD  Gen I Trans4mer Grille Guard; Black  Angled Light Bar; Black	74140 73745 74830
1/2 TON ONLY, 2WD & 4WD  Gen I Trans4mer Grille Guard; Black	74140 73745 74830 29397
1/2 TON ONLY, 2WD & 4WD  Gen I Trans4mer Grille Guard; Black	74140 73745 74830 29397
1/2 TON ONLY, 2WD & 4WD  Gen I Trans4mer Grille Guard; Black	74140 73745 74830 29397
1/2 TON ONLY, 2WD & 4WD  Gen I Trans4mer Grille Guard; Black	74140 73745 74830 29397 29394
1/2 TON ONLY, 2WD & 4WD  Gen I Trans4mer Grille Guard; Black	
1/2 TON ONLY, 2WD & 4WD  Gen I Trans4mer Grille Guard; Black	74140 73745 29397 29394 76420 74830
1/2 TON ONLY, 2WD & 4WD  Gen I Trans4mer Grille Guard; Black	74140 73745 29397 29394 76420 74830
1/2 TON ONLY, 2WD & 4WD  Gen I Trans4mer Grille Guard; Black	74140 73745 29397 29394 76420 73745 74830 29397
1/2 TON ONLY, 2WD & 4WD  Gen I Trans4mer Grille Guard; Black	74140 73745 74830 29394 76420 73745 74830 29394
1/2 TON ONLY, 2WD & 4WD  Gen I Trans4mer Grille Guard; Black	
1/2 TON ONLY, 2WD & 4WD  Gen I Trans4mer Grille Guard; Black	
1/2 TON ONLY, 2WD & 4WD  Gen I Trans4mer Grille Guard; Black	
1/2 TON ONLY, 2WD & 4WD  Gen I Trans4mer Grille Guard; Black	
1/2 TON ONLY, 2WD & 4WD  Gen I Trans4mer Grille Guard; Black	
1/2 TON ONLY, 2WD & 4WD  Gen I Trans4mer Grille Guard; Black	
1/2 TON ONLY, 2WD & 4WD  Gen I Trans4mer Grille Guard; Black	
1/2 TON ONLY, 2WD & 4WD  Gen I Trans4mer Grille Guard; Black	
1/2 TON ONLY, 2WD & 4WD  Gen I Trans4mer Grille Guard; Black	
1/2 TON ONLY, 2WD & 4WD  Gen I Trans4mer Grille Guard; Black	
1/2 TON ONLY, 2WD & 4WD  Gen I Trans4mer Grille Guard; Black	
1/2 TON ONLY, 2WD & 4WD  Gen I Trans4mer Grille Guard; Black	

Receiver; Black (use with Trans4mer only)	
(ZEON, 9.5cti, 9.5xp, XD9i, XD9, M8, VR12, VR10, VR8)	
Winch Carrier; Black (M12, M8274-50)	6202
Multi-Mount Winch Frame (9.5xp, XD9i, XD9, M8, M6, VR10, VR8) (V)	
Multi-Mount Winch Frame (ZEON 8, ZEON 10)	89990
Front Receiver	60268
'15-19 COLORADO	
Semi-Hidden Mount Kit	103210
'16-18 SIERRA 1500, 2WD & 4WD	
Gen II Trans4mer	
Bracket Kit (Required) Winch Mount Plate; Mid-Frame; Black	98400
(ZEON, 9.5cti, 9.5xp, XD9i, XD9, M8, VR12, VR10, VR8)	88240
Grille Guard Kit, Black	9200
Headlamp Guard Kit, Black	
Light Bar Kit, Black (31)	
Receiver Kit, Black	80149
Ascent front bumper	
(ZEON, 9.5cti, 9.5xp, XD9i, XD9, M8, VR12, VR10, VR8)	
Baja Grille Guard Tube	
<u> </u>	30331
'14-15 SIERRA 1500, 2WD & 4WD	
Gen II Trans4mer	0176
Bracket Kit (Required)	91/60
VVIII.TI MOUTIL PIALE; MIU-FIAITIE; BIALK (ZEON, 9.5cti, 9.5xp, XD9i, XD9, M8, VR12, VR10, VR8)	88240
Grille Guard Kit, Black	
Headlamp Guard Kit, Black	91770
Light Bar Kit, Black (31)	8014
Receiver Kit, Black	80149
Ascent rear bumper	96550
'07-13 SIERRA 1500 1/2 TON, 2WD & 4WD	
Gen I Trans4mer Grille Guard; Black	
Angled Light Bar; Black	7374!
Gen I Trans4mer Grille Guard; Stainless	
Receiver, Black (use with Trans4mer only)	2939
Winch Carrier; Black	2020
(ZEON, 9.5cti, 9.5xp, XD9i, XD9, M8, VR12, VR10, VR8) Winch Carrier; Black (M8274-50 only)	29394 6202
'03-06, '07 "CLASSIC" GMC 1500 SIERRA 1/2 TON, 2WD	
Gen I Trans4mer Grille Guard; Black	
Angled Light Bar; Black	
Aligien right dat: Diack	
Brush Guards; Black (Three-Bar Wrap Around) Winch Carrier: Black	2020
Brush Guards; Black (Three-Bar Wrap Around) Winch Carrier; Black (ZEON, 9.5cti, 9.5xp, XD9i, XD9, M8, VR12, VR10, VR8)	
Brush Guards; Black (Three-Bar Wrap Around)	
Brush Guards; Black (Three-Bar Wrap Around)	
Brush Guards; Black (Three-Bar Wrap Around)	6202
Brush Guards; Black (Three-Bar Wrap Around) Winch Carrier: Black	6202
Brush Guards; Black (Three-Bar Wrap Around)	6202 <sup>2</sup> 94030 90110
Brush Guards; Black (Three-Bar Wrap Around)	94030 94030 90110
Brush Guards; Black (Three-Bar Wrap Around)	94030 90110 88240
Brush Guards; Black (Three-Bar Wrap Around)	94030 90110 88240 91409
Brush Guards; Black (Three-Bar Wrap Around)	94030 90110 88240 91401 85491
Brush Guards; Black (Three-Bar Wrap Around)	94030 90110 88240 91400 85491 84781
Brush Guards; Black (Three-Bar Wrap Around)	94030 90110 88240 9140! 8549! 8478! 9416!

Winch Carrier Kit; Large Frame; Stainless (16.5ti, M15, M12, M8274-50) ......90115

... 39190

397 MOUNTING SYSTEMS FOOTNOTES:

394 (V) 20'/6m Power Lead (PN 32963) or 24'/8m Power Lead (PN 32966) required for winching from rear

(31) Not compatible when installing M8274-50 winch

# CHEVROLET/GMC

# MOUNTING SYSTEMS FOOTNOTES:

- (J) Must be revision #BØ for 9000 winch PN 27550 or 28500
- (S) For 2WD trucks the bumper or grille guard will match the front-end styling of the truck. However, the frame brackets will not fit and will require significant
- (V) 20'/6m Power Lead (PN 32963) or 24'/8m Power Lead (PN 32966) required for winching from rear
- (3) GMC SLE, SLS and SLT require slots to be cut into plastic bumper cover
- (21) Roller Fairlead Cover 25580 is highly recommended (31) Not compatible when installing M8274-50 winch
- (\*) Cannot be used with winch carrier when winch is mounted

# MOUNTING SYSTEMS (CONTINUED) Winch Carrier Kit; Mid Frame; Stainless

(ZEUN, 9.5cti, 9.5xp, XU9i, XU9, M8, VR12, VR1U, VR8)	
Grille Guard Kit; Stainless	
Short Grille Guard Kit; Stainless (31)	84790
Headlamp Guard Kit; Stainless	94166
Light Bar Kit; Stainless (31)	80148
Receiver Kit; Black	201/0
Receiver Rit, Diack	00143
Heavy Duty Bumper With Grille/Brush Guard, Black	
(16.Šti, M15, M12)	95225
Heavy Duty Bumper Without Grille/Brush Guard, Black (16.5ti, M15, M12)	
(16.5ti, M15, M12)	95230
Account front humbor	
Ascent front bumper (7FON 9 5ct; 9 5yn XD9; XD9 M8 VR12 VR10 VR8)	99152
(ZEON, 9.5cti, 9.5xp, XD9i, XD9, M8, VR12, VR10, VR8)	100476
Ascent rear bumper	96550
<u> </u>	
'11-14 GMC SIERRA 2500HD & 3500, 2WD & 4WD	
Gen II Trans4mer	
Bracket Kit (Required)	90165
Winch Carrier Kit; Large Frame; Black (16.5ti, M15, M12, M8274-50)	
Winch Carrier Kit; Mid-Frame; Black	30110
(ZEON, 9.5cti, 9.5xp, XD9i, XD9, M8, VR12, VR10, VR8)	88740
Winch Carrier kit; Industrial; Black (Series 15, 12, 9)	
Grille Guard Kit; Black	85495
Short Grille Guard Kit; Black (31)	84/85
Headlamp Guard Kit; Black	85505
Light Bar Kit; Black (31)	80143
Receiver Kit; Black	80149
Bracket Kit (Required)	
Winch Carrier Kit; Large Frame; Stainless (16.5ti, M15, M12, M8274-50).	
Winch Carrier Kit, Large Frame, Stainless Winch Carrier Kit, Mid Frame, Stainless	
(ZEON, 9.5cti, 9.5xp, XD9i, XD9, M8, VR12, VR10, VR8)	88745
Grille Guard Kit; Stainless	
Short Grille Guard Kit; Stainless (31)	
Headlamp Guard Kit; Stainless	85510
Light Bar Kit; Stainless (31)	80148
Receiver Kit; Black	80149
Haarry Duty Droman With Calle / Drovah Creard Disale	
Heavy Duty Bumper With Grille/Brush Guard, Black (16.5ti, M15, M12)	95225
Heavy Nuty Rumner Without Grille/Brush Guard, Black	55225
Heavy Duty Bumper Without Grille/Brush Guard, Black (16.5ti, M15, M12)	95230
Ascent rear bumper (2014 only)	
Ascent rear bumper (2014 only)	96550
'07-10 GMC SIERRA 2500HD & 3500, 2WD & 4WD	
Gen I Trans4mer Grille Guard; Black	
Angled Light Bar; Black	
Receiver, Black (use with Trans4mer only)	29397
Winch Carrier; Black (ZEON, 9.5cti, 9.5xp, XD9i, XD9, M8, VR12, VR10, VR8)	20201
(ZEUN, 3.5LI, 3.5XP, AD3I, AD3, MO, VRIZ, VRIU, VRO)	23334
Winch Carrier; Black (16.5ti, M15, M12, M8274)	b2U2/
Ascent rear bumper	96550
<u>'</u>	
'03-06, '07 "CLASSIC" GMC SIERRA 2500HD & 3500, 2WD	& 4WD
Gen I Trans4mer Grille Guard; Black	76248
Angled Light Bar; Black	
Brush Guards; Black (Three-Bar Wrap Around)	
Receiver, Black (use with Trans4mer only)	
	2J33/
Winch Carrier; Black (ZEON, 9.5cti, 9.5xp, XD9i, XD9, M8, VR12, VR10, VR8)	29294
Winch Carrier; Black (16.5ti, M15, M12, M8274)	02U2/
Multi-Mount Winch Frame (9.5xp, XD9i, XD9, M8, VR10, VR8) (V)	26370
Multi-Mount Winch Frame (ZEON 8, ZEON 10)	
	XYYYY
Front Receiver	

'03-06 GMC SIERRA 1500HD, 2500 (NON-HD) 2WD & 4WD	
Multi-Mount Winch Frame (9.5xp, XD9i, XD9, M8, M6, VR10, VR8) (V)	26370
Multi-Mount Winch Frame (ZEON 8, ZEON 10)	.89990
Front Receiver (must be Rev. BO or later)	65150
'99-02 GMC SIERRA, '00-06 YUKON, YUKON XL, 1/2 TON ON 2WD & 4WD (EXCLUDES DENALI)	ILY,
Gen I Trans4mer Grille Guard, Black	39477
Angled Light Bar, Black	73745
Brush Guards, Black (Two-Bar Wrap Around)	67730
Receiver, Black only (use with Trans4mer only)	29397
Winch Carrior: Black	

Hidden Mount (ZEON, ZEON Platinum, VR, 9.5cti, 9.5xp, XD9, M8) (21)
Winch Carrier; Black (M12, M8274-50)62027
(ZEON, VR12, VR10, 9.5cti, 9.5xp, XD9i, XD9, M8, VR8)29394

'99-02 GMC SIERRA, '00-06 YUKON XL, 3/4 TON ONLY, 2WD & 4WD; '01-02 1500HD CREW CAB	
Gen I Trans4mer Grille Guard, Black	60319
Angled Light Bar, Black	73745
Brush Guards, Black (Two-Bar Wrap Around)	67730
Receiver, Black only (use with Trans4mer only)	29397
Winch Carrier; Black (ZEON, VR12, VR10, 9.5cti, 9.5xp, XD9i, XD9, M8, VR8)	29394
Winch Carrier; Black (M12, M8274-50)	62027
Multi-Mount Winch Frame (9.5xp, XD9i, XD9, M8, M6, VR8) (V)	26370
Multi-Mount Winch Frame (ZEON 8, ZEON 10)	89990
Front Receiver	60268

### '88-99 CHEV/GMC K-SERIES 4X4 PICKUP 1/2, 3/4, 1 TON, '92-99 4X4 BLAZER, YUKON, SUBURBAN, TAHDE (EXCLUDES R/V 1 TON & 2WD C3500 HD, NEW DESIGN '99 SILVERADO)

Gen I Trans4mer Grille Guard, Black (S)	29753
Light Bar, Black (*)	29169
Brush Guards, Black (Non-Wrap Around)	29768
Winch Carrier; Black (ZEON, 9.5cti, 9.5xp, XD9i, XD9, M8, VR12, VR10, VR8)	29165
Multi-Mount Winch Frame (9.5xp, XD9i, XD9, M8, VR10, VR8) (V)	26370
Multi-Mount Winch Frame (ZEON 8, ZEON 10)	89990
Front Receiver	25897

<b>Aulti-Mount</b> Winch Frame (9.5xp, XD9i, XD9, M8, VR10, VR8) (\	/)2b3/l
Aulti-Mount Winch Frame (ZEON 8, ZEON 10)	75330
Front Receiver	2585!

14-97 S-SERIES & SONOMA 4X4 PICKUP; '95-97 B	LAZER IIMM
IX4 ONLY. INCLUDES ZR2 & HIGHRIDER	

Gen I Trans4mer Grille Guard, Black (3)	30090
Light Bar, Black (*)	29169
Brush Guards, Black (Non-Wrap Around)	30146
Winch Carrier (XD9i, XD9, M8, VR10, VR8) (J)	29165

# CHEVROLET/GMC

<b>4WD HUBS</b>	Year	Cautionary	Spline	Standard	Premium	Spindle Nut Kit Std/Prem	Hub Sei	Hub Service Kit	
		Footnotes	Count	Manual PN	Manual PN		Std	Prem	
Blazer, Jimmy, Suburban	'69-91	G, H	19	9790	20990	32720	11967	20825	
1/2 Ton Pickup	'69-87	G, H	19	9790	20990	32720	11967	20825	
3/4 Ton Pickup	'60-76	G	19		9072			7302	
3/4 Ton Pickup	'77-87	G, H	19	9790	20990	32720	11967	20825	
1 Ton Pickup	'76-87	Н	30	11690	38826	32721	11714		
1 Ton Pickup, V-Series Crew Cab	'88-90	Н	30	11690	38826	32721	11714		
Geo Tracker	'89-00	J	26	39198	34581			7309	
					-		-		

### 4WD HUBS FOOTNOTES:

- (G) Vehicles with full-time 4WD will require a transfer case conversion kit
- (H) When replacing automatic 3 hole cap screw hubs with manual hubs, you must purchase corresponding spindle nut conversion kit per application chart (J) Not for front axle

disconnect systems

FLARES	Year	Part Number	Long or Short bed
Chevy Colorado	2016+	102024	long bed
Chevy Colorado	2016+	102025	short bed
Chevy Silverado 1500	2014-18	102022	standard and long bed
Chevy Silverado 1500	2014-18	102023	short bed
Chevy Silverado 1500	2019	102542	
GMC Sierra 1500	2016+	102026	standard and long bed
GMC Sierra 1500	2016+	102027	short bed

# DODGE/RAM TRUCKS

# **MOUNTING SYSTEMS**

'19 RAM 1500 2WD & 4WD (NEW BODY STYLE)  Ascent front bumper (ZEON, VR12, VR10, 9.5cti, 9.5xp, XD9i, XD9, M8, VR8)	
Ascent front bumper	
Baja Grille Guard Tube	100472
'09-18 RAM 1500 2WD & 4WD (INCLUDES '19 CLASSI	C BODY)
Gen II Trans4mer	
Bracket Kit (Required)	9013!
Winch Carrier Kit, Mid Frame, Black	0024
(ZEON, VR12, VR10, 9.5cti, 9.5xp, XD9i, XD9, M8, VR8)	
Short Grille Guard Kit, Black	
Headlamp Guard Kit, Black	
Light Bar Kit, Black	
Receiver Kit, Black	
Bracket Kit (Required)	
Winch Carrier Kit, Mid Frame, Stainless	
(ZEON, VR12, VR10, 9.5cti, 9.5xp, XD9i, XD9, M8, VR8)	8824
Grille Guard Kit, Stainless	8161!
Short Grille Guard Kit, Stainless	8479
Headlamp Guard Kit, Stainless	8162
Light Bar Kit, Stainless	8014
Receiver Kit, Black	8014
Ascent front bumper ('13-18 only)	
(ZEON, VR12, VR10, 9.5cti, 9.5xp, XD9i, XD9, M8, VR8)	10092
Baja Grille Guard Tube ('13-18 only)	
Ascent rear bumper ('10-17 only)	0044

'06-08 DODGE RAM 1500 2WD & 4WD INCLUDING "SPORT'	' PACKAGE
Gen I Trans4mer Grille Guard, Black (30)	75515
Angled Light Bar, Black	73745
Brush Guards, Black (Two-Bar Wrap Around)	72470
Receiver, Black only (use with Trans4mer only) (32)	29397
Winch Carrier Kit, Mid Frame; Black (ZEON, VR12, VR10, 9.5cti, 9.5xp, XD9i, XD9, M8, VR8) (32) Winch Carrier; Black (M8274-50 only) (32)	
'02-05 DODGE RAM 1500 2WD & 4WD INCLUDING "SPORT"	PACKAGE
Gen I Trans4mer Grille Guard, Black	76251
Angled Light Bar, Black	73745
Receiver, Black only (use with Trans4mer only) (32)	29397

Winch Carrier Kit, Mid Frame; Black (ZEON, VR12, VR10, 9.5cti, 9.5xp, XD9i, XD9, M8, VR8) (32) Winch Carrier; Black (M8274-50 only) (32)	
Hidden Mount (ZEON, ZEON Platinum, VR, 9.5cti, 9.5xp, XD9, M8)	63670
'11-18 DODGE RAM HD 4500 & 5500	
Gen II Trans4mer	
Bracket Kit (Required)	.94329
Winch Carrier Kit, Large Frame, Black (16.5ti, M15, M12, M8274-50)	. 90110
Winch Carrier Kit, Mid Frame, Black	
(ZEON, VR12, VR10, 9.5cti, 9.5xp, XD9i, XD9, M8, VR8)	88240
Winch Carrier kit; Industrial; Black (Series 15, 12, 9)	.91405
Grille Guard Kit, Black	81610
Short Grille Guard Kit, Black (31)	84785

Winch Carrier Kit, Large Frame, Stainless (16.5ti, M15, M12, M8274-50) ......90115

Headlamp Guard Kit, Black...

Light Bar Kit, Black (31).

Receiver Kit, Black..

Bracket Kit (Required) ..

MOUNTING SYSTEMS FOOTNOTES:

(10) Not compatible with M8274-50 winch plate 21395

(30) Additional drilling/ grinding required for factory tow hook equipped vehicles. (31) Not compatible when

installing M8274-50 winch (32) Will not retain factory

tow hooks

. 82695

...80143

...80149

# DODGE/RAM TRUCKS

# MOUNTING SYSTEMS FOOTNOTES:

(V) 20'/6m Power Lead (PN 32963) or 24'/8m Power Lead (PN 32966) required for winching from rear.

(10) Not compatible with M8274-50 winch plate 21395

(32) Will not retain factory tow hooks

# MOUNTING SYSTEMS (CONTINUED) Winch Carrier Kit, Mid Frame, Stainless

irille Guard Kit, Stainless		Bracke
Headlamp Guard Kit, Stainlessight Bar Kit, Stainless (31)	2/79N	Winch
ight Bar Kit, Stainless (31)		Winch
	82700	(ZEOI
Receiver Kit, Black	80148	Grille
	80149	Short
eavy Duty Bumper With Grille/Brush Guard, Black (10) (16.5ti, M15, M12)		Head Light
(16.5ti, M15, M12)	85886	Recei
eavy Duty Bumper Without Grille/Brush Guard, Black (10) (16.5ti, M15, M12)		Heavy
19 RAM RAM HD 2500 & 3500 2WD & 4WD (NEW BODY ST	YLE)	(16.5
scent front bumper (ZEON, VR12, VR10, 9.5cti, 9.5xp, XD9i, XD9, M8, VR8)	.104256	<b>Heavy</b> (16.5
aja Grille Guard Tube		Ascent
en III Trans4mer		Baja G
id Frame Winch Carrier + Heavy Duty Bracket, Black (Required)		Ascent
EON, VR12, VR10, 9.5cti, 9.5xp, XD9, XD9i, M8, VR8)	.104289	ASCEIR
Center Grille Guard for Mid Frame Kit, Black (Optional)		'06-0
Full Grille Guard for Mid Frame Kit, Black (Optional)		MEG
arge Frame Winch Carrier + Heavy Duty Bracket, Black (Required)		Gen I 1
6.5ti, M15, M12, M8274)	.104288	Angle
Center Grille Guard for Large Frame Kit, Black (Optional)		Brusl
Full Grille Guard for Large Frame Kit, Black (Optional)		Receiv
		Winch
13-18 RAM HD 2500 & 3500 2WD & 4WD		(ZEOI
en II Trans4mer		Winch
racket Kit (Required)	92130	'06-0
inch Carrier Kit, Large Frame, Black (16.5ti, M15, M12, M8274-50)	90110	MEG
/inch Carrier Kit, Mid Frame, Black	00240	PACK
(ZEON, VR12, VR10, 9.5cti, 9.5xp, XD9i, XD9, M8, VR8)		Gen I 1
finch Carrier kit; Industrial; Black (Series 15, 12, 9)		Angle
Grille Guard Kit, Black		Brush
Short Grille Guard Kit, Black		Receiv
Headlamp Guard Kit, Black	82695	Winch
ight Bar Kit, Black	80143	(ZEOI
Receiver Kit, Black		Winch
racket Kit (Required)		102.0
/inch Carrier Kit, Large Frame, Stainless (16.5ti, M15, M12, M8274-50)	90115	'03-0 "SPOR
linah Camian I/it Mid France Ctainless		
/inch Carrier Kit, Mid Frame, Stainless (7EON, VR12, VR10, 9.5rti, 9.5xp, XD9i, XD9, M8, VR8)	88245	
(ZEON, VR12, VR10, 9.5cti, 9.5xp, XD9i, XD9, M8, VR8)	88245 81615	Gen I 1
(ZEON, VR12, VR10, 9.5cti, 9.5xp, XD9i, XD9, M8, VR8)	81615	Gen I 1 Angle
(ZEON, VR12, VR10, 9.5cti, 9.5xp, XD9i, XD9, M8, VR8) Jrille Guard Kit, Stainless Short Grille Guard Kit, Stainless	81615 84790	<b>Gen I 1</b> Angle Receiv
(ZEON, VR12, VR10, 9.5cti, 9.5xp, XD9i, XD9, M8, VR8)	81615 84790 82700	<b>Gen I</b> 1 Angle Receiv Winch
(ZEON, VR12, VR10, 9.5cti, 9.5xp, XD9i, XD9, M8, VR8)	81615 84790 82700 80148	<b>Gen I</b> 1 Angle Receiv Winch (ZEOI
(ZEON, VR12, VR10, 9.5cti, 9.5xp, XD9i, XD9, M8, VR8)  Grille Guard Kit, Stainless  Headlamp Guard Kit, Stainless  Headlamp Guard Kit, Stainless  Receiver Kit, Black	81615 84790 82700 80148	
(ZEON, VR12, VR10, 9.5cti, 9.5xp, XD9i, XD9, M8, VR8)  Jrille Guard Kit, Stainless  Short Grille Guard Kit, Stainless  Headlamp Guard Kit, Stainless  Light Bar Kit, Stainless  Receiver Kit, Black  Leavy Duty Bumper With Grille/Brush Guard, Black (10)	81615 84790 82700 80148 80149	Gen I 1 Angle Receiv Winch (ZEO) Winch
(ZEON, VR12, VR10, 9.5cti, 9.5xp, XD9i, XD9, M8, VR8)  Jrille Guard Kit, Stainless  Short Grille Guard Kit, Stainless  Headlamp Guard Kit, Stainless  Headl	81615 84790 82700 80148 80149	Gen I 1 Angle Receiv Winch (ZEOI Winch
(ZEON, VR12, VR10, 9.5cti, 9.5xp, XD9i, XD9, M8, VR8)	81615 84790 82700 80148 80149	Gen I 1 Angle Receiv Winch (ZEO) Winch Multi- Multi- Front
(ZEON, VR12, VR10, 9.5cti, 9.5xp, XD9i, XD9, M8, VR8)  Grille Guard Kit, Stainless  Headlamp Guard Kit, Stainless  Receiver Kit, Stainless  Receiver Kit, Black  Revery Duty Bumper With Grille/Brush Guard, Black (10) (16.5ti, M15, M12)  Reavy Duty Bumper Without Grille/Brush Guard, Black (10) (16.5ti, M15, M12)	81615 84790 82700 80148 80149 85886 85882	Gen I 1 Angle Receiv Winch (ZEOI Winch  Multi- Multi- Front
(ZEON, VR12, VR10, 9.5cti, 9.5xp, XD9i, XD9, M8, VR8)  Grille Guard Kit, Stainless  Headlamp Guard Kit, Stainless  Headlamp Guard Kit, Stainless  Receiver Kit, Stainless  Receiver Kit, Black  Revenue With Grille/Brush Guard, Black (10)  (16.5ti, M15, M12)  Reavy Duty Bumper Without Grille/Brush Guard, Black (10)  (16.5ti, M15, M12)  Scent front bumper (ZEON, VR12, VR10, 9.5cti, 9.5xp, XD9i, XD9, M8, VR8)	81615 84790 82700 80148 80149 85886 85882	Gen I 1 Angle Receiv Winch (ZEOI Winch Multi- Multi- Front '94-0 TON
(ZEON, VR12, VR10, 9.5cti, 9.5xp, XD9i, XD9, M8, VR8)	81615 84790 82700 80148 80149 85886 85882 100923	Gen 11 Angla Receiv Winch (ZEOI Winch Multi- Front '94-0 TON EXCL
(ZEON, VR12, VR10, 9.5cti, 9.5xp, XD9i, XD9, M8, VR8)	81615 84790 82700 80148 80149 85886 85882 100923 100473 96445	Gen 11 Angla Receiv Winch (ZEOI Winch Multi- Front '94-0 TON EXCL
(ZEON, VR12, VR10, 9.5cti, 9.5xp, XD9i, XD9, M8, VR8)  Grille Guard Kit, Stainless  Headlamp Guard Kit, Stainless  Headlamp Guard Kit, Stainless  Receiver Kit, Stainless  Receiver Kit, Black  Receiver Kit, Stainless	81615 84790 82700 80148 80149 85886 85882 100923 100473 96445	Gen 11 Angle Receiv Winch (ZEOI Winch Multi- Front '94-0 EXCL Gen 11 Angle
(ZEON, VR12, VR10, 9.5cti, 9.5xp, XD9i, XD9, M8, VR8)  Grille Guard Kit, Stainless  Headlamp Guard Kit, Stainless  Headlamp Guard Kit, Stainless  Receiver Kit, Stainless  Receiver Kit, Black  Revenue With Grille/Brush Guard, Black (10)  (16.5ti, M15, M12)  Reavy Duty Bumper Without Grille/Brush Guard, Black (10)  (16.5ti, M15, M12)  Scent front bumper (ZEON, VR12, VR10, 9.5cti, 9.5xp, XD9i, XD9, M8, VR8)	81615 84790 82700 80148 80149 85886 85882 100923 100473 96445	Gen I 1 Angle Receiv Winch (ZEO) Winch Multi- Multi- Front '94-0 TON EXCL Gen I 1 Angle Receiv
(ZEDN, VR12, VR10, 9.5cti, 9.5xp, XD9i, XD9, M8, VR8)  Grille Guard Kit, Stainless  Headlamp Guard Kit, Stainless  Headlamp Guard Kit, Stainless  Receiver Kit, Stainless  Receiver Kit, Black  Revery Duty Bumper With Grille/Brush Guard, Black (10)  (16.5ti, M15, M12)  Recent front bumper (ZEON, VR12, VR10, 9.5cti, 9.5xp, XD9i, XD9, M8, VR8)  aja Grille Guard Tube  scent rear bumper (14-18 only)  scent rear bumper (2013 only)  10-12 RAM HD 2500 & 3500 2WD & 4WD  en Il Trans4mer	81615 84790 82700 80148 80149 85886 85882 .100923 .100473 96445 96440	Gen 11 Angle Receiv Winch (ZEOI Winch Multi- Front '94-0 TON EXCL Gen 11 Angle Receiv Winch
(ZEON, VR12, VR10, 9, Scti, 9, Sxp, XD9i, XD9, M8, VR8)	81615 84790 82700 80148 80149 85886 85882 .100923 .100473 96445 96440	Gen 11 Angle Receiv Winch (ZEOI Winch Multi- Front  '94-0 TON EXCL Gen 11 Angle Receiv Winch (ZEOI
(ZEDN, VR12, VR10, 9.5cti, 9.5xp, XD9i, XD9, M8, VR8)	81615 84790 82700 80148 80149 85886 85882 .100923 .100473 96445 96440	Gen 11 Angle Receiv Winch (ZEOI Winch Multi- Front '94-0 TON EXCL Gen 11 Angle Receiv Winch (ZEOI Winch
(ZEON, VR12, VR10, 9.5cti, 9.5xp, XD9i, XD9, M8, VR8)	81615 84790 82700 80148 80149 85886 85882 .100923 .100473 96445 96440	Gen 11 Angle Receiv Winch (ZEO) Winch Multi- Front '94-0 TON EXCL Gen 11 Angle Receiv Winch (ZEO) Winch
(ZEON, VR12, VR10, 9.5cti, 9.5xp, XD9i, XD9, M8, VR8)	81615 84790 82700 80148 80149 85886 85882 .100923 .100473 96445 96440 90150 90110 88240	Gen 11 Angle Receiv Winch (ZEO' Winch  Multi- Multi- Front  '94-0 TON EXCL  Gen 11 Angle Receiv Winch (ZEO' Winch  Multi- Multi- Multi- Multi-
(ZEON, VR12, VR10, 9.5cti, 9.5xp, XD9i, XD9, M8, VR8)	81615 84790 82700 80148 80149 85886 85882 .100923 .100473 96445 99440 90150 90110 88240 91405	Gen I 1 Angle Receiv Winch (ZEO' Winch  Multi- Multi- Front '94-0 TON EXCL  Gen I 1 Angle Receiv Winch (ZEO' Winch  Multi-
(ZEON, VR12, VR10, 9, Scti, 9, Sxp, XD9i, XD9, M8, VR8)  Grille Guard Kit, Stainless  Headlamp Guard Kit, Stainless  Headlamp Guard Kit, Stainless  Receiver Kit, Stainless  Receiver Kit, Black  Receiver Kit, Black  Reavy Duty Bumper With Grille/Brush Guard, Black (10) (16.5ti, M15, M12)  Reavy Duty Bumper Without Grille/Brush Guard, Black (10) (16.5ti, M15, M12)  Scent front bumper (ZEON, VR12, VR10, 9.5cti, 9.5xp, XD9i, XD9, M8, VR8)  Aaja Grille Guard Tube  Scent rear bumper (14-18 only)  Scent rear bumper (2013 only)  10-12 RAM HD 2500 & 3500 2WD & 4WD  Ren Il Trans4mer  Fracket Kit (Required)  Finch Carrier Kit, Mid Frame, Black (16.5ti, M15, M12, M8274-50)  Finch Carrier Kit, Mid Frame, Black (2EON, VR12, VR10, 9.5ti, 9.5xp, XD9i, XD9, M8, VR8)  Finch Carrier Kit, Mid Frame, Black (16.5ti, M15, M12, M8274-50)  Finch Carrier Kit, Mid Frame, Black (2EON, VR12, VR10, 9.5ti, 9.5xp, XD9i, XD9, M8, VR8)  Finch Carrier Kit, Industrial; Black (Series 15, 12, 9)  Finch Carrier Kit, Industrial; Black (Series 15, 12, 9)  Finch Carrier Kit, Black	81615 84790 82700 80148 80149 85886 85882 .100923 .100473 96445 991405 90110 88240 91405 81610	Gen 11 Angle Receiv Winch (ZEO) Winch Multi- Fron '94-0 TON EXCL Gen 11 Angle Receiv Winch (ZEO) Winch Multi- Multi- Multi- Multi-
(ZEON, VR12, VR10, 9.5cti, 9.5xp, XD9i, XD9, M8, VR8)	81615 84790 82700 80148 80149 85886 85882 .100923 .100473 96445 991405 90150 91100 88240 91405 81610 81610	Gen 11 Angle Receiv Winch (ZEO) Winch Multi- Fron '94-0 TON EXCL Gen 11 Angle Receiv Winch (ZEO) Winch Multi- Multi- Multi- Multi-

Receiver Kit, Black	80149
racket Kit (Required)	
Vinch Carrier Kit, Large Frame, Stainless (16.5ti, M15, M12, M8274-50).	90115
Vinch Carrier Kit, Mid Frame, Stainless (ZEON, VR12, VR10, 9.5cti, 9.5xp, XD9i, XD9, M8, VR8)	99745
Grille Guard Kit, Stainless	
Short Grille Guard Kit, Stainless	
Headlamp Guard Kit, Stainless	
Light Bar Kit, Stainless	80148
Receiver Kit, Black	80149
leavy Duty Bumper With Grille/Brush Guard, Black (10) (16.5ti, M15, M12)	85886
leavy Duty Bumper Without Grille/Brush Guard, Black (10) (16.5ti, M15, M12)	85882
scent front bumper (ZEON, VR12, VR10, 9.5cti, 9.5xp, XD9i, XD9, M8, VR8)	100923
aja Grille Guard Tube	
scent rear bumper	
06-09 DODGE RAM HD 2500 & 3500 2WD & 4WD; INCLUC MEGACAB & MEGACAB 1500 (EXCLUDES "SPORT" PACKAO	ING (F)
ien I Trans4mer Grille Guard, Black	
Angled Light Bar, Black	
Brush Guards, Black (Two-Bar Wrap Around)	
Leceiver, Black only (use with Trans4mer only) (32)	29397
Vinch Carrier; Black (ZEON, VR12, VR10, 9.5cti, 9.5xp, XD9i, XD9, M8, VR8) (32)	29394
Vinch Carrier; Black (16.5ti, M15, M12, M8274-50) (32)	62027
06-09 DODGE RAM HD 2500 & 3500 2WD & 4WD; INCLUD MEGACAB & MEGACAB 1500 *LARAMIE ONLY* (EXCLUDES PACKAGE)	ING "SPORT"
ien I Trans4mer Grille Guard, Black	75790
Angled Light Bar, Black	
Brush Guards, Black (Two-Bar Wrap Around)	
leceiver, Black only (use with Trans4mer only) (32)Vinch Carrier; Black	
(ZEON, VR12, VR10, 9.5cti, 9.5xp, XD9i, XD9, M8, VR8) (32)	
Vinch Carrier; Black (16.5ti, M15, M12, M8274-50) (32)	
03-05 DODGE RAM HD 2500 & 3500 2WD & 4WD (EXCLUI SPORT" PACKAGE)	DES
en I Trans4mer Grille Guard, Black	
Angled Light Bar, Black	73745
leceiver, Black only (use with Trans4mer only) (32)	29397
(ZEON, VR12, VR10, 9.5cti, 9.5xp, XD9i, XD9, M8, VR8) (32)	29394
Vinch Carrier; Black (16.5ti, M15, M12, M8274-50) (32)	
<b>Aulti-Mount</b> Winch Frame (9.5xp, XD9i, XD9, M8, VR10, VR8) (V) (32)	26270
<b>Aulti-Mount</b> Winch Frame (250N 8, ZEON 10) (32) <b>1011</b>	
Front Receiver (factory tow hooks can be used) (32)	
94-02 DODGE RAM 3/4, 1 TON 2WD & 4WD; '94-01 RAM TON 2WD& 4WD (EXCLUDES '02 RAM 1/2 TON NEW BODY EXCLUDES '99-02 "SPORT" PACKAGE)	I/2 'STYLE;
en I Trans4mer Grille Guard, Black	30092
Angled Light Bar, Black	
Receiver, Black only (use with Trans4mer only)	29397
Vinch Carrier; Black (ZEON, VR12, VR10, 9.5cti, 9.5xp, XD9i, XD9, M8, VR8, M6)	29394
Vinch Carrier; Black (M12, M8274-50)	
<b>Aulti-Mount</b> Winch Frame (9.5xp, XD9i, XD9, M8, VR10, VR8) <mark>(V) <b>Aulti-Mount</b> Winch Frame (ZEON 8, ZEON 10)</mark>	
Front Receiver (will not work with factory tow hooks)	

# DODGE/RAM TRUCKS

4WD HUBS	Year	Cautionary	Spline	Standard			vice Kit	
		Footnotes	Count	Manual PN	Manual PN	Std/Prem	Std	Prem
1/2 Ton Pickup	'57-68		19		9072			7302
1/2 Ton Pickup & Ramcharger	'69-74		19	9790	20990		11967	20825
1/2, 3/4 Ton Pickup & Ramcharger	'80-93		19	9790	20990		11967	20825
3/4 Ton Pickup	'90-93		30	11690	38826		11714	11714
3/4 Ton Pickup	'57–74		19		9072			7302
1 Ton Pickup	'90-93		30	11690	38826		11714	11714

FLARES	Year	Part Number	Long or Short bed
Ram 1500	2013-18	102028	
Ram 1500	2019	102541	



# **MOUNTING SYSTEMS**

'19 RANGER (NOT COMPATIBLE WITH ADAPTIVE CRUISE (	CONTROL)
Gen III Trans4mer	
Non-Winch Full Grille Guard, Black	
Mid Frame Winch Carrier + Heavy Duty Bracket, Black (Required)	
ZEON, VR12, VR10, 9.5cti, 9.5xp, XD9, XD9i, M8, VR8)	
Center Grille Guard for Mid Frame Kit, (Optional) Black	
Full Grille Guard for Mid Frame Kit, (Optional) Black	103379
Ascent front bumper	
ZEON, VR12, VR10, 9.5cti, 9.5xp, XD9i, XD9, M8, VR8) (33)	103465
Ascent rear bumper	105863
Baja Grille Guard Tube	104296
'17-19 SUPER DUTY, F-250, F-350, F-450, F-550 (2WD &	4WD)
Gen III Trans4mer	
Non-Winch Bumper Guard, Black	
Non-Winch Full Grille Guard, Black	
Mid Frame Winch Carrier + Heavy Duty Bracket, Black (Required)	
ZEON, VR12, VR10, 9.5cti, 9.5xp, XD9, XD9i, M8, VR8)	
, , , , , , , , , , , , , , , , , , , ,	
Center Grille Guard for Mid Frame Kit, Black (Optional)	103012
Full Grille Guard for Mid Frame Kit, Black (Optional)arge Frame Winch Carrier + Heavy Duty Bracket, Black (Require	103012 d)
Full Grille Guard for Mid Frame Kit, Black (Optional) arge Frame Winch Carrier + Heavy Duty Bracket, Black (Require 16.5ti, M15, M12, M8274)	103012 d) 103010
Full Grille Guard for Mid Frame Kit, Black (Optional)	103012 d) 103010 102957
Full Grille Guard for Mid Frame Kit, Black (Optional)  arge Frame Winch Carrier + Heavy Duty Bracket, Black (Require 16.5ti, M15, M12, M8274)  Center Grille Guard for Large Frame Kit, Black (Optional)  Full Grille Guard for Large Frame Kit, Black (Optional)	103012 d) 103010 102957
Full Grille Guard for Mid Frame Kit, Black (Optional)	103012 d) 103010 102957 103012
Full Grille Guard for Mid Frame Kit, Black (Optional)	103012 d) 103010 102952 103012
Full Grille Guard for Mid Frame Kit, Black (Optional)	103012 d) 103010 102952 103012
Full Grille Guard for Mid Frame Kit, Black (Optional)	103012 d) 103010 10295; 103012 98080 90110
Full Grille Guard for Mid Frame Kit, Black (Optional)	103012 d) 103010 102953 103012 98080 90110
Full Grille Guard for Mid Frame Kit, Black (Optional)	103012 d) 103010 102955 103012 98080 91100 88240 91400
Full Grille Guard for Mid Frame Kit, Black (Optional)	103012 d)103010 10295; 98080 90110 98240 91409
Full Grille Guard for Mid Frame Kit, Black (Optional)	103012 d) 103016 10295; 103012 98086 90116 88246 9140; 98096
Full Grille Guard for Mid Frame Kit, Black (Optional)  arge Frame Winch Carrier + Heavy Duty Bracket, Black (Require 16.5ti, M15, M12, M8274)  Center Grille Guard for Large Frame Kit, Black (Optional)  Full Grille Guard for Large Frame Kit, Black (Optional)  Gen II Trans4mer  Bracket Kit (Required)  Winch Carrier Kit, Large Frame, Black (16.5ti, M15, M12, M8274-50)  Winch Carrier Kit, Mid Frame, Black (16.5ti, M15, M12, M8274-50)  Winch Carrier Kit, Industrial; Black (Series 15, 12, 9)  Winch Carrier Kit, Black  Grille Guard Kit, Black  Short Grille Guard Kit, Black (31)  Headlamp Guard Kit, Black  Light Bar Kit, Black (31)	103012 d)103016 10295; 98086 90110 98096 9440 94096 98099
Full Grille Guard for Mid Frame Kit, Black (Optional)  arge Frame Winch Carrier + Heavy Duty Bracket, Black (Require 16.5ti, M15, M12, M8274)  Center Grille Guard for Large Frame Kit, Black (Optional)  Full Grille Guard for Large Frame Kit, Black (Optional)  Gen II Trans4mer  Bracket Kit (Required)  Winch Carrier Kit, Large Frame, Black (16.5ti, M15, M12, M8274-50)  Winch Carrier Kit, Mid Frame, Black (16.5ti, M15, M12, M8274-50)  Winch Carrier Kit, Industrial; Black (Series 15, 12, 9)  Winch Carrier Kit, Black  Grille Guard Kit, Black  Short Grille Guard Kit, Black (31)  Headlamp Guard Kit, Black  Light Bar Kit, Black (31)  Receiver Kit, Black	103012 d)103016 10295; 98086 90110 98090 9409 9409
Full Grille Guard for Mid Frame Kit, Black (Optional)  Large Frame Winch Carrier + Heavy Duty Bracket, Black (Require 16.5ti, M15, M12, M8274)  Center Grille Guard for Large Frame Kit, Black (Optional)  Full Grille Guard for Large Frame Kit, Black (Optional)  Gen II Trans4mer  Bracket Kit (Required)  Winch Carrier Kit, Large Frame, Black (16.5ti, M15, M12, M8274-50)  Winch Carrier Kit, Mid Frame, Black (PowerPlant 9.5 & 12, ZEON, WR12, VR10, 9.5cti, 9.5xp, XD9i, XD9, M8, VR8)  Winch Carrier Kit; Industrial; Black (Series 15, 12, 9)  Winch Carrier Kit, Black  Short Grille Guard Kit, Black (31)  Headlamp Guard Kit, Black  Light Bar Kit, Black (31)  Receiver Kit, Black  Bracket Kit (Required)	103012 d)103016 102957 98086 90110 981405 98086 980142 98042
Full Grille Guard for Mid Frame Kit, Black (Optional)  Large Frame Winch Carrier + Heavy Duty Bracket, Black (Require 16.5ti, M15, M12, M8274)  Center Grille Guard for Large Frame Kit, Black (Optional)  Full Grille Guard for Large Frame Kit, Black (Optional)  Gen II Trans4mer  Bracket Kit (Required)  Winch Carrier Kit, Large Frame, Black (16.5ti, M15, M12, M8274-50)  Winch Carrier Kit, Mid Frame, Black (16.5ti, M15, M12, M8274-50)  Winch Carrier Kit, Mid Frame, Black (PowerPlant 9.5 & 12, ZEON, WR12, WR10, 9.5cti, 9.5xp, XD9i, XD9, M8, VR8)  Winch Carrier Kit, Industrial; Black (Series 15, 12, 9)  Winch Carrier Kit, Black  Grille Guard Kit, Black (31)  Headlamp Guard Kit, Black (31)  Receiver Kit, Black  Bracket Kit (Required)  Winch Carrier Kit, Large Frame, Stainless (16.5ti, M15, M12, M8274-50)	103012 d)103010 10295; 90110 90110 9140! 98090 98090 8478; 98090
Full Grille Guard for Mid Frame Kit, Black (Optional)  Large Frame Winch Carrier + Heavy Duty Bracket, Black (Require 16.5ti, M15, M12, M8274)  Center Grille Guard for Large Frame Kit, Black (Optional)  Full Grille Guard for Large Frame Kit, Black (Optional)  Gen II Trans4mer  Bracket Kit (Required)  Winch Carrier Kit, Large Frame, Black (16.5ti, M15, M12, M8274-50)  Winch Carrier Kit, Mid Frame, Black (16.5ti, M15, M12, M8274-50)  Winch Carrier Kit, Mid Frame, Black (PowerPlant 9.5 & 12, ZEON, WR12, WR10, 9.5cti, 9.5xp, XD9i, XD9, M8, VR8)  Winch Carrier Kit, Industrial; Black (Series 15, 12, 9)  Winch Carrier Kit, Black  Grille Guard Kit, Black (31)  Headlamp Guard Kit, Black (31)  Receiver Kit, Black  Bracket Kit (Required)  Winch Carrier Kit, Large Frame, Stainless (16.5ti, M15, M12, M8274-50)	103012 d)103016 102957 90110 90110 94109 98090 84785 98014
Full Grille Guard for Mid Frame Kit, Black (Optional)  Large Frame Winch Carrier + Heavy Duty Bracket, Black (Require 16.5ti, M15, M12, M8274)  Center Grille Guard for Large Frame Kit, Black (Optional)  Full Grille Guard for Large Frame Kit, Black (Optional)  Gen II Trans4mer  Bracket Kit (Required)  Winch Carrier Kit, Large Frame, Black (16.5ti, M15, M12, M8274-50)  Winch Carrier Kit, Mid Frame, Black (PowerPlant 9.5 & 12, ZEON, WR12, VR10, 9.5cti, 9.5xp, XD9i, XD9, M8, VR8)  Winch Carrier Kit; Industrial; Black (Series 15, 12, 9)  Winch Carrier Kit, Black  Short Grille Guard Kit, Black (31)  Headlamp Guard Kit, Black  Light Bar Kit, Black (31)  Receiver Kit, Black  Bracket Kit (Required)	103012 d)103012 102957 98086 90110 98090 91405 98090 90145 90145 90145 90145

Headlamp Guard Kit, Stainless	98210
Light Bar Kit, Stainless (31)	80148
Receiver Kit, Black	
Ascent front bumper (ZEON, VR12, VR10, 9.5cti, 9.5xp, XD9i, XD9, M8, VR	18)100918
Baja Grille Guard Tube	100472
Ascent rear bumper	98050
Hidden Mount (16.5ti, M15, M12) (4)	98055
Skirting Kit (required for above kit)	98336
Heavy Duty Bumper With Grille/Brush Guard, Black	
(16.5ti, M15, M12)	99396
Heavy Duty Bumper Without Grille/Brush Guard, Black	
(16.5ti, M15, M12)	99395
'11-16 SUPER DUTY, F-250, F-350, F-450, F-550 (2WD	6 4WD)
Gen II Trans4mer	
Bracket Kit (Required)	90155
Winch Carrier Kit, Large Frame, Black (16.5ti, M15, M12, M8274-50)	90110
Winch Carrier Kit, Mid Frame, Black (ZEON, VR12, VR10, 9.5cti, 9.5xp, XD9i, XD9, M8, VR8)	88240
Winch Carrier Kit; Industrial; Black (Series 15, 12, 9)	91405
Grille Guard Kit, Black	
Short Grille Guard Kit, Black (31)	84785
Headlamp Guard Kit, Black	84795
Light Bar Kit, Black (31)	80143

Winch Carrier Kit, Large Frame, Stainless (16.5ti, M15, M12, M8274-50)......90115

**Ascent** front bumper (ZEON, VR12, VR10, 9.5cti, 9.5xp, XD9i, XD9, M8, VR8)...... 100917

Receiver Kit, Black.

Bracket Kit (Required)..

Receiver Kit, Black...

Baja Grille Guard Tube ..

Ascent rear bumper ..

Grille Guard Kit, Stainless ..

Winch Carrier Kit, Mid Frame, Stainless (ZEON, VR12, VR10, 9.5cti, 9.5xp, XD9i, XD9, M8, VR8).

Short Grille Guard Kit, Stainless (31) ...

Headlamp Guard Kit, Stainless.. Light Bar Kit, Stainless (31)......

**Hidden Mount** (16.5ti, M15, M12) (4). Skirting Kit (required for above kit)...

# MOUNTING SYSTEMS FOOTNOTES:

- (4) Moves factory bumper forward five inches.(31) Not compatible when
- installing M8274-50 winch

  (33) May interfere with adaptive cruise control

154 TRUCK & SUV APPLICATIONS

...80149

.. 90155

...88245

..85060 ..84790

.84980

...80148 ...80149

..100475 ...96290

.. 84515

. 84520



### MOUNTING SYSTEMS FOOTNOTES:

(V) 20'/6m Power Lead (PN 32963) or 24'/8m Power Lead (PN 32966) required for winching from rear.

(4) Moves factory bumper forward five inches. (5) Intended to be sold with

PN 38772. (22) Roller Fairlead Cover

25580 recommended. (24) Cannot be used with optional factory driving lights.

(26) Carrier will block the factory fog/driving lights on vehicles so equipped.

(31) Not compatible when installing M8274-50 (\*1) Moves factory bumper

forward five and a half inches.

(*2)	Intended to be sold with	
	PN 70490.	

MOUNTING SYSTEMS (CONTINUED)	
'08-10 SUPER DUTY, F-250, F-350, F-450, F-550 (2WD &	4WD)
Gen II Trans4mer	
Bracket Kit (Required)	9013
Winch Carrier Kit, Large Frame, Black (16.5ti, M15, M12, M8274-50)	9011
Winch Carrier Kit, Mid Frame, Black (ZEON, VR12, VR10, 9.5cti, 9.5xp, XD9i, XD9, M8, VR8)	8824
Winch Carrier Kit; Industrial; Black (Series 15, 12, 9)	9140
Grille Guard Kit, Black	8014
Short Grille Guard Kit, Black (31)	8514
Headlamp Guard Kit, Black	8014
Light Bar Kit, Black (31)	8014
Receiver Kit, Black	8014
Bracket Kit (Required)	9013
Winch Carrier Kit, Large Frame, Stainless (16.5ti, M15, M12, M8274-50)	9011
Winch Carrier Kit, Mid Frame, Stainless (ZEON, VR12, VR10, 9.5cti, 9.5xp, XD9i, XD9, M8, VR8)	8824
Grille Guard Kit, Stainless	
Light Bar Kit, Stainless (31)	
Receiver Kit, Black	
Gen I Trans4mer Grille Guard, Black	7581
Angled Light Bar, Black	7374
Receiver, Black only (use with Trans4mer only)	2939
Winch Carrier; Black	
(ZEON, VR12, VR10, 9.5cti, 9.5xp, XD9i, XD9, M8, VR8)	
Winch Carrier; Black (16.5ti, M15, M12, M8274-50) (26)	6202
Hidden Mount (16.5ti, M15, M12) (4)	7810
Skirting Kit (required for above kit)	7831
'05-07 SUPER DUTY, F-250, F-350, F-450, F-550 (2WD $ m 6$ Excludes excursion	4WD);
Gen I Trans4mer Grille Guard, Black	7625
Angled Light Bar, Black	7374

EXCLUDES EXCURSION	J & 4WU);
Gen I Trans4mer Grille Guard, Black	76256
Angled Light Bar, Black	73745
Receiver, Black only (use with Trans4mer only)	29397
Winch Carrier; Black (ZEON, VR12, VR10, 9.5cti, 9.5xp, XD9i, XD9, M8, VR8)	29394
Winch Carrier; Black (16.5ti, M15, M12, M8274-50) (26)	62027
Multi-Mount Winch Frame (9.5xp, XD9, XD9, M8, VR8) (V)	26370
Multi-Mount Winch Frame (ZEON 8, ZEON 10)	89990
Front Receiver	70480
Hidden Mount (16.5ti, M15, M12) (*1)(*2)(24)	70005
Skirting Kit (required for above kit)	70490

'99-04 SUPER DUTY, F-250, F-350, F-450, F-550 '00-04 EXCURSION	(2WD & 4WD);
Gen I Trans4mer Grille Guard, Black	76258
Angled Light Bar, Black	73745
Brush Guards, Black (Two-Bar Wrap Around)	38060
Gen   Trans4mer Grille Guard Stainless	76257

Brush Guards, Stainless (Two-Bar Wrap Around).

Receiver, Black only (use with Trans4mer only)	29397
Winch Carrier; Black (ZEON, VR12, VR10, 9.5cti, 9.5xp, XD9i, XD9, M8, VR8) Winch Carrier; Black (16.5ti, M15, M12, M8274) (26)	
Hidden Mount (16.5ti, M15, M12) (4)(5)(22)(24)	62289
Skirting Kit (required for above kit)	38772
'17-19 F-150 RAPTOR 4WD	
Ascent front bumper (includes welded-on grille guard tube)	99850

'18-19 F-150 4WD (FITS STANDARD AND ECOBOOST MODEL; NOT COMPATIBLE WITH VEHICLES EQUIPPED WITH ADAPTIVE CRUISE CONTROL)	

Gen II Trans4mer	
Bracket Kit (Required)	10083
Winch Carrier Kit. Mid Frame: Black	
(ZEON, VR12, VR10, 9.5cti, 9.5xp, XD9i, XD9, M8, VR8)	8824

Grille Guard Kit, Black	9533
Short Grille Guard Kit, Black (31)	85140
Headlamp Guard Kit, Black	95360
Light Bar Kit, Black (31)	8014
Receiver Kit, Black	80149
Ascent front bumper (ZEON, VR12, VR10, 9.5cti, 9.5xp, XD9i, XD9, M8, VR8) Baja Grille Guard Tube	
Ascent rear bumper	
'15-17 F-150 4WD (FITS STANDARD AND ECOBOOST MODEL;	NOT

### Gen II Trans4mer

Grille Guard Kit. Stainless ..

Receiver Kit, Black..

60450

Light Bar Kit, Stainless (31)..

DIACKEL VIT (Kednilen)	٥/١٥٦
Winch Carrier Kit, Mid Frame; Black (ZEON, VR12, VR10, 9.5cti, 9.5xp, XD9i, XD9, M8, VR8)	88240
Grille Guard Kit, Black	95337
Short Grille Guard Kit, Black (31)	85140
Headlamp Guard Kit, Black	95366
Light Bar Kit, Black (31)	80143
Receiver Kit, Black	80149
Ascent front bumper (ZEON, VR12, VR10, 9.5cti, 9.5xp, XD9i, XD9, M	8, VR8) 100915
Baja Grille Guard Tube	100472
Ascent rear bumper	96255

05176

.80148 .80149

### '09-14 F-150 4WD Gen II Trans4mer Bracket Kit (Required). . 90125 Winch Carrier Kit, Mid Frame; Black 88240 (ZEON, VR12, VR10, 9.5cti, 9.5xp, XD9i, XD9, M8, VR8) Grille Guard Kit, Black. ..80161 .85140 Short Grille Guard Kit, Black (31).. Light Bar Kit, Black (31).. .80143 Receiver Kit, Black.. .80149 . 90125 Bracket Kit (Required).. Winch Carrier Kit, Mid Frame, Stainless .88245 (ZEON, VR12, VR10, 9.5cti, 9.5xp, XD9i, XD9, M8, VR8) . 80157

'11-14 F-150 4WD W/ECOBOOST	
Gen II Trans4mer	
Bracket Kit (Required)	8807
Winch Carrier Kit, Mid Frame; Black (ZEON, VR12, VR10, 9.5cti, 9.5xp, XD9i, XD9, M8, VR8)	8824
Grille Guard Kit; Black	8016
Short Grille Guard Kit; Black (31)	8514
Light Bar Kit, Black (31)	8014
Receiver Kit, Black	8014
Bracket Kit (Required)	8807
Winch Carrier Kit, Mid Frame, Stainless (ZEON, VR12, VR10, 9.5cti, 9.5xp, XD9i, XD9, M8, VR8) Grille Guard Kit, Stainless Light Bar Kit, Stainless (31) Receiver Kit, Black	801 <u>9</u>

'06-08 F-150 4WD	
Gen I Trans4mer Grille Guard, Black (requires 29394 winch carrier)	7550
Angled Light Bar, Black	7374!
Brush Guards, Black (Two-Bar Wrap Around)	6640
Winch Carrier; Black (ZEON, VR12, VR10, 9.5cti, 9.5xp, XD9i, XD9, M8, VR8)	29394

'04-05 F-150 4WD	
Gen I Trans4mer Grille Guard, Black	76259
Angled Light Bar, Black	7374!
Brush Guards, Black (Two-Bar Wrap Around)	6640!



# MOUNTING SYSTEMS (CONTINUED)

Gen I Trans4mer Grille Guard, Stainless       .76260         Angled Light Bar, Stainless       .73753         Receiver, Black only (use with Trans4mer only)       .29397         Winch Carrier; Black (ZEON, VR12, VR10, 9.5cti, 9.5xp, XD9i, XD9, M8, VR8)       .29394
'99-03 F-150 & F-250 LIGHT DUTY 4WD ONLY, '99-02 Expedition 4WD, '01-03 Super Crew 4WD
Gen I Trans4mer Grille Guard, Black     39680       Angled Light Bar, Black     73745       Receiver, Black only (use with Trans4mer only)     29397
Winch Carrier; Black (ZEON, VR12, VR10, 9.5cti, 9.5xp, XD9i, XD9, M8, VR8)       29394         Winch Carrier; Black (M12, M8274-50)       62027
Hidden Mount (9.5cti, 9.5xp, XD9i, XD9, M8, VR8) (14)(19)
Multi-Mount Winch Frame (9.5xp, XD9i, XD9, M8, VR8) (V)
'97-98 F-150 & F-250 LIGHT DUTY 4WD ONLY, EXPEDITION 4X4
Hidden Mount (ZEON, ZEON Platinum, VR, 9.5cti, 9.5xp, XD9, M8) (17)(33) 34701
Multi-Mount Winch Frame (9.5xp, XD9i, XD9, M8, M6, VR8) (V)(33)

'92-96 F-SERIES PICKUP 1/2, 3/4, 1 TON; BRONCO (INCLUDES COMMERCIAL F-350 & SUPER DUTY), '97 F-250 HEAVY DUTY & F-350	
Gen I Trans4mer Grille Guard, Black	29757
Angled Light Bar, Black	73745
Receiver, Black only (use with Trans4mer only)	29397
Winch Carrier; Black	
(PowerPlant 9.5 & 12, ZEON, VR12, VR10, 9.5cti, 9.5xp, XD9i, XD9, M8, VR8)	29394
Winch Carrier; Black (M12, M8274-50)	62027
Multi-Mount Winch Frame (9.5xp, XD9i, XD9, M8, VR8) (V)	26370
Multi-Mount Winch Frame (ZEON 8, ZEON 10)	.89990
Front Receiver K	
'87-91 F-SERIES PICKUP 1/2, 3/4, 1 TON; BRONCO	
Multi-Mount Winch Frame (9.5xp, XD9i, XD9, M8, VR8) (V)	26370
Multi-Mount Winch Frame (ZEON 8, ZEON 10)	
Front Receiver	
TOTAL NECESTER	(0)

	1-7
'80-86 F-SERIES PICKUP 1/2, 3/4, 1 TON; BRONCO	
Multi-Mount Winch Frame (9.5xp, XD9i, XD9, M8, VR8) (V)	26370
Multi-Mount Winch Frame (ZEON 8, ZEON 10)	89990
Front Receiver	(6)

'98-03 RANGER 4WD	
Gen I Trans4mer Grille Guard, Black (25)	37133
Light Bar, Black (*)	29169
Brush Guards, Black (Non-Wrap Around)	30146
Winch Carrier; Black (VR10, XD9i, XD9, M8, VR8) (J)	29165

# MOUNTING SYSTEMS FOOTNOTES:

- (J) Must be revision #BØ for 9000 winch PN 27550 or 28500.
- (V) 20'/6m Power Lead (PN 32963) or 24'/8m Power Lead (PN 32966) required for winching
- (6) Front Receiver applications (does not fit diesels) '80–91 Pickup 1/2 Ton (2 & 4WD) and 25862. '80–91 Pickup 3/4 Ton 4WD with leaf springs is PN 25852.
- (14) Must be Rev. BØ for '99-00 models.
- (17) Must be Rev. BØ for HS9000 winch PN 47550, 48500.
- (19) Requires factory tow hooks or Adapter Kit PN 37174.
- (25) Must be Revision BO for 2001 and later models.
- (\*) Cannot be used with winch carrier when winch is mounted
- (33) Requires Factory Tow Hooks or Adapter Kit

4WD HUBS	Year	Cautionary	Spline		ndard Premium	Spindle Nut Kit Std/Prem	Hub Service Kit	
		Footnotes	Count		Manual PN		Std	Prem
Bronco II, Ranger	'83-89	E, D	23	29070		27988	39128	
Explorer	'90-94	D, E	27	29071		32720	39128	
Ranger	'90–97	E, D	27	29071		32720	39128	
Bronco	'66-96	B, G, H	19	9790	20990	32720	11967	20825
1/2 Ton Pickup	'59-96	B, G, H	19	9790	20990	32720	11967	20825
3/4 Ton Pickup	'59-75		19	9790	20990		11967	20825
3/4 Ton Pickup, Light Duty	'77.5–97	Н	19	9790	20990	32720	11967	20825
3/4 Ton Pickup, Heavy Duty	'63–77	G	19		9072			7302
3/4 Ton Pickup, Heavy Duty	'78-97	Н	30	11690	38826	32721	11714	11714
1Ton Pickup	'78-97	Н	30	11690	38826	32721	11714	11714
Super Duty (F-250/350)	'99-04	K	30	11690	38826		11714	11714
Excursion	'99-05		30	11690	38826		11714	11714
Super Duty (F-250/350/450/550)	'05-20		35		95060 (Black)			95080
Super Duty (F-250/350/450/550)	'05-20		35		95070 (Chrome)			95080

4WD	HUBS	FOOTNOTES:	
_			

- B Will not fit '87-early '88 model vehicles, flange mount. (Dealer item only. See Ford parts & service).
- D Very early '90 vehicles with 23 tooth axle spline require 1989 model hubs.
- E When replacing factory automatic hubs with manual hubs, you must also purchase Spindle Nut Conversion Kit #27988 for '83-'89 vehicles; Conversion Kit #32720 for '90–97.
- G Vehicles with full-time 4WD will require a transfer case conversion kit.
- H When replacing automatic 3 hole cap screw hubs with manual hubs, you must purchase corresponding spindle nut conversion kit per application chart.
- K Will not fit dual wheel application.

FLARES	Year	Part Number	Long or Short bed
Ford F150	2018+	102019	
Ford F150	'15-17	102020	
Ford F250, F350	2017+	102021	
Ford Ranger	2019	102547	

156 TRUCK & SUV APPLICATIONS

# INTERNATIONAL HARVESTER

4WD HUBS	Year	Cautionary	Spline	Standard	Premium	Spindle Nut Kit Std/Prem	Hub Service Kit	
		Footnotes	Count	Manual PN	Manual PN		Std	Prem
Scout	'61–70		10		29062			7300
Scout II, Terra, Traveler	'71–80		27		9062			7300
1/2 Ton Pickup, Travelall	'68-75		19	9790	20990		11967	20825
1/2 Ton, 3/4 Ton Pickup	'56-72		19		9072			7302

# ISUZU

4WD HUBS	Year	Cautionary	Spline	Standard	Premium	Spindle Nut Kit	Hub Service Kit	
	Footnotes	Count	Manual PN	Manual PN	Std/Prem	Std	Prem	
Amigo	'87-99		17		61385			61693
Rodeo	'91-99		17		61385			61693
Trooper II	'87–99		17		61385			61693



# MOUNTING SYSTEMS/FRONT BUMPERS

'18-19 JEEP WRANGLER JL AND GLADIATOR JT	'07-18 JEEP WRANGLER JK (INCLUDES RUBICON, UNLIMITED, UNLIMITED RUBICON, 2 DOOR/4 DOOR; 2WD/4WD)
Crawler Series Front Bumper with grille guard tube (winch mounts directly to bumper) (VR12, VR10, ZEON, 9.5cti, 9.5xp, XD9i, XD9, M8, VR8)	Crawler Series Front Bumper full width with grille guard tube (winch mounts directly to bumper) (VR12, VR10, ZEON, 9.5cti, 9.5xp, XD9i, XD9, M8, VR8)
Crawler Series Front Bumper without grille guard tube (winch mounts directly to bumper) (VR12, VR10, ZEON, 9.5cti, 9.5xp, XD9i, XD9, M8, VR8)	Crawler Series Front Bumper full width without grille guard tube (winch mounts directly to bumper) (VR12, VR10, ZEON, 9.5cti, 9.5xp, XD9i, XD9, M8, VR8)
Crawler Series Stubby Bumper with grille guard tube (winch mounts directly to bumper) (VR12, VR10, ZEON, 9.5cti, 9.5xp, XD9i, XD9, M8, VR8)102520	Crawler Series Stubby Bumper with grille guard tube (winch mounts directly to bumper) (VR12, VR10, ZEON, 9.5cti, 9.5xp, XD9i, XD9, M8, VR8)
Crawler Series Stubby Bumper without grille guard tube (winch mounts directly to bumper) (VR12, VR10, ZEON, 9.5cti, 9.5xp, XD9i, XD9, M8, VR8)	Crawler Series Stubby Bumper without grille guard tube (winch mounts directly to bumper) (VR12, VR10, ZEDN, 9.5cti, 9.5xp, XD9i, XD9, M8, VR8)
Skid Plate for Elite/Crawler Series bumper (fits all Elite and Crawler Series front bumpers above)101445	Skid Plate for Elite/Crawler Series bumper (fits all Elite and Crawler Series front bumpers above)101565
Mounting Plate Kit for Crawler Series front bumper (M8274-50) 102705	Mounting Plate Kit for Crawler Series front bumper (M8274-50) 102705
Elite Series Front Bumper with grille guard tube (winch mounts directly to bumper) (VR12, VR10, ZEON, XD9, XD9, M8, VR8)	Elite Series Front Bumper with grille guard tube (winch mounts directly to bumper) (VR12, VR10, ZEON, XD9), XD9, M8, VR8)
Elite Series Front Bumper without grille guard tube (winch mounts directly to bumper) (VR12, VR10, ZEON, XD9, XD9, M8, VR8)101335	Elite Series Front Bumper without grille guard tube (winch mounts directly to bumper) (VR12, VR10, ZEON, X091, X09, M8, VR8)
Elite Series Stubby Front Bumper with grille guard tube (winch mounts directly to bumper) (VR12, VR10, ZEON, XD9, XD9, M8, VR8)101330	Elite Series Stubby Front Bumper with grille guard tube (winch mounts directly to bumper) (VR12, VR10, ZEON, XD9, XD9, M8, VR8)
Elite Series Stubby Front Bumper without grille guard tube (winch mounts directly to bumper) (VR12, VR10, ZEON, XD9, XD9, M8, VR8)101325	Elite Series Stubby Front Bumper without grille guard tube (winch mounts directly to bumper) (VR12, VR10, ZEON, XD91, XD91, M8, VR8)
Skid Platefor Elite/Crawler Series Bumper (fits all Elite and Crawler Series front bumpers above)	Skid Plate for Elite Series Bumper
Winch mount plate (for use with OE factory winch ready bumper only) (VR12, VR10, ZEON, XD9, M8, VR8)101255	Mounting Plate Kit for factory front bumper (fits '12-17 only) (VR12, VR10, ZEON, 9.5cti, 9.5xp, XD9i, XD9, M8, VR8)8814C
Grille Guard Tube - Low (fits Jeep JK Rubicon Mopar OE bumper)	Mounting Plate Kit for factory front bumper (fits '07-11 only) (VR12, VR10, ZEON, 9.5cti, 9.5xp, XD9i, XD9, M8, VR8)
Grille Guard Tube - Standard (fits Jeep JK Rubicon Mopar OE bumper)102350	Mounting Plate Kit for factory front bumper (fits '12-17 only)

# JEEP

MOUNTING SYSTEMS (CONTINUED)	
Mounting Plate Kit for factory front bumper (fits '07-11 only) (M8274-50)	74249
'97-06 WRANGLER TJ	
Rock Crawler Stubby Front Bumper Bumper without grille guard tubes (Includes winch mounting plate) (VR12, VR10, ZEON, 9.5cti, 9.5xp, XD91, XD9, M8, VR8) (15)	87700
Rock Crawler Front Bumper Bumper only (order mounting plate below to mount winch) Mounting Plate Kit for factory bumper or WARN Rock Crawler Bu	
(VR12, VR10, ZEON, 9.5cti, 9.5xp, XD9i, XD9, M8, VR8) (0)	
Grille Guard Tube	
For WARN Rock Crawler Bumper (8)(11)	
'87-95 WRANGLER YJ; '91 RENEGADE	
Rock Crawler Front Bumper Bumper only (order mounting plate below to mount winch)	61856

Mounting Plate Kit for factory bumper or WARN Rock Crawler (VR12, VR10, 9.5cti, 9.5xp, XD9i, XD9, M8, VR8)(M8274-50)	21390
Grille Guard Tube	
For WARN Rock Crawler Bumper (10)(13)	61858
'76-86 CJ, SCRAMBLER	
Rock Crawler Front Bumper	
Bumper only (order mounting plate below to mount winch)	61859
Mounting Plate Kit for factory bumper or WARN Rock Crawler (VR12, VR10, ZEON, 9.5cti, 9.5xp, XD9i, XD9, M8, VR8)	
(M8274-50)	11310
Grille Guard Tube	
For WARN Rock Crawler Bumper (12)	61861
'99-02 GRAND CHEROKEE	
Multi-Mount Winch frame (M6000) (V)	26370
Front Receiver	
(Rated for use with the M6000 and M6000 SDP only)	61768

<b>ounting Plate Kit</b> for factory bumper or WARN Rock Crawler Bur	nper
(VR12, VR10, 9.5cti, 9.5xp, XD9i, XD9, M8, VR8)	21390
(M8274-50)	21395
ille Guard Tube	
For WARN Rock Crawler Bumper (10)(13)	61858
6-86 CJ, SCRAMBLER	
ock Crawler Front Bumper	
Bumper only (order mounting plate below to mount winch)	61859
ounting Plate Kit for factory bumper or WARN Rock Crawler Bur	nper
(VR12, VR10, ZEON, 9.5cti, 9.5xp, XD9i, XD9, M8, VR8)	
(M8274-50)	11310
ille Guard Tube	
For WARN Rock Crawler Bumper (12)	61861
9-02 GRAND CHEROKEE	
ulti-Mount	
Winch frame (M6000) (V)	26370
ont Receiver	
(Rated for use with the M6000 and M6000 SDP only)	61768

# **MOUNTING SYSTEMS** FOOTNOTES:

- (0) Will fit standard bumper and factory optional Jeep tube bumper.
- (V) 20'/6m Power Lead (PN 32963) or 24'/8m Power Lead (PN 32966) required for winching from rear.
- (8) Hard Winch Cover not compatible with Grille Guard.
- (9) Will not mount to Mopar accessory tube bumper.
- (10) Not compatible with M8274-50 winch plate 21395
- (11) Requires winch plate 37170
- (12) Requires winch plate 13910 or 11310
- (13) Requires Rock Crawler front bumper 61856
- (15) Not compatible with M8274-50 winch

# **REAR BUMPERS**

'18-19 JEEP WRANGLER JL (INCLUDES RUBICON, UNLII UNLIMITED RUBICON, 2 DOOR/4 DOOR; 2WD/4WD)	MITED,
Elite Series Rear Bumper (designed to accept separate tire carrier) Tire carrier (designed for use with PN 102190) Rotopax Mount (for use with PN 102255) Offroad jack mount (for use with 89800 tire carrier)	10225
Elite Series Rear Bumper (bumper only) (will not accept tire carrier)	10241
'07-18 JEEP WRANGLER JK (INCLUDES RUBICON, UNLI UNLIMITED RUBICON, 2 DOOR/4 DOOR; 2WD/4WD)	MITED,
Elite Series Rear Bumper (designed to accept tire carrier) (sold separately) (Can be used with factory tailgate mounted tire carrier with stock size tires)	
Tire carrierOffroad jack mount (for use with 89800 tire carrier)	
Rock Crawler Rear Bumper (designed to accept tire carrier)(sold separately)  Tire Carrier (for use with PN 74300)	

'97-06 TJ WRANGLER (INCLUDES RUBICON AND UNL	IMITED)
Rock Crawler Rear Bumper (will not accept tire carrier)	6185
Rock Crawler Rear Bumper (designed to accept tire carrier) (sold separately)	6550
Tire carrier (for use with PN 65508)	6433
'87-96 YJ WRANGLER	
Rock Crawler Rear Bumper (will not accept tire carrier)	6185
Rock Crawler Rear Bumper (designed to accept tire carrier) (sold separately)	6550
Tire carrier (for use with PN 65509)	6433
'76-86 CJ5, CJ7, CJ8	
Rock Crawler Rear Bumper (will not accept tire carrier)	6186
Rock Crawler Rear Bumper (designed to accept tire carrier) (sold separately)(30)	6294
Tire carrier (for use with PN 62947)	

# MOUNTING SYSTEMS FOOTNOTES:

(30) Some vehicles may require additional spacers to fit bumper. Contact Warn Customer Service if needed.



JEEP BODY ARMOR FOOTNOTES: 1 Excludes Rubicon model

# **JEEP ACCESSORIES**

	Part Number
L Rubicon Bumper Recovery Point	102370
Rubicon Accs - Winch Carrier	101255
Rubicon Accs - Hook Stay red	102300
Rubicon Accs - Hook Stay blk	102222
Rubicon Accs - grille guard - stinger	102346
Rubicon Accs - grille guard - mid	102350
Rubicon Accs - grille guard - low	102355
2018+ Jeep JK & JL Doors - Front	103101
2018+ Jeep JK & JL Doors - Rear	103102
2018+ Jeep JK & JL Doors - Armrest	104290

# **JEEP BODY ARMOR**

	Year/Model	Part Number
Rock Sliders	07-17 JK - 2 Door	74580
Rock Sliders	07-17 JK - 4 Door	74575
Rock Sliders	04-06 TJ Unlimited	69875
Rock Sliders	03-06 TJ	71500
Rock Sliders	97-02 TJ	63002
Rock Sliders	'87-96 YJ	63003
Rock Sliders	'76-86 CJ7	63004
Oil Pan Skid Plate <sup>1</sup>	'97–03 TJ (6-cylinder)	65020
Fuel Tank Skid Plate	'97–06 TJ	67820
Fuel Tank Skid Plate	'87–96 YJ	66550
Steering Box Skid Plate	97-06 TJ	64250

	Axle	Part Number
Differential Skid Plate (Black)		65443
Differential Skid Plate (Black)	Dana 44	65447

### JEEP HUBS FOOTNOTES:

- A Very early vehicles may require that the threaded axle end be cut off. F Will not fit vehicles with factory optional chrome
- wheels. G Vehicles with full-time 4WD will require a transfer case conversion kit.

4WD HUBS	Year	Cautionary	Spline		Premium	Spindle Nut Kit	Hub Service Kit	
		Footnotes	Count	Manual PN	Manual PN	Std/Prem	Std	Prem
CJ, Universal, M38A1, Willys	'71 & Prior	Α	10		29062			7300
CJ, Universal (6 bolt)	'72-80	G	27		9062			7300
CJ, Universal Scrambler (5 bolt)	'81–86	F	27	28751				
Jeepster C101 Commando	'66-71		10		29062			7300
Jeepster C104	'72–73		27		9062			7300
Gladiator, Wagoneer, Pickup	'73 & Prior		10		29062			7300
Full Size Wagoneer, Cherokee, J-10 Pickup, Commander	'74-91	G	19	9790	20990		11967	20825
J-20 Pickup (heavy axle)	'72–76		19		9072			7302
J-20 Pickup	'77–87		19	9790	20990		29062	20825
Jeep Station Wagon, Pickup	'65 & Prior		10		29062			7300

# KIA

4WD HUBS	Year		Spline		Premium	Spindle Nut Kit	Hub Se	rvice Kit	
			Count Manual PN	Manual PN	Std/Prem	m Std	Prem		
Sportage, Retona	'95-02		26	60247					

# MAZDA

# MAZDA HUBS FOOTNOTES:

E When replacing factory automatic hubs with manual hubs, you must also purchase Spindle Nut Conversion Kit #27988 for '83-89 vehicles; Conversion Kit #32720 for '90-97

4WD HUBS	Year	Cautionary Footnotes	Spline Count	Standard	Premium	Spindle Nut Kit	Hub Service Kit		
				Manual PN	Manual PN	Std/Prem	Std	Prem	
Pickup	'94–97	Е	27	29071		32720	39128		
Navajo	'90-94	Е	27	29071		32720	39128		

# NISSAN

4WD HUBS	Year	Cautionary	Spline	Standard	Premium	Spindle Nut Kit	Hub Service Kit		
		Footnotes	Count	Manual PN	Manual PN	Std/Prem	Std	Prem	
Pickup, Pathfinder	'86.5–89	1	27		28739			29061	
Pickup, 4 cylinder	'90-93	1	27		28739			29061	
Pickup (incl. Frontier), 4 cyl.	'94-01	I	28		29091			29061	
Pickup (incl. Frontier), Pathfinder, 6 cyl	'90-01	1	28		29091			29061	
Xterra	'00	1	28		29091			29061	

### NISSAN HUBS FOOTNOTES:

I Hub Set includes Stud Kit (PN 38003)

# SUZUKI

4WD HUBS	Year	Cautionary Footnotes		Standard	Premium	Spindle Nut Kit	Hub Service Kit		
				Manual PN	Manual PN	Std/Prem	Std	Prem	
Samurai, Sierra	'82-01	J	26		34581			7309	
Sidekick, X-90, Vitara, Escudo	'89-01	J	26	39198	34581			7309	

### SUZUKI HUBS FOOTNOTES:

J Not for front axle disconnect systems

# TOYOTA

# **MOUNTING SYSTEMS AND BUMPERS**

'16-19 TACOMA 4WD PICKUP	40000
Ascent front bumper (ZEON, 9.5cti, 9.5xp, XD9i, XD9, M8, VR12, VR1 Baja Grille Guard Tube	
Ascent rear bumper	98054
Semi-Hidden Mount (ZEON, 9.5cti, 9.5xp, XD9i, XD9, M8, VR12, VR10, VR8)	10004
'12-15 TACOMA 4WD PICKUP	
Gen I Trans4mer Grille Guard, Black Angled Light Bar, Black	
Receiver, Black only (use with Trans4mer only) (G)	
(VR12, VR10, ZEON, 9.5cti)	2939
Semi-Hidden Mount Kit - Gen 2.5	10287
'05-11 TACOMA 4WD PICKUP	
Gen I Trans4mer Grille Guard, Black	7374! 7175
Winch Carrier; Black (VR12, VR10, ZEON, 9.5cti)	2939
Semi-Hidden Mount Kit - Gen 2.5	10287
'01-04 TACOMA 4WD PICKUP	
Gen I Trans4mer Grille Guard, Black	6306
Angled Light Bar, Black	
Receiver, Black only (use with Trans4mer only) (G)	
(ZEON, 9.5cti, 9.5xp, XD9i, XD9, M8, VR12, VR10, VR8)	2939
'98-00 TACOMA 4WD PICKUP, '98-00 PRERUNNER	
Gen I Trans4mer Grille Guard, Black	3717
Angled Light Bar, Black	
	2939
Receiver, Black only (use with Trans4mer only) (G)	2333

Multi-Mount Winch Frame (9.5xp, XD9i, XD9, M8, VR10, VR8) (V)	26370
Multi-Mount Winch Frame (ZEON 8, ZEON 10)	89990
Front Receiver (11)	33025
'95-97 TACOMA 4WD PICKUP	
Gen I Trans4mer Grille Guard, Black	32522
Angled Light Bar, Black	73745
Receiver, Black only (use with Trans4mer only) (G)	29397
Winch Carrier; Black (ZEON, 9.5cti, 9.5xp, XD9i, XD9, M8, VR12, VR10, VR8)	29394
Multi-Mount Winch Frame (9.5xp, XD9i, XD9, M8, VR10, VR8) (V)	26370

Semi-Hidden Mount Kit	103209
Ascent rear bumper	.100360
Baja Grille Guard Tube	100472
Ascent front bumper (ZEON, 9.5cti, 9.5xp, XD9i, XD9, M8, VR12, VR10, VR8)	99777
(ZEON, 9.5cti, 9.5xp, XD9i, XD9, M8, VR12, VR10, VR8)	29394
Receiver, Black only (use with Trans4mer only)	29397
Brush Guards, Black (Two-Bar Wrap Around)	
Angled Light Bar, Black	
Gen I Trans4mer Grille Guard, Black	
'14-19 TUNDRA 2WD & 4WD	
Front Receiver	33025
F . D .	22025

Multi-Mount Winch Frame (ZEON 8, ZEON 10) .....

'07-13 TUNDRA 2WD & 4WD

Receiver, Black only (use with Trans4mer only).....

Winch Carrier; Black (ZEON, 9.5cti, 9.5xp, XD9i, XD9, M8, VR12, VR10, VR8) ..

Gen I Trans4mer Grille Guard, Black	76380
Angled Light Bar, Black	73745
Brush Guards, Black (Two-Bar Wrap Around)	
Receiver, Black only (use with Trans4mer only)	29397
Winch Carrier; Black (ZEON, 9.5cti, 9.5xp, XD9i, XD9, M8, VR12, VR10, VR8)	29394
'03-06 TUNDRA 2WD & 4WD	
Gen I Trans4mer Grille Guard, Black (31)	68505
Angled Light Bar, Black	73745

### MOUNTING SYSTEMS FOOTNOTES:

- (G) For Tacoma, 29397 must be revision #DØ (or later).
- (V) 20'/6m Power Lead (PN 32963) or 24'/8m Power Lead (PN 32966) required for winching from rear.
- (11) Must be revision #BØ (31) Must be revision #BØ for Double Cab

.89990

...29397

. 29394



# MOUNTING SYSTEMS (CONTINUED)

MOUNTING SYSTEMS FOOTNOTES:

(V) 20'/6m Power Lead (PN 32963) or 24'/8m Power Lead (PN 32966) required for winching from rear.

'00-02 TUNDRA 2WD & 4WD	
Gen I Trans4mer Grille Guard, Black	60097
Angled Light Bar, Black	73745
Receiver, Black only (use with Trans4mer only)	29397
Winch Carrier; Black (ZEON, 9.5cti, 9.5xp, XD9i, XD9, M8, VR12, VR10, VR8)	29394
'14-19 4Runner	
Semi-Hidden mount	
(ZEON, 9.5cti, 9.5xp, XD9, M8, VR12, VR10, VR8)	100022
'06-14 FJ CRUISER	
Semi-Hidden Mount Kit	103220
'92-95 4WD PICKUP, HILUX (EXCLUDES TACOMA)	
Rock Crawler Front Bumper	
(9.5cti, 9.5xp, XD9i, XD9, M8, M6, VR12, VR10, VR8)	68450

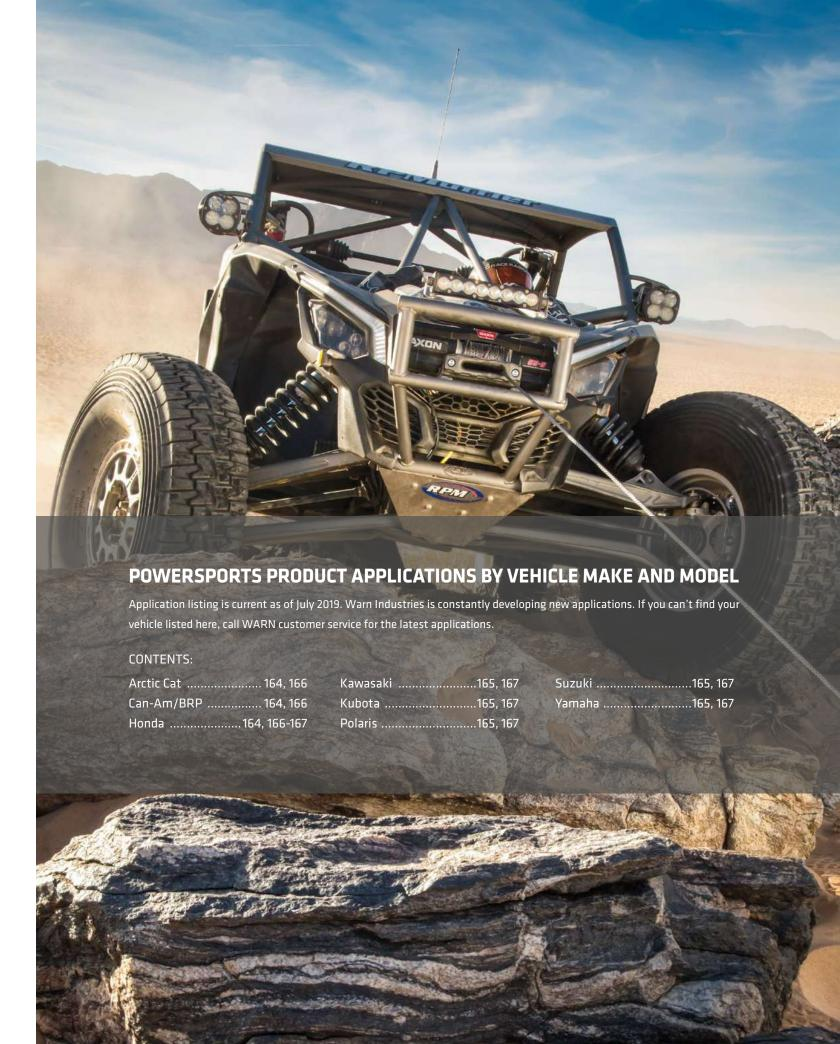
Grille Guard Tube (for bumper PN 68450)	
Multi-Mount Winch Frame (9.5xp, XD9, XD9, M8, VR10, VR8) (V)	89990
'89-91 4WD PICKUP, HILUX	
Rock Crawler Front Bumper	
(9.5cti, 9.5xp, XD9i, XD9, M8, M6, VR12, VR10, VR8)	68450
Grille Guard Tube (for bumper PN 68450)	68451
Rock Crawler Rear Bumper	68490
'86-89 4RUNNER; '86-88 4WD PICKUP, HILUX	
Multi-Mount Winch Frame (9.5xp, XD9i, XD9, M8, VR10, VR8) (V)	26370
Multi-Mount Winch Frame (ZEON 8, ZEON 10)	89990
Frame Front Receiver	25873

### TOYOTA HUBS FOOTNOTES:

C When replacing factory automatic hubs with manual hubs, you must also purchase Spindle Nut Conversion
Kit #29918 (except for ADD)

4WD HUBS	Year	Cautionary	Spline	Standard	Premium	Spindle Nut Kit	Hub Service Kit		
		Footnotes	Count	Manual PN	Manual PN	Std/Prem	Std	Prem	
Pickup, Hilux, 4-Runner, with ADD	'86-95	С	26		28761	29918		7309	
Landcruiser	'76-87	С	30		28771	29918		7309	
Pickup, Hilux, 4-Runner	'76-85	С	30		28771	29918		7309	
T100	'93-99	С	26		28761	29918		7309	
T100, W/ADD	'93-99		26		28761	29918		7309	
Van, Previa	'86-92	С	26		28761	29918		7309	
Tacoma(w/factory man.hubs)	'95-01		26		60459			7309	
Hilux Int'l with Torsion bar susp	'98-01	С			28761	29918		7309	

FLARES	Year	Part Number	Long or Short bed
Toyota Tacoma	2016+	102030	
Toyota Tundra	2014-18	102029	



# **AXON & VRX MOUNTING KIT APPLICATION GUIDE**

MODEL	YEAR	WINCH MOUNTING KIT	VRX 25	VRX 35	VRX 45	AXON 35	AXON 45	AXON 45RC	AXON 55
-------	------	--------------------	-----------	-----------	-----------	------------	------------	--------------	------------

A. Requires Warn PN 101473 in order to mount winch to factory installed mount B. Winch mounts not compatible with OEM plow mount

J. Some models may require grinding or modification of the stock skid plate to fit winch L. WARN PN 99897 Dash recommended for UTV applications using VRX 25 and VRX 35 models

ARCTIC CAT (ATV)							
Alterra 400	16-17	96939	Χ	Х			
Alterra 500	17-18	96939	Χ	Х			
Alterra 500	17.5-19	101612	Х	Χ			
Alterra 700	15-18	Factory installed mount	Х	Х			
Alterra TRV 500	<b>'17</b>	Factory installed mount	Х	Х			
Alterra TRV 550	16-17	Factory installed mount	Х	Х			
Alterra TRV 700	15-18	Factory installed mount	Х	Х			
Alterra 1000 TRV	'17	Factory installed mount	Х	Х			
700 TBX	12-17	Factory installed mount	Х	Х			
700 VLX	17-19	Factory installed mount	Х	Х			
1000 (Mudpro)	10-19	Factory installed mount	Х	Х			
700 (Mudpro)	12-19	Factory installed mount	Χ	Х			

# ARCTIC CAT (SXS)

500 HDX	16-17	Factory installed mount	χ <mark>L</mark>	χ <mark>L</mark>	Х				
Prowler 500	17-18	101316	χ <mark>L</mark>	χ <mark>L</mark>	Χ	Х	Х	Х	Х
700 HDX	16-17	Factory installed mount	χ <mark>L</mark>	χ <mark>L</mark>	Х				
Prowler 700	15-17	Factory installed mount	χL	χ <mark>L</mark>	Х				
Prowler 1000	15-17	Factory installed mount	χ <mark>L</mark>	χ <mark>L</mark>	Х				
Stampede	18-19	Factory installed mount			XΑ				
Havoc	18-19	Factory installed winch			XΑ				
Wildcat 1000	12-19	89050			Х		Х		Х
Wildcat Sport	15-19	Factory installed mount	χ <mark>L</mark>	χ <mark>L</mark>					
Wildcat Trail	15-19	Factory installed mount	χL	χ <mark>L</mark>					
Wildcat XX	18-19	101672	χL	χ <mark>L</mark>					

### CAN-AM/BRP (ATV)

Outlander 450 (DPS) (MAX) (MAX DPS)	16-19	Factory installed mount	Х	Х			
Outlander 450 (XT) (XT-P) (Mossy Oak SE) (North ED)	16-19	Factory installed winch	Х	Х			
Outlander L 570	16-19	Factory installed mount	Х	Х			
Outlander L 570 (DPS) (LE) (Max DPS)	16-19	Factory installed winch	X	X			
Outlander 570 (DPS) (Max DPS) (X) (MR)	16-19	Factory installed winch	Х	Х			
Outlander 570	16-19	Factory installed mount	X	X			
Outlander 650 (XT) (XT-P) (Mossy Oak Ed.) (North ED) (X) (MR)	13-19	Factory installed winch	X	Х	Х	X	
Outlander 650	13-19	Factory installed mount	X	X	Х	X	
Outlander 650 6X6	16-19	Factory installed mount	X	X	Х	X	
Outlander 650 6X6 XT	16-19	Factory installed winch	X	X	Х	X	
Outlander 850	15-19	Factory installed mount	X	Х	Х	X	
Outlander 850 (MR) (X MR) (XT) (XT-XTP)	16-19	Factory installed winch	X	X	Х	X	
Outlander 1000 (R) (MAX) (XT) (X) (XT-P) (MR) (X MR)	13-19	Factory installed winch	Х	Х	Х	X	
Outlander 1000R 6X6 (XT)	16-19	Factory installed winch	X	X	Х	X	
Renegade 570	16-19	89535	X	X			
Renegade 850	16-19	89535	Х	X			
Renegade 1000	12-19	89535	Х	Х			

# CAN-AM/BRP (SXS)

Commander 800	11-19	85810	χ <mark>L</mark>	χ <mark>L</mark>	Χ	Х	Χ	Х	Χ
Commander 1000	11-19	85810	χ <mark>L</mark>	χ <mark>L</mark>	Χ	Х	Х	Х	Χ
Maverick 1000	13-18	92145			Χ		Х		Χ
Maverick Trail	17-19	101434			Χ				
Maverick Sport	18-19	101434			Χ				
Maverick Sport (X RC) (X MR)	18-19	Factory installed winch			Χ				
Maverick X3	17-19	101394	χ <mark>L</mark>	χ <mark>L</mark>	Χ	Х	Х	Х	Χ
Defender	16-19	Factory installed mount			Χ		XΑ		XΑ
Defender (XT) (Mossy Oak Ed.) (MAX-XT) (LONE STAR MAX)	16-19	Factory installed winch			Χ		XΑ		XΑ
Defender X MR	18-19	Factory installed winch			Χ		XΑ		XΑ

# HONDA (ATV)

Foreman TRX500	14-19	100380	Х	Х			
Rancher TRX420 (EPS) (FA) (FM) (FE) (FPE) (FPA) (FPM) 4x4	'14	100380	Х	Х			
Rancher TRX420	15-19	100380	Х	Χ			
Rincon 680	06-19	84706	Х	Х			
Rubicon TRX500	15-19	100380	Х	Х			

# HONDA (SXS) Pioneer 500

XUV835

XUV865

JOHN DEERE (SXS)									
Talon 1000 (X)(R)	'19	102600	χ <mark>L</mark>	χ <mark>L</mark>	Χ	Х	Χ	Х	Х
Pioneer 1000	16-19	93790 <sup>B</sup>			Х		χJ		χJ
Pioneer 700	14-19	101260 <sup>B</sup>			Х		Х		Х

χ<mark>L</mark> χ<sup>L</sup>

15-19 93720

18-19 101688

18-19 101688

# **AXON & VRX MOUNTING KIT APPLICATION GUIDE**

MODEL	YEAR	WINCH MOUNTING KIT	VRX 25	VRX 35	VRX 45	AXON 35	AXON 45	AXON 45RC	AXO 55
KAWASAKI (ATV)									
Brute Force 750	09-19	70207	Х	Х	Τ				T
KAWASAKI (SXS)						•			
Mule 4000	10-19	101674	1	T	Х		Х	T	Х
Mule 4010	09-19	101674			X		X		)
Mule PRO(FX) (FXT) (DX) (DXT)	15-19	101676	χL	χL	X				
Mule PRO MX	19	Factory installed mount	χL	χL					
Mule SX	17-19	94580	χ <mark>L</mark>	χL		Х		Х	
Teryx	14-19	101678	χL	χL	X				
Teryx 4	14-19	101678	χ <mark>L</mark>	χ <mark>L</mark>	Х				
KUBOTA (SXS)									
RTV500	08-19	102852			Х		Х		Τ
RTV-X900	14-19	102848	χ <mark>L</mark>	χL	X	Х	Х	Х	
RTV-X1100	14-19	102848	χ <mark>L</mark>	χL	Х	Х	Х	Х	
RTV-X1120	14-19	102848	χL	χL	X	Х	Х	Х	
RTV-X1140	16-19	102848	χ <mark>L</mark>	χ <mark>L</mark>	Х	χ	Х	Х	
POLARIS (ATV)									
ACE 500	17-19	100878	Х	Х		Х		Х	
ACE 570	15-19	100878	Х	Х		Х		Х	
ACE 900	16-19	100878	Х	Х		Х		Х	
Scrambler XP 850 H.O.	13-19	100878	X	X		Х		Х	
Scrambler XP 1000 H.O.	14-19	100878	X	Х		Х		Х	
Sportsman 450 H.O.	16-19	100878	X	X		X		X	
Sportsman 570	15-19	100878	Х	Х					
Sportsman 570 SP	16-19	100878	X	X					
Sportsman 850	15-19	100878	X	X		Х		Х	
Sportsman 850 Highlifter Edition	15-19	Factory installed winch	X	X		Х		X	
Sportsman 1000	15-19	100878	X	Х		Х		X	
Sportsman 1000 (Highlifter Edition) (Hunter Special Edition)	15-19	Factory installed winch	X	Х		X		Х	
Sportsman 1000 Touring	15-19	100878	Х	Х		Х		Х	
POLARIS (SXS)				, .		,		,	
General 1000	16-19	92332 <sup>K</sup>	Χ <sub>Γ</sub>	χL		X		Х	
General 1000 (Deluxe) (Premium) (Limited) (Ride Command)	16-19	Factory installed winch	χL	χL		X		Х	
Ranger 500	17-19	90459	χL	χL		X		X	
Ranger 570 Mid-size	15-19	90459 <sup>K</sup>	χL	χL		Х		X	
Ranger 570 Full-size	15-19	90930 or 90459 <sup>M</sup>	χ <mark>M</mark>	χ <mark>M</mark>	χ <mark>M</mark>	XΜ	χM	XΜ	1
Ranger 900	13-19	90930 <sup>K</sup>			X		X		
Ranger 1000	18-19	102946 <sup>K</sup>	χL	χL	Х	V	X	\ \ \	
Ranger EV	15-19 15-19	90459	Χr	ΧĽ	X	Х	X	Х	
Ranger Diesel			χL	χL	^	V	^	V	
RZR 570 RZR 900 (LE) (S)	12-19 15-19	80335 92332 <sup>K</sup>	χL	χL		X		X	
RZR 1000 (XP) (LE) (S)	14-19	92332 <sup>K</sup>	χL	χL		X		X	
RZR XP Turbo	16-19	92332 <sup>K</sup>	χL	χL		X		X	
RZR XP Turbo S	18-19	101690 <sup>K</sup>	χL	χL		X		X	
SUZUKI (ATV)	110 13	1101030	1 7	1 ~		1 ~	'	1 "	
King Quad 400	08-19	83130	X	Х	1		1	1	Т
King Quad 500 AXi	08-19	70326	X	X					
King Quad 750	08-19	70326	X	X					
YAMAHA (ATV)	100 .5	1				1		1	
Grizzly 700	16-19	95740	Х	Х	1	1	1	T	
Kodiak 450	18-19	90850	X	X					
Kodiak 700	16-19	95740	X	X					
YAMAHA (SXS)	110 13	1557 10				1	1	1	
	10 10	lororo.	vl	v	1	1	1	Т	_
Wolverine Wolverine X2	16-18 '19	95350	χL	χL	V	V		V	
Wolverine X4	18-19	90845 90845	χL	χL	X	X		X	
AAOIACIIIIC VA			۸-	۸-	X	^	X	^	
Viking	15-19	102920							

K. WARN PN 101295 extended kit is recommended for 4 passenger / crew models

L. WARN PN 99897 Dash L. WARN PN 99897 Dash Rocker Switch Kit is recommended for UTV applications using VRX 25 and VRX 35 models

M. Ranger 570 Full Size model has a number of chassis variations. If vehicle has radiator bracket with 4 holes, use 90459 and short drum AXON or VRX.

If vehicle has 2 threaded holes on the front of the chassis

use 90930 and use a long drum AXON or VRX.

### **AXON & VRX BUMPER APPLICATION GUIDE**

MODEL	YEAR	BUMPER	VRX 25	VRX 35	VRX 45	AXON 35	AXON 45	AXON 55	AXON 45RC
CAN-AM/BRP (SXS)									
Maverick Trail (DPS)	17-19	102506	Х	Х		Х			T
Maverick Sport (DPS) (MAX DPS)	18-19	102506	Х	Х		Х			
HONDA (SXS)									
Pioneer 700 (Deluxe)	14-19	101698			Х		Х	Х	T
Talon	'18	104300			Х		Х	X	
Pioneer 1000 (EPS) (LE) (Deluxe)	16-19	101700			Х		Х	Х	
POLARIS (SXS)									
Ranger 900 (Crew)	13-19	101708			Х		Х	X	
Ranger 1000 (Crew)	18-19	101708			Х		X	Х	
RZR 900 (LE) (S) (4)	15-19	101702			Х		Х	Х	
RZR 1000 (XP) (EPS) (LE) (S) (4)	15-19	101702			Х		Х	Х	
RZR XP Turbo (4 Turbo)	16-18	101702			Х		Х	Х	
RZR XP Turbo	'19	103392			Х		Х	X	
RZR XP Turbo S	18-19	103420			Х		Х	Х	
YAMAHA (SXS)	•								
Wolverine X2	'19	101712			Х		Х	X	T
Wolverine X4	18-19	101712			Х		Х	Х	

# PLOW MOUNTING KIT APPLICATION GUIDE

C. Plow mount not compatible with OEM winch mount H. Plow mount must use Front Mount ATV base/tube assembly (Warn PN 92100) and ATV blade

MODEL	YEAR	CENTER PLOW MOUNTING KIT	FRONT PLOW MOUNTING KIT
ARCTIC CAT (ATV)			•
Alterra 400	16-17	85260	96970
Alterra 500	17-18	85260	96970
Alterra 700	15-18	63294	97596
Alterra TRV 500	'17	63294	97212
Alterra TRV 550	16-17	63294	97212
Alterra TRV 700	15-18	63294	97212
Alterra 1000 TRV	'17	63294	97212
700 TBX	12-17	63294	84354
700 VLX	17-19	63294	84354
1000 (Mudpro)	10-19	63294	84354
700 (Mudpro)	12-19	63294	84354
ARCTIC CAT (SXS)			
500 HDX	16-17		97420
Prowler 500	17-18		97420
700 HDX	16-17		97420
Prowler 700	15-17		97420
Prowler 1000	15-17		97420
Wildcat Sport	15-17		97215 <sup>H</sup>
Wildcat Trail	15-17		97215 <sup>H</sup>
CAN-AM/BRP (ATV)			
Outlander 450	16-19	89613	97130
Outlander 570	16-19	89613	97130
Outlander 650	13-19	89613	95840
Outlander 650 6X6	16-19		95840
Outlander 850	15-19	89613	95840
Outlander 1000	13-19	89613	95840
Outlander 1000R 6X6	16-19		95840
Renegade 570	16-19	89613	
Renegade 850	16-19	89613	
Renegade 1000	12-19	89613	
CAN-AM/BRP (SXS)			
Commander 800	11-19		85690 <sup>C</sup>
Commander 1000	11-19		85690 <sup>C</sup>
Maverick 1000	13-18		91255
Defender	16-19		95850
HONDA (ATV)			
Foreman TRX500	14-19	93901	93515
Rancher TRX420 (EPS) (FA) (FM) (FE) (FPE) (FPA) (FPM) 4x4	'14	93901	93515
Rancher TRX420 (AT) (EPS) (FA) (FM) (FE) (FPE) (FPA) (FPM) 4x4	15-19	93901	93515

MODEL		TER PLOW NTING KIT	FRONT PLOW MOUNTING KIT
	Mod	MING MI	MOONTING KIT
HONDA (SXS)			
Talon	118		104126
Pioneer 500 Pioneer 700	15-19   14-19		93730 <sup>H</sup> 93954 <sup>C</sup>
Pioneer 1000	16-19		93820
	10-13		33020-
KAWASAKI (ATV)	100.40	70550	00350
Brute Force 750	09-19	70558	80360
KAWASAKI (SXS)	lia ia T		
Mule 4000	10-19		83503
Mule 4010	09-19		83503
Mule PRO(FX) (FXT) (DX) (DXT)	15-19		95370
Mule SX	17-19		96990 <sup>H</sup>
Teryx	14-19		88330
Teryx 4	14-19		88330
KUBOTA (SXS)	00.40		03050
RTV500	08-19		83650
RTV-X900 RTV-X1100	14-19  14-19		83650
RTV-X1120	14-19		83650
RTV-X1140	16-19		83650 83650
POLARIS (ATV)	ן כו-סון		00000
ACE 500	17.10	05040	
	17-19	95848	
ACE 570	15-19	95848	
ACE 900	16-19	95848	100000
Sportsman 450 H.O.	16-19  15-19	94644 94644	100960 95160
Sportsman 570 (Utility) Sportsman 570 (SP, EPS)	16-19	94644	98678
Sportsman 850	15-19	80260	100960
Sportsman 1000	15-19	80260	100960
Sportsman 1000 Touring	15-19	00200	100960
POLARIS (SXS)	1.5 .5		,
General 1000 (4)	16-19		97340
Ranger 500	17-19		90546
Ranger 570 Mid-size (Crew)	15-19		90546
Ranger 570 Full-size (Crew)	15-19		90924
Ranger 900 (Crew)	13-19		90924
Ranger 1000 (Crew)	18-19		103050
Ranger EV	15-19		90546
Ranger Diesel	15-19		90924
RZR 570	12-19		80681 <sup>H</sup>
RZR 900 (LE) (S) (4)	15-19		97084 <sup>H</sup>
RZR 1000 (XP) (LE) (S) (4)	14-19		97084 <sup>H</sup>
RZR XP Turbo (4 Turbo)	16-19		97084 <sup>H</sup>
SUZUKI (ATV)			
King Quad 400	08-19	63840	80556
King Quad 500	08-19	70737	80558
King Quad 750	08-19	70737	80558
YAMAHA (ATV)			
Grizzly 700	16-19	88188	95745 <sup>C</sup>
Kodiak 450	18-19	88188	90855
Kodiak 700	16-19	88188	95745
YAMAHA (SXS)			
Wolverine	16-18		95475
Wolverine X2	<b>'19</b>		90865
Wolverine X4	18-19		90865
Vilsing	11E 10		0.2100

C. Plow mount not compatible with OEM winch mount H. Plow mount must use Front Mount ATV base/tube assembly (Warn PN 92100) and ATV blade

90865 92156

