

SIDE STEPS

SIDE STEPS



HEX SERIES SIDE STEPS

- Made of extruded aluminum and completed with a protective powder coat to stop corrosion in its tracks
- Integrated channel design allows you to adjust the position of the drop steps for customized placement
- Available in Textured Black, Gloss Black, or Silver
- Custom bracket kits (sold separately)



NXt RUNNING BOARDS

- Slip resistant rubber grommets line the 6" wide step area
- Available in black with black trim or black with chrome trim
- Regular Cab = 51" (1.3m), Extended Cab = 73" (1.85m), or Crew Cab = 86" (2.2m)
- Custom bracket kits (sold separately)



HEX SERIES CAST STEP

- Enclosed cast step design adds style and a larger step surface
- Integrated channel design allows you to adjust the position of the drop steps for customized placement
- Available in a Textured Black powder coat finish
- Custom bracket kits (sold separately)



NXc RUNNING BOARDS

- Slip resistant rubber grommets line the 5″ wide step area
- Available in black with black trim, black with chrome trim, or stainless with black trim
- -Full-length aluminum protective accent trim
- Standard = 71.5" (1.82m) or Compact = 65.5" (1.66m)
- Custom bracket kits (sold separately)



BED ACCESS STEP

- Features three aluminum cast steps on each side
- Gives you a boost up to access the bed of your truck from in front of your real wheel well
- Available in a textured black powder coat finish
- Utilizes Hex Series extrusion for preferred placement of each cast step
- Custom bracket kits (sold separately)



ROUGH STEP

- Aluminum or Steel construction protected by NRT™ powder coating
- Grated step surface allows dirt and debris to fall through and avoid build up
- Regular Cab = 51" (1.3m), Extended Cab = 73" (1.85m), or Crew Cab = 86" (2.2m)
- Custom bracket kits (sold separately)



6" SIDE STEP

- Constructed from tough, 16-gauge steel for a sleek clean look or Brite-Tread aluminum for more of a rugged off-road look
- Available in polished stainless steel, Brite-Tread aluminum, or with a textured black powder coat finish
- Molded plastic end caps and step pads
- Custom bracket kits (sold separately)



REAR TRANSIT ROUGH STEP

- Aluminum construction protected by NRT $^{\mbox{\tiny TM}}$ powder coating
- Grated step surface allows dirt and debris to fall through and avoid build up
- Custom fit bracket kit included

 $\mathsf{4}$

RUNNING BOARDS ACCESS STEPS



MOLDED SIDE STEP

- Textured poly plastic construction
- Reinforced steel underneath to ensure a sturdy step up
- Extended Cab = 73'' (1.85m), or Crew Cab = 86'' (2.2m)
- Custom bracket kits (sold separately)



NXt HITCH STEP DZ16300

- A secure step-up to access the cargo stowed on the roof rack of your van or SUV
- -Slip-resistant raised rubber grommets on step area ensure a secure footing
- Access items in the rear of your truck bed without dropping the tailgate
- -Installs into 2" trailer hitches (hitch pin included)



LOUVERED SIDE STEP

- Made of heavy-duty steel with fully welded ends
- Allows water and debris to drain through the board and keep the step area clear and slip free
- NRT™ textured black powder coat finish
- Extended Cab = 73'' (1.85m), or Crew Cab = 86'' (2.2m)
- Custom bracket kits (sold separately)



SERRATED HITCH STEP DZ15302S

- Constructed of heavy duty steel finished with a textured black NRT™ powder coat finish
- Rugged grated surface to ensure a safe step up
- Built in bottle opener and 10mm & 13mm hex wrenches
- Installs into 2" trailer hitches (hitch pin included)



3" ROUND & 4" OVAL NERF BARS

- Constructed from tough, 14-gauge 304 stainless steel material or tough, black 14-gauge mild steel
- Molded plastic step pads at each door to ensure secure footing on the step area







SIDE BOX STEP

- Gain access to the front of your truck bed or toolbox
- Cast aluminum step with non-slip surface attaches to the frame of your truck
- Black powder coat finish
- Mount using existing factory holes in front of your rear wheel
- 300lb. Capacity Driver side only



BRITE-TREAD RUNNING BOARDS

- -The classic style that started it all for Dee Zee
- Non-rusting Brite-Tread aluminum construction with front mud flap
- No drill, custom-fit bracing tucks under the vehicle to create a sleek look



BUMPER STEP

- Gain access to the rear of your truck bed with this handy step up
- Cast aluminum step with non-slip surface attaches to the frame of your truck
- Black powder coat finish
- Mount using existing factory holes below the bumper
- 300lb. Capacity Driver side only

*Custom-fit bracket kit for most applications ensures quick and easy installation Sold Separately

 $_{6}$

JEEP ACCESSORIES

JEEP ACCESSORIES



FREEDOM TOP RACK DZ4463JP

- 24" rack covers the front or rear doors of your JK/JL Wrangler or Gladiator
- Add another to cover both front AND rear doors
- Installs easily into existing drip rails
- 200 lb. tested weight capacity (static & dynamic)
- Cross-bars can be moved forward and backwards in the aluminum hex extrusion to mount accessories
- Rubber bumpers leave roof scratch free and provide additional stability
- Available Dee Zee accessories:
 - Solid Cargo Tray (right)
 - Hex Series Tie-Downs (pg. 18)





JL FULL ROOF RACK DZ4472JL

- Maximize the functionality of your Wrangler JL
- Full roof rack kit includes a 24" rack to cover the front doors AND a 60" rack that covers the backseat and cargo area
- Tested weight capacity:
 - 24" rack: 200 lb. (static & dynamic)
 - 60" rack: 600 lb. (static) | 225 lb. (dynamic)
- Cross-bars can be moved forward and backwards in the aluminum hex extrusion to mount accessories
- Adjustable extrusions make the roof rack ideal for tents, canoes, bikes, or travel
- Installs easily into existing drip rails
- Rubber bumpers leave roof scratch free and provide additional stability
- Available Dee Zee accessories:
 - Solid Cargo Tray (right)
 - Hex Series Tie-Downs (pg. 18)



SOLID CARGO TRAY DZ4470JP

- Great for mounting to roof racks or additional storage space in Wrangler JK & JL
- Made of durable steel and finished with NRT™
 (No Rust Technology) texture black powder coat
- Custom bracket kit mounts in rear cargo area using existing factory holes. (sold separately)
- No drilling or cutting required



REAR CARGO TRAY DZ4471JP

- Made of durable steel and finished with NRT™
 (No Rust Technology) texture black powder coat
- Features a two-piece bolt together design
- The shelf slides along Hex channel rails to reach cargo easier
- Slide the shelf out for full access to the cargo area
- Comes with two hex series tie downs
- Custom bracket kit for JK & JL models (sold separately)
- No drill installation



REAR DOOR WORK BENCH DZ4469JL

- Add sleek storage that folds when not in use
- Constructed of 14-gauge steel with a texture black coat for long lasting protection
- MOLLE panel design for increased functionality
- Maximum weight limit of 75 lbs.
- No drill installation using factory holes



SPARE TIRE ACCESSORY MOUNT DZ95040TB

- An easy way to add accessories to your spare tire
- Fits any vehicle with a rear mounted spare tire
- Elevated MOLLE panel design to secure items
- Steel construction topped with a textured black NRT™ powder coat
- Secured by any strap up to 3" wide (not included)

JEEP ACCESSORIES

JEEP ACCESSORIES



STANDARD JEEP BOX DZ6534JNTB

L: 36 W: 17 H: 13

- Fits 2 door and 4 door models

CARGO BOXES

- Lockable storage for Wrangler JK or JL
- Non-rusting .056 brite-tread aluminum with a texture black powder coat finish
- Pivoting design provides access to lower storage compartment without removing the box
- Thumb bolt secures the box to the floor and can only be accessed inside the tool box
- Water resistant foam gasket around the lid
- No-drill installation using factory holes



L: 37 W: 31 H: 13

- Fits 4 door models Only
- Angled front avoids interference with the rear door handle



LOUVERED SIDE STEPS

- Made of heavy duty 16-gauge steel
- Louvers allow mud, water, and debris pass through the step surface
- 6" wide step area
- Custom bracket kits (sold separately)



HEX SERIES SIDE STEPS

- Made from extruded aluminum and three powder coat finish options*
- Integrated channel design allows you to adjust the position of the steps for customized placement
- No drilling required for installation custom brackets (sold separately)
- Available in hoop step style or cast plate for a larger step surface

*Cast step available in texture black only



DZ4446JL (left)

- Requires Cowl Mount DZ4445JL for installation (**below**)

DZ4446JK (right)

- Mounts directing to existing factory holes
- All installation hardware is included
- *When A-Pillars are installed, Jeep windshield cannot be folded down



HOOD COWL LIGHT MOUNTS

DZ4445JK DZ4445JL (left)

- Utilizes factory mounting locations
- Custom fit applications for no-drill installation (hardware included)
- Heavy duty steel construction with texture black powder coat finish
- Compatible with A-Pillars (above) and Cube Light Brackets (pg. 13) (sold separately)



COWL CAP PROTECTOR DZ4461JL (left)

DZ4461JK (right)

- Mounts using existing factory holes
- Integrated channel to mount accessories

When A-Pillars, Cowl/Light Mounts are Installed, Jeep Windshield Cannot Be Folded Down

JEEP ACCESSORIES JEEP ACCESSORIES



FRONT & REAR DOORS

- Constructed of lightweight extruded aluminum
- Installs in seconds over OEM door pin (includes cap)
- Full length welds with texture black powder
- Interior door latch for a sleek exterior design
- Door latches meet FMVSS204 requirements for Original Equipment Automotive latches
- Contours to the existing door frame
- Sold as a set of 4
- Fits Wrangler JL and Gladiator



GARAGE DOOR HANGER

DZ4460JP

- Store your factory doors in your garage when they're not in use.



JK INTERIOR GRAB HANDLE

DZ4450JKF Front Handles (Sold in pairs)

DZ4450JKR **Rear Handles** (Sold in pairs)

- Grab a boost with a custom fit handle
- Mounts using existing factory holes
- Fits 2007-2018 Wrangler JK models

OTHER OPTIONS

Need a grab handle somewhere else? Wherever there's a hex channel you can mount a handle!



12



WINDSHIELD LIGHT MOUNT

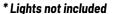
Light Bar Width Limitations JK & JL/Gladiator: 50.5"

DZ4462JK 1

- Requires DZ4446JK to install

DZ4462JL

- Requires 4445JL & 4446JL to install
- Also mounts to Gladiator
- Made of heavy duty steel with a texture black powder coat finish.
- Installation hardware included
- No drill installation











COWL CUBE LIGHT MOUNTS

- Made of heavy duty steel with texture black powder

- No drill mounting using existing bolt locations on

Double Light Mount DZ4447JK 1

LIGHT MOUNTS

* Lights not included

your Jeep

Double Light Mount DZ4453JL 2

Single Light Mount DZ4452JL 3













A-PILLAR CUBE LIGHT MOUNTS

- Must have A-Pillars to mount (pg. 11)
- Slide mount anywhere along the A-Pillar channel for customizable placement

Single Light Mount DZ4451JK 4

Single Light Mount DZ4451JL

- * Lights not included
- **When A-Pillars and Cowl Light Mounts are installed, Jeep windshield cannot be folded down

HOOD LIGHT MOUNT

Light Bar Width Limitations JK: 22.5" - 32.75" JL/Gladiator: 30.125" - 40.25"

DZ4456JP 5



- Mounts directly into hinges
- * Lights not included

TRUCK RACKS
TRUCK RACKS



CURVED ALUMINUM CAB RACKS

- Integrated channel system offers many accessory possibilities (right)
- Two cast aluminum tie-downs included
- 2.5" hexagonal aluminum tubing
- Bolt-on mounting feet install into existing stake pocket holes
- Heavy-duty ultra mesh (front) or open frame (rear)
- Use 2 racks to transport longer items such as ladders, lumber, piping, and canoes



ANGLED ALUMINUM CAB RACKS

Warehouse Distributor Exclusive

- Integrated channel system offers many accessory possibilities (right)
- Welded mounting feet install into existing stake pocket holes
- 2.5" hexagonal aluminum tubing
- Heavy-duty ultra mesh (front) or open frame (rear)
- Use 2 racks to transport longer items



HEX SERIES TRUCK RACK

- Integrated channels allow for adjusting the bars vertically for perfect placement
- Made from extruded hexagonal aluminum
- No-drill installation into existing stake pocket holes
- Durable, plastic end-caps
- Includes six bolts for mounting personalized accessories: lights/tie-downs not included
- 300lb. weight limit



INVIS-A-RACK

Invisible to Invaluable...IN SECONDS!

- Innovative cargo rack system
- Uprights hide away when not in use and pop-up in seconds for use with ladders, kayaks, and more!
- Lightweight, aluminum construction with a textured black powder coat finish
- Installs easily without drilling
- 500lb. capacity



HALF LADDER RACK


DZ95053 - Set of 2 Uprights

- Heavy-duty 1/8" thick steel tubing
- Gloss black powder-coated finish
- Hook and loop straps and ladder stop included
- Adjustable height and width
- Bolt-on installation drilling required
- Rated for 200lb. weight capacity per set (2)
- Width: 23" x Height: 52.5"



LOUVERED SPORT BAR

- Made of heavy-duty steel tubing with a textured black powder-coat
- Louvered side panels give an aggressive off-road look
- No-drill installation into the bed's stake pocket holes
- Easily add auxiliary lights in the top track
- * Lights not included
- Built-in third brake light wiring included



LIGHT MOUNTS

DZ95061 Medium
DZ95062 Large
DZ95063 Extra Large
DZ95064 Side Mount (left)

- Black NRT™ powder-coated steel
- Sold individually
- * Lights not included



TIE-DOWNS DZ95002

- Cast-aluminum construction
- Add anchor points to the integrated channels on Dee Zee Cab Racks
- Set of two

OVERLAND RACKS
HEX RAILS



1 START HERE ALUMINUM CAB RACKS

- Mid-size truck applications only
- Use 2 Dee Zee Cab Racks as a base (front/rear)
- Select from:

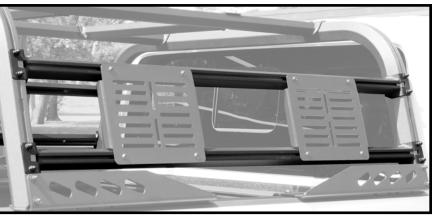
CURVED TOP: **Pg. 14**ANGULAR TOP: **Pg. 14**

 Use 2 open racks (pg. 14) or a protective mesh front/open rear combo (pg. 14)



HEX SERIES SIDE RAILS

- Hexagonal aluminum tubing with built-in channel for endless accessory options
- Cast stanchions mount in your stake pockets without drilling
- Add 3D protection and tie-down points to your truck's bed rail (pg. 18) (sold separately)
- Capacity Evenly Distributed: 200lbs.



2 TIE IT TOGETHER OVERLAND SIDE RAILS

#DZ95010TB - Mid-size Trucks Kit

Includes: 4 Side Rails (2 Per Side)


- Lightweight, extruded aluminum construction with textured black powder coat
- Adds strength by tying the front/rear racks together
- Full-length, inner/outer channels provide a blank canvas for endless accessory possibilities, such as the Dee Zee Overland MOLLE Panels (below)*

Side Rails Sold Separately & Required for Installation*

HEX SERIES CROSS RAILS

#DZ99799TB Set of 2 Cross Rails

- Installs onto Dee Zee Hex Series Side Rails (above)
- Full-length integrated channel design provides endless accessory possibilities such as roof top tents, recreational racks, and more!*
- Extruded aluminum construction protected by a textured black powder coat finish
- Cross bars can slide back & forth along the entire Side Rail channel for ideal placement
- Capacity: Dynamic: 200lbs. & Static: 600lbs.



3 ADD A TOP OVERLAND TOP RAILS

#DZ95020TB - Mid-size Trucks

Includes: 2 Top Rails / 2 Cross Rails

- Creates a top mounting surface for adding roof top tents, cargo carriers, athletic racks, and more!*
- Integrated channel allows for custom cross rail placement and easy accessory additions*


Weight Capacity: 225 lbs. dynamic & 600 lbs. static



UNIVERSAL CROSS RAILS

DZ99780TB Mid-Size DZ99781TB Full-Size

- Universal design installs under the lip of most truck beds
- Textured black extruded aluminum construction featuring a full-length integrated accessory channel
- Hole pattern in the stanchions provide further customization options:
- Add Tie-Down Anchors #DZ97903 (pg. 18)
- Add Hex Series Side Rails by
- Capacity: Dynamic: 225lbs. & Static: 600lbs.



4 VERSATILE MOUNTING OVERLAND MOLLE PANELS

#DZ95030TB - 12" Wide #DZ95031TB - 27" Wide

- Mounts to Overland Side Rails (above) to provide a convenient/modular mounting surface**
- Constructed of 14 gauge steel with a NRT™ textured black powder coat finish

HEX SERIES IN-BED RAILS

- Installs into existing bed mounting points in RAMs and Jeep Gladiators
- Full-length integrated channel for mounting accessories*:
 - Tie-Down Anchors #DZ99700TB (pg. 18)
- MOLLE Panels (left)

*Dodge applications require Dee Zee Truck Bed Tie-Downs to Install #DZ97913 - x3 Sets * BED ACCESSORIES
BED ACCESSORIES



TRUCK BED TIE DOWNS

- An easy way to add tie-down points for securing cargo
- Rated for up to 250 lbs
- No-drill installation into existing bed mounting points
- Made from cast aluminum
- Available for Silverado, Sierra, Colorado, Canyon, F-150, Super Duty, Ranger, and RAM.



HEX SERIES TIE-DOWNS

#DZ99700TB 2 Pack

- Add convenient anchor points to the integrated channels on Dee Zee Hex Series Products:
 - Truck Racks (pg. 14)
 - Side Rails (pg. 17)
 - Cross Rails (pg. 17)
 - Jeep Roof Racks (pg. 8)
 - Overlanding Racks (pg. 16)
- Slide and Lock Design
- Rated for 200 lbs.



- Polished stainless steel construction
- Custom length applications install into stake pocket holes
- Thick, 1.9" diameter
- No-drill installation on full-size applications
- Mid-size trucks require drilling for installation



SIDE BED CAPS

- Brite-Tread aluminum construction, also available with gloss black powder coat
- Custom-fit applications
- Fits perfectly over factory plastic*
- 2 Styles available: Standard with no holes or with stake pocket holes
- *Tailgate Protectors and Side Bed Caps cannot be installed if factory plastic has been removed



TAILGATE PROTECTORS

- 2 Styles available:
 - Standard Tailgate Cap
 - Full Tailgate Protector (left)
- Brite-Tread aluminum construction, also available with gloss black powder coat
- Custom-fit applications
- Fits perfectly over factory plastic*
- *Tailgate Protectors and Side Bed Caps cannot be installed if factory plastic has been removed



HEAVY DUTY BED MATS

- Prevent cargo from shifting and damaging your bed
- Rubber cleats help hold the mat in place & allow water to drain
- Resists most chemical and oil spills
- Custom-fit applications contour wheel wells
- 3/8" (9.52mm) thick, tear-resistant rubber construction
- Universal utility mats also available



TAILGATE MAT DZ86700

- Universal width fits most full-size pickups
- 60" x 19.5" some trimming may be required
- Extra thick, 3/8" cord-enhanced rubber
- Can be trimmed to fit mid-size trucks
- Mounting hardware included
- Drilling required for installation



TAILGATE ASSIST

Safely control the drop rate of your truck's tailgate!

- Custom designed specifically by make/model
- High quality, extensively tested for heavy use
- Works in conjunction with factory cables
- Easy, no-drill installation installs in minutes
- All hardware included minimal tools required
- Installs on driver side only 1 unit per truck

NEW PRODUCTS

VEHICLE ACCESSORIES



TAILGATE BOARD


- Solid work surface screws into existing factory holes
- 1/2" thick HDPE polymer composition
- UV and extreme weather resistant
- Maintenance-free, for easy to clean up
- Excellent impact resistance





UNDER SEAT STORAGE DRAWER

- Under seat slide and store for full size Chevy and Ford
- Mounts under the rear seat for lockable storage (hardware included)
- Pull out drawer can be accessed from the driver or passenger side
- Heavy-duty steel construction with texture black NRT^TM powder coat
- Three plastic partitions to contain items for transport
- Three year warranty











MUD FLAPS

- Fits most trucks, vans, and SUVs
- Installs in minutes
- Mounting hardware included
- Sold in pairs

UNIVERSAL BRITE-TREAD DZ1808 1

- 11" x 19" (with radius notch)
- Classic Brite-Tread aluminum
- Fits front or rear wheels

UNIVERSAL BLACK-TREAD DZ1808TB 2

- 11" x 19" (with radius notch)
- Textured black powder coat finish
- Fits front or rear wheels

UNIVERSAL PLASTIC DZ17939 3

- 11" x 18" with notch
- Fits front or rear wheels

BRITE-TREAD DZ1800 4

- 12" x 16"
- Classic Brite-Tread aluminum finish
- Fits full size trucks
- Measure for clearance
- Fits rear wheels only

ALL WEATHER FRONT MATS 5

DZ90710

- 19" x 28"
- Edges can be trimmed

ALL WEATHER TREAD MATS 6

DZ90709

- Brite-Tread aluminum insert
- 20.5" x 27"

ALL WEATHER REAR MATS 7

DZ90713

- 17" x 17"

ALL WEATHER FULL-WIDTH MAT 8

DZ90711

- Sold individually
- 61" x 27" Overall

VEHICLE ACCESSORIES

VEHICLE ACCESSORIES



DITCH LIGHT MOUNTS

- Custom fit for full size trucks
- Installs in minutes
- Mounting hardware included
- * Lights not included





K-SERIES BUMPERS

- Custom crafted for your specific year, make, and model
- Hassle-free installation no drilling, welding, or cutting
- Limited lifetime warranty on manufacturing, 1-year warranty on black powder coat finish

HALF TON FRONT BUMPER

- Removable mesh inserts for an alternate look
- Cut-outs provided on each side for standardized LED lighting sizes plus a center opening for up to 20" light bar
- * Lights not included



HEAVY DUTY FRONT BUMPER

- Cut-outs provided on each side to accommodate OEM fog lights or customize with LED cube lights
- * Lights not included



REAR BUMPER

- Bumpers are first e-coated then powder-coated textured black featuring NRT™ to inhibit corrosion
- Integrated steps on either side of the rear bumper provide easy bed access



STANDARD BULL BAR

- 3" diameter, mandrel-bent steel
- Available in polished stainless or black powder coat finish
- Pre-drilled holes for auxiliary lights
- Skid plate offers additional protection

Removable if preferred

* Lights not included



NXb BULL BAR

- 3" diameter, mandrel-bent 18-gauge steel
- Available in polished stainless or black powder coat finish
- Equipped with adjustable light bar mounting bracket to accommodate up to 20″ light bar
- Durable skid plate with stylish diagonal vents
- * Lights not included



BULL BAR LICENSE PLATE MOUNT

DZLPMOUNT - Standard

- Legally relocate your front license plate



BUMPER GUARD

- Strong lightweight aluminum construction
- Heavy-duty rubber bumper trim
- Protective and stylish textured black powder coat finish
- Channeled design allows for mounting lights & accessories *Sold separately

Note: Not designed for use with proximity sensors, laser speed control sensors, etc.

TOOL BOXES

POLY TOOL BOXES



PLATINUM TOOL BOX DZ93170TB

- Automotive-grade handles allow for smooth operation and secure closure
- Constructed of heavy gauge .090 Brite-Tread aluminum
- The automotive-grade rubber bulb seal keeps out the elements
- Features a heavy duty steel tray
- With a smooth extruded aluminum reinforced lid


Available in: Crossover



BLUE LABEL TOOL BOXES

- The automotive-grade rubber bulb seal keeps out the elements
- Self-adjusting strikers close tightly no matter how hard you push
- Added security with push button latches
- Full length hidden piano hinge for extra strength
- Removable tool tray in crossover styles
- · Built-in divider for convenience and strength

Available in: Crossovers, Chests, and Side Mounts



RED LABEL TOOL BOXES

- The closed cell foam gasket keeps out the elements
- Self-adjusting strikers close tightly no matter how hard you push
- Added security with lockable paddle or pull handle
- Full length hidden piano hinge for extra strength
- Removable tool try in crossover styles
- Built-in divider for convenience and strength

Available in: Crossovers, Chests, and Side Mounts



HARDWARE TOOL BOXES - STEEL

Storage products built with the contractor in mind but versatile enough for the rest of us

- Sturdy 20-gauge steel
- NRT™ corrosion resistant powder coating
- Paddle handle latches and self-adjusting strikers
- Full length piano hinge for extra strength
- Closed cell foam gasket

Available in: Crossover, chests, and side mounts



POLY CROSSOVER DZ6163P & DZ6170P

- Combines the functionality of a crossover box with the benefits of a poly plastic container
- Features a full-length locking rod that engages strikers built into the lid
- Single cam lock secures the lid tightly
- Overlapping lid deflects water
- Double-walled lid for extra support
- Integrated frame supports
- Installation bracket included
- Textured poly plastic with brite-tread pattern

SMALL POLY CHEST DZ6535P

- Fits great in SUV's
- Molded locking tabs*
- Double wall lid for extra support

LARGE POLY CHEST DZ6537P

- Rigid frame resists warping
- Molded locking tabs*
- Double wall lid for extra support



LARGE TRIANGLE TRAILER BOX DZ91717P

- Dimensions: Back-36", Front-18", Width-19.5", Height-18"
- Rigid poly plastic frame resists warping
- Lightweight yet solid construction
- Double wall lid for extra support
- Perfect fitment for trailer tongues
- Steel hasp provides security*



POLY WHEEL WELL BOX DZ95P

- Fits behind the truck wheel well
- Lid reverses easily for driver or passenger side application
- Sturdy full length hinge
- Lockable lift-up lid
- Does not interfere with most tonneaus covers

*PADLOCK NOT INCLUDED 25

TOP SIDERS & UNDERBED TOOL BOXES











5 DRAWER WHEEL WELL BOX

DZ95D (steel) DZ95DA (aluminum outer shell)

- 5 drawers with single door opening and cam lock
- Quick release mounting plate for easy removal
- Steel constructed drawers with guide rails for smooth operation

ALUMINUM WHEEL WELL BOX

DZ94(B) Driver side
DZ95(B) Passenger side

- Lockable storage behind wheel wells
- Lift-up lid with a sturdy piano hinge
- Fits full size trucks with 6' and 8' beds
- Available in Brite-Tread aluminum and gloss black

TRIANGLE TRAILER BOX

4 sizes available

- Brite-Tread aluminum construction
- Lockable paddle handle
- Gas shock to support the lid
- Great for trailer tongue storage

NARROW TOOL BOXES

DZ6163N Mid size DZ6170N Full size

- Narrow profile design fits great for today's short bed trucks
- Lockable paddle handles, gas shocks, and foam gasket to keep the elements out

ATV TOOL BOXES

M206 Small M207 Large

- Great for universal storage
- Gloss black powder coat finish
- ATV mounting hardware included



TOPSIDER TOOL BOXES

- Storage for the top rail of the truck bed
- Lockable stainless steel t-handle latch
- Drop down doors for easy access
- Safety chains to support the door
- Water resistant c-channel and bulb seal
- All mounting hardware included

Many sizes available!



UNDERBED TOOL BOXES

- Brite-Tread aluminum and steel storage with mounting versatility
- Water-channel and bulb seal help keep out water
- T-handle creates a tight barrier when closed
- Take 4.5" from length & height to get opening dimensions
- Mounting brackets sold separately

Many sizes available!



UNDERBED BOX MOUNTING BRACKETS DB-2502

- Securely mount underbed boxes
- Heavy duty welded steel construction
- Sold in pairs
- Required for installation
- 18" H x 2" W x 18" H

TOOL BOX ACCESSORIES TOOL BOX ACCESSORIES



DZ97904

- Premium Mounting Kit
- Replaces standard J-bolt

*Not recommended for Ford Aluminum Beds



DZ97910

- Ford Aluminum Bed Premium Mounting Kit
- Custom-designed for secure fit



GRIP TAPE DZ46

- 2-11/16" x 12' black adhesive tape
- *Use it anywhere for a non-slip surface



DZ97906

- Hitch bracket for chests



DZTBSHOCK1

10.5" 80 lb. Shock - ball & socket mount



DZTBSHOCK2

10" 70 lb. Shock - blade/eyelet mount



DZTBSHOCK3

10.5" 60 lb. Shock - ball & socket mount



DZTBSHOCK4

10.875" 40 lb. Shock - ball & socket mount

*Protective sleeve





DZTBLATCH1(B) (stainless steel or black)

- Locking-hook style latch *Lock and keys included

DZTBLATCH2 (stainless steel)

- Non-locking - hook style latch





DZTBLATCH3 (stainless steel)

- Locking - post style latch *Lock and keys included

DZTBLOCK1

- Replacement lock cylinder with pair of keys





DZTBLATCH4 (stainless steel)

- Locking - pull-handle latch. *Lock and keys included

DZTBLATCH4B (black powder coat)

- Locking - pull-handle latch. *Lock and keys included





DZTBSTRIKER2

- Striker/lid catch for hook style latches

DZTBSTRIKER

- Striker/lid catch for post style latches





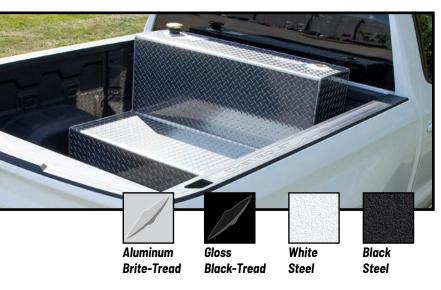
DZTBTRAY1 Plastic tool box tray

- Molded plastic construction
- 10lb. weight limit

DZTBMAT2

- Non-slip mat with no rust™ by Zerust® vapor shield
- 70" x 20"
- .042 thickness

TANKS TANK ACCESSORIES



TRANSFER TANKS

- Internal baffles controls flow of liquid and adds strength
- Mounting tabs secures tank to truck bed
- Radius curves design allows liquid to move freely around corners and eliminates pressure on weld points
- Drain plugs allow for draining the tank by gravity
- Lockable breathing cap reduces pressure & eliminates the vacuum when pumping

Available in: Rectangle, Square, Combo, or L-shaped



AUXILIARY TANKS

The same great tanks you rely on, now with the ability to feed directly into the fuel line of your diesel vehicle.

- All standard tank features like lockable-Breathing Caps, Drain Plugs, Radius Curves...**see above**
- Pressure tested to 29 PSI: Federal Regulation 178.814
- Full-size baffles add extra strength and controls motion

Available in: Rectangle, Square, Combo, or L-shaped



COMBO TANKS

- The convenience of a Utility Chest mounted to a Transfer Tank
- Red Label Utility Chest features lockable paddle handles, lid stiffner, and gas shocks (pg. 24)
- All standard tank features like lockable-Breathing Caps, Drain Plugs, Radius Curves...**see above**

CREATE YOUR OWN:

Mix and match colors and finishes of Red Label Utility Chests **(pg. 24)** and L-shaped tanks to create your own custom combo tank using **DZBKTCOMBO**



acont acont

CONNECTOR KITS Sold Separately

- Feed diesel directly into your fuel line
- All hoses and hardware included; some cutting required to OEM fuel hose
- Not designed for continuous flow. Valve must be closed during vehicle operation

DZGASCAP

- Vented cap and neck for transfer tanks
- *Padlockable



DZGASCAP2

- Replacement vented cap only
- *Does not include threaded neck
- *Padlockable



DZGASCAP3

- Built-in lock, vented cap, and neck for transfer tanks
- *Lock & keys included



DZBKTCOMBO

- Use this bracket to attach the two and create your very own custom combo tank.
- Choose between a 48" or 56" Red Series Chest
- Choose between 48" or 56" L-Shaped tank

BUILD THIS VEHICLE

BUILD THIS VEHICLE



WEEKENDER

- K-Series front and rear bumpers
- NXt Running Boards
- Invis-A-Rack



EVERY DAY DRIVER

- Red Label Crossover Tool Box
- Small Poly Chest
- Full Tailgate Protector
- Stainless Steel 6" Nerf Bars
- Custom Fit Bed Mat



FLEET READY

- K-Series front and rear bumpers
- Bumper Step
- Hex Series Hoop Steps
- Hex Series Cab Rack
- Topsider Tool Boxes
- Underbed Tool Boxes



OFF ROAD

- K-Series front and rear bumpers
- Bumper Guard
- Louvered Running Boards
- Louvered Sport Bar



JEEP WRANGLER

- JL Roof Rack
- Hex Series Doors
- Louvered Running Boards
- A-pillar Light Mount
- Hood Cowl Light Mounts
- Hood Light Mount
- Cowl Cube Light Mounts



HEX SERIES TRUCK

- K-Series front and rear bumpers
- Hex Series Hoop Steps
- Hex Series Side Rails
- Hex Series Cab Rack
- Blue Label Crossover Tool Box
- Bumper Step



WINTER GET AWAY

- Hex Series Hoop Steps
- Rounded Aluminum Cab Rack
- Red Label Crossover Tool Box
- Small Poly Chest
- Custom Fit Bed Mat
- NXt Hitch Step



JEEP GLADIATOR

- Freedom Top Roof Rack
- Solid Cargo tray
- Hex Series Doors
- Hex Series Hoop Steps
- Hood Light Mount
- Hood Cowl Mount
- Rounded Aluminum Cab Racks
- Overland Side Rails
- Overland Top Rails
- Overland MOLLE Panels