

MERCEDES VAN SOLUTIONS

FOR SPRINTER AND METRIS VANS





Mercedes-Benz

weather guard Designed with the professional in mind

WEATHER GUARD[®] Van Solutions deliver unmatched organization, productivity, and durability, backed by a Limited Lifetime Warranty.

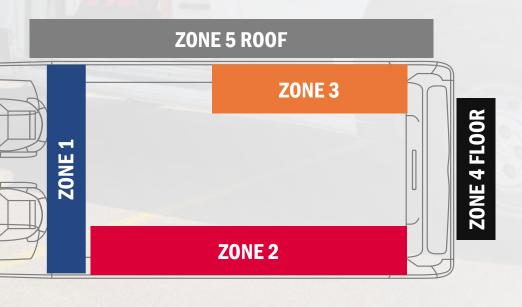


WEATHER GUARD[®] Van Solutions are ready to roll with game changing improvements based on years of research and your input. Completely retooled shelving, improved bulkheads, customizable organizational features, and a host of smart new accessories, designed around the common sense idea that tools and equipment belong on the shelf, not the floor.

TABLE OF CONTENTS

The PRO PACKAGES for Mercedes Sprinter and Mercedes Metris vans on the next few pages can be used as a complete upfit package or a starting point for a custom upfit. Van layout dimensions are on the back cover if you're looking for something more custom or just need some detailed information about your van's interior. If you need more help, your local WEATHER GUARD® Truck and Van Equipment distributor is a great resource for all your upfitting questions.

| | PRO PACKAGES | |
|----|-------------------------------|-------|
| า | Sprinter 144" WB | 4-5 |
| ng | Sprinter 170" WB | |
| ig | Metris | 8-9 |
| | BULKHEADS | |
| | ADJUSTABLE SHELVING | 11 |
| | SECURE STORAGE/ MOUNTING KITS | 12 |
| | MOUNTING KITS | 12 |
| | ACCESSORIES | 13-14 |
| | CABINETS | 16 |
| D | RAWER UNITS | 17 |
| RO | OF RACKS | |



SPRINTER PACKAGES 144" WHEEL BASE



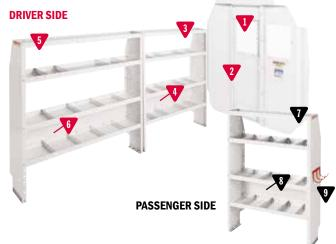
From contractors to plumbers and electricians, we know that hard working professionals need flexibility to fit a new van to the job. These packages are customizable for your needs now or in the future with shelving and accessories starting on page 9.

Sprinter Mounting Kit

- Heavy gauge steel mounting plates distribute shelf load and provide secure mounting to van interior
- Mounts directly to reinforced weld nuts and cargo tie-downs or into existing holes (no drilling)
- Faster installation with reduced risk of damage to van during installation

| MODEL | DESCRIPTION | WEIGHT |
|-------------|--------------------------------------|---------|
| 975301-3-01 | Sprinter 144" WB SR, HR Mounting Kit | 19 lbs. |

COMMERCIAL / BASE



600-8450R Commercial Shelving Package

| | MODEL | DESCRIPTION | QUANTITY |
|-------------|-------------|---|----------|
| 1 | 96122-3-01 | Screen Bulkhead - Sprinter | 1 |
| 2 | 96901-3-01 | Swing Door Conversion Kit | 1 |
| 3 | 9375-3-03 | Adjustable 4 Shelf Unit (52" x 60" x 131/2") | 1 |
| 4 | 9605-3-01 | Accessory Back Panel (for 52" shelf unit 141/2" tall) | 1 |
| 5 | 9376-3-03 | Adjustable 4 Shelf Unit (60" x 60" x 131/2") | 1 |
| 6 | 9606-3-01 | Accessory Back Panel (or 60" shelf unit 141/2" tall) | 1 |
| 7 | 9374-3-03 | Adjustable 4 Shelf Unit (42" x 60" x 131/2") | 1 |
| 8 | 9604-3-01 | Accessory Back Panel (for 42" shelf unit 141/2" tall) | 1 |
| 9 | 9893-7-01 | REDZONE 3 Hook Cord or Tool Holder | 1 |
| *10 | 975301-3-01 | Van Shelf Mounting Kit - Sprinter 144" WB | 1 |
| * Not Shown | | | |

GENERAL SERVICE / CONTRACTOR

DRIVER SIDE

600-8451R General Service/Contractor Package

| | MODEL | DESCRIPTION | OUANTITY |
|-------|-------------|---|----------|
| | | | |
| 1 | 96122-3-01 | Screen Bulkhead - Sprinter | 1 |
| 2 | 96901-3-01 | Swing Door Conversion Kit | 1 |
| 3 | 9375-3-03 | Adjustable 4 Shelf Unit (52" x 60" x 131/2") | 1 |
| 4 | 9605-3-01 | Accessory Back Panel (for 52" shelf unit 141/2" tall) | 2 |
| 5 | 9376-3-03 | Adjustable 4 Shelf Unit (60" x 60" x 131/2") | 1 |
| 6 | 9606-3-01 | Accessory Back Panel (for 60" shelf unit $14\frac{1}{2}$ " tall) | 2 |
| 7 | 9859-7-01 | REDZONE Medium 6 Bin Set (13") | 1 |
| 8 | 9892-7-01 | REDZONE 2 Hook Holder (5" diameter) | 1 |
| 9 | 9391-3-03 | Heavy Duty Shelf Unit (for Secure Storage Modules - 42" x 60" x 16") | 1 |
| 10 | 9045-3-02 | 5 Drawer Secure Storage Module (42" x 17" x 16") | 1 |
| 11 | 9604-3-01 | Accessory Back Panel (for 42" shelf unit 141/2" tall) | 1 |
| 12 | 9893-7-01 | REDZONE 3 Hook Cord or Tool Holder | 1 |
| *13 | 975301-3-01 | Van Shelf Mounting Kit - Sprinter 144" WB | 1 |
| * Not | Shown | | |

CABLE / PLUMBING

HVAC / MECHANICAL

8

DRIVER SIDE 6



600-8452R Cable/Plumber Package

| | MODEL | DESCRIPTION | QUANTITY |
|------|-------------|--|----------|
| 1 | 96122-3-01 | Screen Bulkhead - Sprinter | 1 |
| 2 | 96901-3-01 | Swing Door Conversion Kit | 1 |
| 3 | 9375-3-03 | Adjustable 4 Shelf Unit (52" x 60" x 131/2") | 1 |
| 4 | 9605-3-01 | Accessory Back Panel (for 52" shelf unit 141/2" tall) | 2 |
| 5 | 9376-3-03 | Adjustable 4 Shelf Unit (60" x 60" x 131/2") | 1 |
| 6 | 9606-3-01 | Accessory Back Panel (for 60" shelf unit 141/2" tall) | 2 |
| 7 | 9893-7-01 | REDZONE 3 Hook Cord or Tool Holder | 1 |
| 8 | 9391-3-03 | Heavy Duty Shelf Unit (for Secure Storage Modules - $42" \times 60" \times 16")$ | 1 |
| 9 | 9045-3-02 | 5 Drawer Secure Storage Module (42" x 17" x 16") | 1 |
| 10 | 9604-3-01 | Accessory Back Panel (for 42" shelf unit 14 ¹ / ₂ " tall) | 1 |
| 11 | 9893-7-01 | REDZONE 3 Hook Cord or Tool Holder | 1 |
| 12 | 9504-3-01 | Shelf Door (for 42" shelf unit) | 1 |
| *13 | 975301-3-01 | Van Shelf Mounting Kit = Sprinter 144" WB | 1 |
| * No | ot Shown | | |

600-8453R HVAC/Mechanical Package

| | MODEL | DESCRIPTION | OUANTITY |
|------|-------------|--|----------|
| | | | |
| 1 | 96122-3-01 | Screen Bulkhead - Sprinter | 1 |
| 2 | 96901-3-01 | Swing Door Conversion Kit | 1 |
| 3 | 9375-3-03 | Adjustable 4 Shelf Unit (52" x 60" x 13½") | 1 |
| 4 | 9505-3-01 | Shelf Door (for 52" shelf unit) | 1 |
| 5 | 9605-3-01 | Accessory Back Panel (for 52" shelf unit 141/2" tall) | 2 |
| 6 | 9376-3-03 | Adjustable 4 Shelf Unit (60" x 60" x 13½") | 1 |
| 7 | 9606-3-01 | Accessory Back Panel (for 60" shelf unit $14\frac{1}{2}$ " tall) | 2 |
| 8 | 9859-7-01 | REDZONE Medium 6 Bin Set (13") | 1 |
| 9 | 9880-3-01 | Literature Holder 6 Compartment | 1 |
| 10 | 9863-3-01 | Refrigerant Tank Rack (2x 30#, 1x 50#) | 1 |
| 11 | 9391-3-03 | Heavy Duty Shelf Unit (for Secure Storage Modules - 42" x 60" x 16") | 1 |
| 12 | 9045-3-02 | 5 Drawer Secure Storage Module (42" x 17" x 16") | 1 |
| 13 | 9893-7-01 | REDZONE 3 Hook Cord or Tool Holder | 1 |
| *14 | 975301-3-01 | Van Shelf Mounting Kit - Sprinter 144" WB | 1 |
| * No | ot Shown | | |

ELECTRICAL DRIVER SIDE 7 14 16 15 12 PASSENGER SIDE

PASSENGER SIDE

600-8454R Electrical Package

| | MODEL | DESCRIPTION | UANTITY |
|-----|-------------|---|---------|
| 1 | 96122-3-01 | Screen Bulkhead - Sprinter | 1 |
| 2 | 96901-3-01 | Swing Door Conversion Kit | 1 |
| 3 | 9375-3-03 | Adjustable 4 Shelf Unit (52" x 60" x 131/2") | 1 |
| 4 | 9505-3-01 | Shelf Door (for 52" shelf unit) | 1 |
| 5 | 9605-3-01 | Accessory Back Panel (for 52" shelf unit 141/2" tall) | 2 |
| 6 | 9376-3-03 | Adjustable 4 Shelf Unit (60" x 60" x 13 1/2") | 1 |
| 7 | 9859-7-01 | REDZONE Medium 6 Bin Set (13") | 1 |
| 8 | 9606-3-01 | Accessory Back Panel (for 60" shelf unit 141/2" tall) | 2 |
| 9 | 9858-7-01 | REDZONE Small 6 Bin Set (13") | 1 |
| 10 | 9882-7-01 | REDZONE Wire Spool Holder End Mount | 1 |
| 11 | 9391-3-03 | Heavy Duty Shelf Unit (for Secure Storage Modules - 42" x 60" x 16") | ° 1 |
| 12 | 9045-3-02 | 5 Drawer Secure Storage Module (42" x 17" x 16") | 1 |
| 13 | 9504-3-01 | Shelf Door (for 42" shelf unit) | 1 |
| 14 | 9604-3-02 | Accessory Back Panel (for 42" shelf unit 141/2" tall) | 1 |
| 15 | 9880-3-01 | Literature Holder 6 Compartment | 1 |
| 16 | 9893-7-01 | REDZONE 3 Hook Cord or Tool Holder | 1 |
| *17 | 975301-3-01 | Van Shelf Mounting Kit - Sprinter 144" WB | 1 |
| * N | ot Shown | | |



SPRINTER PACKAGES 170" WB / 170" WB - EXTENDED LENGTH

NEW!

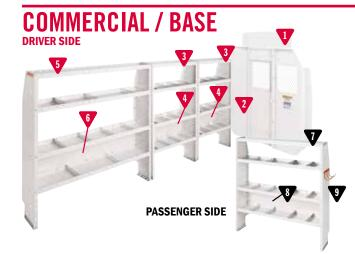


Our Pro Packages help you organize your equipment and supplies, large and small. From recips, drills and hand tools to expensive test equipment, the packages are customizable to meet your specific storage needs with a wide range of accessories starting on page 13.

Sprinter Mounting Kit

- Heavy gauge steel mounting plates distribute shelf load and provide secure mounting to van interior
- Mounts directly to reinforced weld nuts and cargo tie-downs or into existing holes (no drilling)
- Faster installation with reduced risk of damage to van during installation

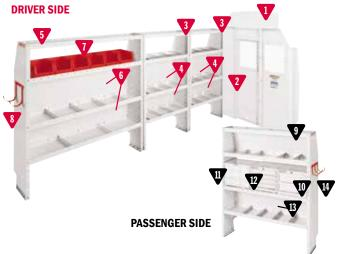
| MODEL | DESCRIPTION | WEIGHT |
|-------------|--------------------------------------|---------|
| 975302-3-01 | Sprinter 170" WB SR, HR Mounting Kit | 25 lbs. |



600-8450L Commercial Shelving Package

| | MODEL | DESCRIPTION | QUANTITY |
|-------------|-------------|---|----------|
| 1 | 96122-3-01 | Screen Bulkhead - Sprinter | 1 |
| 2 | 96901-3-01 | Swing Door Conversion Kit | 1 |
| 3 | 9373-3-03 | Adjustable 4 Shelf Unit (36" x 60" x 131/2") | 2 |
| 4 | 9603-3-01 | Accessory Back Panel (for 36" shelf unit 14 ¹ / ₂ " tall) | 2 |
| 5 | 9376-3-03 | Adjustable 4 Shelf Unit (60" x 60" x 131/2") | 1 |
| 6 | 9606-3-01 | Accessory Back Panel (or 60" shelf unit $14\frac{1}{2}$ " tall) | 1 |
| 7 | 9376-3-03 | Adjustable 4 Shelf Unit (60" x 60" x 131/2") | 1 |
| 8 | 9606-3-01 | Accessory Back Panel (for 60" shelf unit 141/2" tall) | 1 |
| 9 | 9893-7-01 | REDZONE 3 Hook Cord or Tool Holder | 1 |
| *10 | 975302-3-01 | Van Shelf Mounting Kit - Sprinter 170" WB | 1 |
| * Not Shown | | | |

GENERAL SERVICE / CONTRACTOR

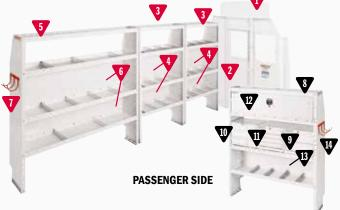


600-8451L General Service/Contractor Package

| | MODEL | DESCRIPTION | QUANTITY |
|-------|-------------|---|----------|
| 1 | 96122-3-01 | Screen Bulkhead - Sprinter | 1 |
| 2 | 96901-3-01 | Swing Door Conversion Kit | 1 |
| 3 | 9373-3-03 | Adjustable 4 Shelf Unit (36" x 60" x 131/2") | 2 |
| 4 | 9603-3-01 | Accessory Back Panel (for 36" shelf unit 141/2" tall) | 4 |
| 5 | 9376-3-03 | Adjustable 4 Shelf Unit (60" x 60" x 131/2") | 1 |
| 6 | 9606-3-01 | Accessory Back Panel (for 60" shelf unit 141/2" tall) | 2 |
| 7 | 9859-7-01 | REDZONE Medium 6 Bin Set (13") | 1 |
| 8 | 9892-7-01 | REDZONE 2 Hook Holder (5" diameter) | 1 |
| 9 | 9375-3-03 | Adjustable 4 Shelf Unit (52" x 60" x 131/2") | 1 |
| 10 | 9912-3-02 | 2 Drawer Cabinet (16" x 14" x 12") | 1 |
| 11 | 9909-3-02 | Parts Cabinet 9 Bin (16" x 12" x 12") | 1 |
| 12 | 9914-3-02 | 4 Drawer Cabinet (16" x 14" x 12") | 1 |
| 13 | 9605-3-01 | Accessory Back Panel (for 52" shelf unit 141/2" tall) | 2 |
| 14 | 9893-7-01 | REDZONE 3 Hook Cord or Tool Holder | 1 |
| *15 | 975302-3-01 | Van Shelf Mounting Kit - Sprinter 170" WB | 1 |
| * Not | t Shown | | |

CABLE / PLUMBING

DRIVER SIDE



600-8452L Cable/Plumber Package

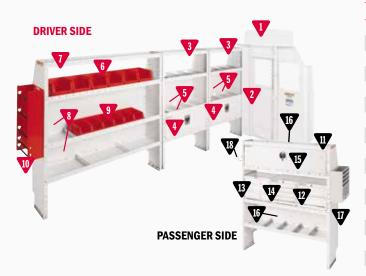
| | MODEL | DESCRIPTION | QUANTITY |
|------|-------------|---|----------|
| 1 | 96122-3-01 | Screen Bulkhead - Sprinter | 1 |
| 2 | 96901-3-01 | Swing Door Conversion Kit | 1 |
| 3 | 9373-3-03 | Adjustable 4 Shelf Unit (36" x 60" x 13 ¹ / ₂ ") | 2 |
| 4 | 9603-3-01 | Accessory Back Panel (for 36" shelf unit 141/2" tall) | 4 |
| 5 | 9376-3-03 | Adjustable 4 Shelf Unit (60" x 60" x 131/2") | 1 |
| 6 | 9606-3-01 | Accessory Back Panel (for 60" shelf unit 141/2" tall) | 2 |
| 7 | 9893-7-01 | REDZONE 3 Hook Cord or Tool Holder | 1 |
| 8 | 9375-3-03 | Adjustable 4 Shelf Unit (52" x 60" x 13 ¹ / ₂ ") | 1 |
| 9 | 9912-3-02 | 2 Drawer Cabinet (16" x 14" x 12") | 1 |
| 10 | 9909-3-02 | Parts Cabinet 9 Bin (16" x 12" x 12") | 1 |
| 11 | 9914-3-02 | 4 Drawer Cabinet (16" x 14" x 12") | 1 |
| 12 | 9505-3-01 | Shelf Door (for 52" shelf unit) | 1 |
| 13 | 9605-3-01 | Accessory Back Panel (for 52" shelf unit 14 ¹ / ₂ " tall) | 2 |
| 14 | 9893-7-01 | REDZONE 3 hook cord or tool holder | 1 |
| *15 | 975302-3-01 | Van Shelf Mounting Kit - Sprinter 170" WB | 1 |
| * No | ot Shown | | |

600-8453L HVAC/Mechanical Package

| | 60 | 00-8453L | HVA |
|----------------|----|------------|--------|
| DRIVER SIDE | | MODEL | DESCR |
| | 1 | 96122-3-01 | Scree |
| | 2 | 96901-3-01 | Swing |
| 9 35 | 3 | 9863-3-01 | Refrig |
| 2 6 | 4 | 9373-3-03 | Adjus |
| 8 | 5 | 9603-3-01 | Acces |
| | 6 | 9503-3-01 | Shelf |
| | 7 | 9376-3-03 | Adjus |
| TT TT | 8 | 9606-3-02 | Acces |
| W W W | 9 | 9859-7-01 | REDZ |
| V V | 10 | 9375-3-03 | Adjus |
| h den | 11 | 9912-3-02 | 2 Dra |
| PASSENGER SIDE | 12 | 9909-3-02 | Parts |
| | 13 | 9914-3-02 | 4 Dra |
| 1 | 14 | 9880-3-01 | Litera |
| | 15 | 9893-7-01 | REDZ |

CRIPTION QUANTITY en Bulkhead - Sprinter 1 ng Door Conversion Kit 1 igerant Tank Rack (2x 30#, 1x 50#) 1 stable 4 Shelf Unit (36" x 60" x 131/2") 2 essory Back Panel (for 36" shelf unit 14¹/₂" tall) 4 If Door (for 36" shelf unit) 2 stable 4 Shelf Unit (60" x 60" x 131/2") 4 essory Back Panel (for 60" shelf unit 141/2" tall) 2 ZONE Medium 6 Bin Set (13") 1 stable 4 Shelf Unit (52" x 60" x 131/2") 1 rawer Cabinet (16" x 14" x 12") 1 s Cabinet 9 Bin (16" x 12" x 12") 1 rawer Cabinet (16" x 14" x 12") 1 ature Holder 6 Compartment 1 ZONE 3 Hook Cord or Tool Holder 1 *16 975302-3-01 Van Shelf Mounting Kit - Sprinter 170" WB 1 * Not Shown

ELECTRICAL



600-8454L Electrical Package

| | MODEL | DESCRIPTION | QUANTITY |
|-----|-------------|---|----------|
| 1 | 96122-3-01 | Screen Bulkhead - Sprinter | 1 |
| 2 | 96901-3-01 | Swing Door Conversion Kit | 1 |
| 3 | 9373-3-03 | Adjustable 4 Shelf Unit (36" x 60" x 131/2") | 2 |
| 4 | 9503-3-01 | Shelf Door (for 36" shelf unit) | 2 |
| 5 | 9603-3-01 | Accessory Back Panel (for 36" shelf unit 141/2" tall) | 4 |
| 6 | 9859-7-01 | REDZONE Medium 6 Bin Set (13") | 1 |
| 7 | 9376-3-03 | Adjustable 4 Shelf Unit (60" x 60" x 13 1/2") | 1 |
| 8 | 9606-3-01 | Accessory Back Panel (for 60" shelf unit 141/2" tall) | 2 |
| 9 | 9858-7-01 | REDZONE Small 6 Bin Set (13") | 1 |
| 10 | 9882-7-01 | REDZONE Wire Spool Holder End Mount | 1 |
| 11 | 9375-3-03 | Adjustable 4 Shelf Unit (52" x 60" x 13 1/2") | 1 |
| 12 | 9912-3-02 | 2 Drawer Cabinet (16" x 14" x 12") | 1 |
| 13 | 9909-3-02 | Parts Cabinet 9 Bin (16" x 12" x 12") | 1 |
| 14 | 9914-3-02 | 4 Drawer Cabinet (16" x 14" x 12") | 1 |
| 15 | 9505-3-01 | Shelf Door (for 52" shelf unit) | 1 |
| 16 | 9605-3-01 | Accessory Back Panel (for 52" shelf unit 141/2" tall) | 2 |
| 17 | 9880-3-01 | Literature Holder 6 Compartment | 1 |
| 18 | 9893-7-01 | REDZONE 3 Hook Cord or Tool Holder | 1 |
| *19 | 975302-3-01 | Van Shelf Mounting Kit - Sprinter 170" WB | |





METRIS PACKAGES

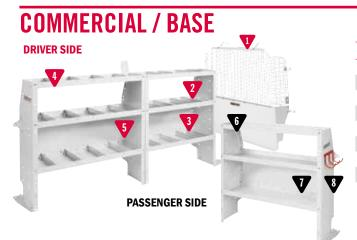
Keep it simple with room for the busiest days or fully load it up with shelves, drawers and bins to keep everything organized. Your Metris works just as hard any other van on the road. Customize for your needs with accessories starting on page 13.



Metris Mounting Kit

- Heavy gauge steel mounting plates distribute shelf load and provide secure mounting to van interior
- Mounts directly to reinforced weld nuts and cargo tie-downs or into existing holes (no drilling)
- Faster installation with reduced risk of damage to van during installation

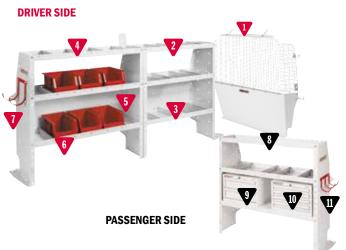
| MODEL | DESCRIPTION | WEIGHT |
|-----------|-------------------------|---------|
| 9753-3-01 | Rear Shelf Mounting Kit | 13 lbs. |



600-8350 Commercial Shelving Package

| | MODEL | DESCRIPTION | QUANTITY |
|------|------------|---|----------|
| 1 | 96113-3-01 | Mesh Bulkhead - Metris | 1 |
| 2 | 9353-3-03 | Adjustable 3 Shelf Unit (36" x 44" x 13½") | 1 |
| 3 | 9603-3-01 | Accessory Back Panel (for 36" shelf unit 141/2" tall) | 1 |
| 4 | 9354-3-03 | Adjustable 3 Shelf Unit (42" x 44" x 131/2") | 1 |
| 5 | 9604-3-01 | Accessory Back Panel (or 42" shelf unit 141/2" tall) | 1 |
| 6 | 9354-3-03 | Adjustable 3 Shelf Unit (42" x 44" x 131/2") | 1 |
| 7 | 9604-3-01 | Accessory Back Panel (for 42" shelf unit 141/2" tall) | 1 |
| 8 | 9893-7-01 | REDZONE 3 Hook Cord or Tool Holder | 1 |
| *9 | 9753-3-01 | Van Shelf Mounting Kit (for Metris) | 1 |
| * No | ot Shown | | |

GENERAL SERVICE / CONTRACTOR



600-8351 General Service/Contractor Package

| | MODEL | DESCRIPTION | QUANTITY |
|------|------------|---|----------|
| 1 | 96113-3-01 | Mesh Bulkhead - Metris | 1 |
| 2 | 9353-3-03 | Adjustable 3 Shelf Unit (36" x 44" x 131/2") | 2 |
| 3 | 9603-3-01 | Accessory Back Panel (for 36" shelf unit 141/2" tall) | 1 |
| 4 | 9354-3-03 | Adjustable 3 Shelf Unit (42" x 44" x 13½") | 1 |
| 5 | 9604-3-01 | Accessory Back Panel (for 42" shelf unit 141/2" tall) | 2 |
| 6 | 9859-7-01 | REDZONE Medium 6 Bin Set (13") | 1 |
| 7 | 9892-7-01 | REDZONE 2 Hook Holder (5" diameter) | 1 |
| 8 | 9354-3-03 | Adjustable 3 Shelf Unit (42" x 44" x 131/2") | 1 |
| 9 | 9912-3-02 | 2 Drawer Cabinet (16" x 14" x 12") | 1 |
| 10 | 9914-3-02 | 4 Drawer Cabinet (16" x 14" x 12") | 1 |
| 11 | 9893-7-01 | REDZONE 3 Hook Cord or Tool Holder | 1 |
| *12 | 9753-3-01 | Van Shelf Mounting Kit (for Metris) | 1 |
| * No | t Shown | | |

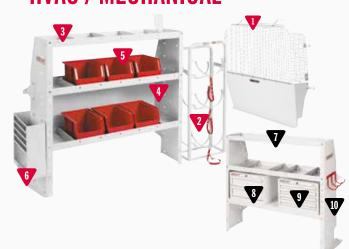
CABLE / PLUMBING



600-8352 Cable/Plumber Package

| | MODEL | DESCRIPTION | QUANTITY |
|------|------------|---|----------|
| 1 | 96113-3-01 | Mesh Bulkhead - Metris | 1 |
| 2 | 9353-3-03 | Adjustable 3 Shelf Unit (36" x 44" x 131/2") | 1 |
| 3 | 9603-3-01 | Accessory Back Panel (for 36" shelf unit 141/2" tall) | 1 |
| 4 | 9354-3-03 | Adjustable 3 Shelf Unit (42" x 44" x 131/2") | 1 |
| 5 | 9604-3-01 | Accessory Back Panel (for 42" shelf unit 141/2" tall) | 2 |
| 6 | 9893-7-01 | REDZONE 3 Hook Cord or Tool Holder | 1 |
| 7 | 9354-3-03 | Adjustable 3 Shelf Unit (42" x 44" x 131/2") | 1 |
| 8 | 9912-3-02 | 2 Drawer Cabinet (16" x 14" x 12") | 1 |
| 9 | 9914-3-02 | 4 Drawer Cabinet (16" x 14" x 12") | 1 |
| 10 | 9504-3-01 | Shelf Door (for 42" shelf unit) | 1 |
| 11 | 9604-3-01 | Accessory Back Panel (for 42" shelf unit 141/2" tall) | 1 |
| 12 | 9893-7-01 | REDZONE 3 hook cord or tool holder | 1 |
| 13 | 9753-3-01 | Van Shelf Mounting Kit (for Metris) | 1 |
| * No | ot Shown | | |

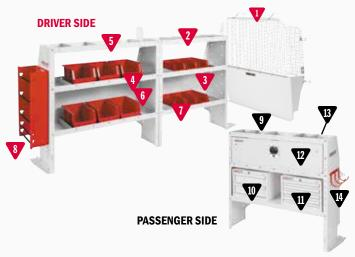
HVAC / MECHANICAL



600-8353 HVAC/Mechanical Package

| | MODEL | DESCRIPTION | QUANTITY |
|------|------------|--|----------|
| 1 | 96113-3-01 | Mesh Bulkhead - Metris | 1 |
| 2 | 9863-3-01 | Refrigerant Tank Rack (2x 30#, 1x 50#) | 1 |
| 3 | 9354-3-03 | Adjustable 3 Shelf Unit (42" x 44" x 13 ¹ / ₂ ") | 1 |
| 4 | 9604-3-01 | Accessory Back Panel (for 42" shelf unit 141/2" tall) | 1 |
| 5 | 9859-7-01 | REDZONE Medium 6 Bin Set (13") | 1 |
| 6 | 9880-3-01 | Literature Holder 6 Compartment | 1 |
| 7 | 9354-3-03 | Adjustable 3 Shelf Unit (42" x 44" x 131/2") | 1 |
| 8 | 9912-3-02 | 2 Drawer Cabinet (16" x 14" x 12") | 1 |
| 9 | 9914-3-02 | 4 Drawer Cabinet (16" x 14" x 12") | 1 |
| 10 | 9893-7-01 | REDZONE 3 Hook Cord or Tool Holder | 1 |
| *11 | 9753-3-01 | Van Shelf Mounting Kit (for Metris) | 1 |
| * Na | ot Shown | | |

ELECTRICAL



600-8354 Electrical Package

| | MODEL | DESCRIPTION | QUANTITY | | | |
|-----|-------------|---|----------|--|--|--|
| 1 | 96113-3-01 | Mesh Bulkhead - Metris | 1 | | | |
| 2 | 9353-3-03 | Adjustable 3 Shelf Unit (36" x 44" x 131/2") | 2 | | | |
| 3 | 9603-3-01 | Accessory Back Panel (for 36" shelf unit 141/2" tall) |) 1 | | | |
| 4 | 9859-7-01 | REDZONE Medium 6 Bin Set (13") | 1 | | | |
| 5 | 9354-3-03 | Adjustable 3 shelf unit (42" x 44" x 13 1/2") | 1 | | | |
| 6 | 9604-3-01 | Accessory Back Panel (for 42" shelf unit 141/2" tall) |) 1 | | | |
| 7 | 9858-7-01 | REDZONE Small 6 Bin Set (13") | 1 | | | |
| 8 | 9882-7-01 | REDZONE Wire Spool Holder End Mount | 1 | | | |
| 9 | 9354-3-03 | Adjustable 3 Shelf Unit (42" x 44" x 13 1/2") | 1 | | | |
| 10 | 9912-3-02 | 2 Drawer Cabinet (16" x 14" x 12") | 1 | | | |
| 11 | 9914-3-02 | 4 Drawer Cabinet (16" x 14" x 12") | 1 | | | |
| 12 | 9504-3-01 | Shelf Door (for 42" shelf unit) | 1 | | | |
| 13 | 9604-3-01 | Accessory Back Panel (for 42" shelf unit 141/2" tall) |) 2 | | | |
| 14 | 9893-7-01 | REDZONE 3 Hook Cord or Tool Holder | 1 | | | |
| *15 | 9753-3-01 | Van Shelf Mounting Kit (for Metris) | 1 | | | |
| * N | * Not Shown | | | | | |

BULKHEADS

WEATHER GUARD[®] Van Bulkheads separate the driver compartment from the cargo area for maximum protection against shifting loads. Polycarbonate windows reduce noise and provide visibility through the bulkhead. The angled design cuts glare to improve visibility and safety. Bulkhead accessories are available to make the most of organization space in your van. Deep offset bulkheads provide superior comfort in the cab area allowing full seat travel.



Bulkheads for Sprinter

Offers improved visibility and a large area for accessory mounts and holders while providing safety and security for occupants and cargo. Includes header panels for standard and high roof bans.

| MODEL | DESCRIPTION | WEIGHT |
|------------|--|----------|
| 96121-3-01 | Window Bulkhead | 105 lbs. |
| 96122-3-01 | Screen Bulkhead | 105 lbs. |
| 96901-3-01 | Hinge Kit converts bulkhead to swinging door with lockable latch | 4 lbs. |
| 96903-3-01 | Solid Bulkhead Panel Adapter Kit | 10 lbs. |

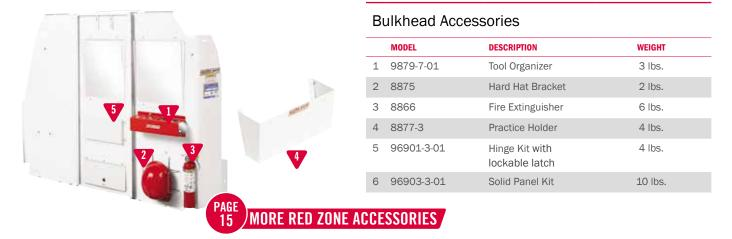


Bulkheads for Metris

| MODEL | DESCRIPTION | WEIGHT |
|------------|-----------------|---------|
| 96113-3-01 | Mesh Bulkhead | 69 lbs. |
| 96513-3-01 | Window Bulkhead | 69 lbs. |

BULKHEAD RED ZONE ACCESSORIES

WEATHER GUARD[®] Bulkhead Accessories let you create a custom storage solution that securely organizes the items you need to locate quickly and easily.



ADJUSTABLE SHELVING



ADJUSTABLE DIVIDERS

Includes pack of four adjustable dividers for each shelf

PUNCHED SHELVES

for easier"stallation of accessory cabinets

FRONT FLOOR CLEARANCE

(16" SHELVES ONLY) for material storage. Fits PACK RAT® Drawer Units

UNMATCHED DURABILITY

achieved with heavy duty 18 gauge steel construction

FLAT FRONTS

on 13-1⁄2" deep adjustable shelves. Mount doors and accessories at floor level

Shelf Units: Ships complete in one carton

| | | | • | • | | | |
|----|-----------|--------|-------|--------------|---------|----------|----------|
| | MODEL | HEIGHT | WIDTH | DEPTH | SHELVES | DIVIDERS | WEIGHT |
| | 9333-3-03 | 34" | 36" | 131/2" | 2 | 8 | 48 lbs. |
| | 9334-3-03 | 34" | 42" | 131/2" | 2 | 8 | 48 lbs. |
| | 9335-3-03 | 34" | 52" | 131/2" | 2 | 8 | 72 lbs. |
| | 9336-3-03 | 34" | 60" | 13½" | 2 | 8 | 70 lbs. |
| | 9343-3-03 | 44" | 36" | 16" | 3 | 12 | 74 lbs. |
| | 9344-3-03 | 44" | 42" | 16" | 3 | 12 | 80 lbs. |
| | 9345-3-03 | 44" | 52" | 16" | 3 | 12 | 85 lbs. |
| | 9346-3-03 | 44" | 60" | 16" | 3 | 12 | 104 lbs. |
| W! | 9352-3-03 | 44" | 28" | 131/2" | 3 | 12 | 50 lbs. |
| | 9353-3-03 | 44" | 36" | 13½" | 3 | 12 | 53 lbs. |
| | 9354-3-03 | 44" | 42" | 13½" | 3 | 12 | 57 lbs. |
| | 9355-3-03 | 44" | 52" | 13½" | 3 | 12 | 66 lbs. |
| | 9356-3-03 | 44" | 60" | 13½" | 3 | 12 | 73 lbs. |
| | 9363-3-03 | 60" | 36" | 16" | 4 | 16 | 92 lbs. |
| | 9364-3-03 | 60" | 42" | 16" | 4 | 16 | 94 lbs. |
| | 9365-3-03 | 60" | 52" | 16" | 4 | 16 | 110 lbs. |
| | 9366-3-03 | 60" | 60" | 16" | 4 | 16 | 136 lbs. |
| | 9373-3-03 | 60" | 36" | 13½" | 4 | 16 | 76 lbs. |
| | 9374-3-03 | 60" | 42" | 13½" | 4 | 16 | 94 lbs. |
| | 9375-3-03 | 60" | 52" | 13 ½" | 4 | 16 | 110 lbs. |
| | 9376-3-03 | 60" | 60" | 131/2" | 4 | 16 | 136 lbs. |
| | | | | | | | |

24" Deep Jumbo Shelving Items

Extra deep 24" shelving constructed of 18-gauge steel and finished with durable brite white powder coat. These shelves are easy to assemble and provide the perfect foundation for a customized van or trailer. Special order only, with longer lead times.



| MODEL | HEIGHT | WIDTH | DEPTH | SHELVES |
|-----------|----------------|------------------|--------|---------|
| 8393-3-01 | 59½" | 421/4" | 24" | 3 |
| 8394-3-01 | 591/2" | 511/4" | 24" | 3 |
| 8395-3-01 | 591⁄2" | 69¼" | 24" | 3 |
| 8118-3-01 | Short Bin Divi | ders for 24"D Sh | nelves | |





SECURE STORAGE

Add extra security and theft-resistance for valuable tools and equipment with WEATHER GUARD[®] Secure Storage shelf units. Multiple door and drawer modules easily assemble into REDZONE Shelving. Our welded steel construction and heavy-duty locking mechanism ensures peace of mind on the job or in the parking lot.

Select the shelf unit to fit your van, then the storage module to fit your needs.

Secure Storage Shelf Units (42" Wide)

| | J | | , | | |
|--------------|-----------------------------|-------------|-------------|----------|--|
| MODEL | | HEIGHT | DIVIDERS | WEIGHT | |
| 9381-3-03 | Full Size Vans | 44" | 8 | 104 lbs. | |
| Includes end | panel and top shelf for sec | ure stora | ge unit | | |
| 9391-3-03 | High Roof Vans | 60" | 12 | 108 lbs. | |
| Includes end | panels, top and center she | lf for secu | ıre storage | unit | |
| 9040-3-01 | Door Module | | | 47 lbs. | |
| 9045-3-02 | 5 Drawer Module | | | 78 lbs. | |

Secure Storage Service Parts

| | WEIGHT |
|--------------------------|----------|
| Replacement Lock Kit | 117 lbs. |
| Key Kit | 1 lb. |
| Replacement D Handle Kit | 1 lb. |
| | Key Kit |

xx- Designates key code. Specify key code 11-20 when ordering

NEW! SHELVING MOUNTING KITS



UNIQUE 4-WAY STOP restricts movement

SECURE INSTALLATION evens out load spread

OPEN FLOOR MOUNT no floor rail to get in the way

Sprinter Shelving Mounting Kit

- Unique 4-way stop combines mounting straps with steel brackets to resist front and back and side to side movement
- Secure installation -upper extruded aluminum rail spreads load across van wall
- Patent pending twist plates for easier shelf placement along van wall
- Open floor mounting no floor rail to interfere with wide or bulky items under the bottom shelf

| MODEL | DESCRIPTION | WEIGHT |
|-------------|----------------------|---------|
| 975301-3-01 | 144" WB Mounting Kit | 19 lbs. |
| 975302-3-01 | 170" WB Mounting Kit | 25 lbs. |



STEEL MOUNTING PLATES

5 Drawer Module 9045-3-02

Door Module 9040-3-01

distributes shelf load

MOUNTS TO Existing Holes

FAST INSTALLATION

no drilling needed

Metris Shelving Mounting Kit

- Heavy gauge steel mounting plates distribute shelf load and provide secure mounting to van interior
- Kit mounts shelf units directly to reinforced weld nuts or factory holes in the van without drilling new holes
- Faster installation with reduced risk of damage to van

| MODEL | DESCRIPTION | WEIGHT | |
|-----------|---------------------|---------|--|
| 9753-3-01 | Metris Van Shelving | 13 lbs. | |

ACCESSORIES



Shelf Doors with High Security D Handle Lock Mount to shelf units or to retainer lips. Single point D-handle lock for

added security. Allow seven mounting holes shelf to shelf spacing

| | MODEL | HEIGHT | SHELF WIDTH | WEIGHT |
|------|-----------|--------|-------------|---------|
| NEW! | 9502-3-01 | 11" | 28" | 10 lbs. |
| | 9503-3-01 | 11" | 36" | 13 lbs. |
| | 9504-3-01 | 11" | 42" | 17 lbs. |
| | 9505-3-01 | 11" | 52" | 21 lbs. |
| | 9506-3-01 | 11" | 60" | 25 lbs. |

Light Weight Shelf Back Panels

| | Use with shell | doors to turn a sneif | into a cabinet | |
|------|----------------|-----------------------|----------------|---------|
| | MODEL | HEIGHT | SHELF WIDTH | WEIGHT |
| NEW! | 9602-3-02 | 73⁄4" | 28" | 2 lbs. |
| | 9603-3-02 | 73⁄4" | 36" | 2 lbs. |
| | 9604-3-02 | 73⁄4" | 42" | 3 lbs. |
| | 9605-3-02 | 73/4" | 52" | 4 lbs. |
| | 9606-3-02 | 73⁄4" | 60" | 5 lbs. |
| NEW! | 9602-3-01 | 141/2" | 28" | 4 lbs. |
| | 9603-3-01 | 141/2" | 36" | 4 lbs. |
| | 9604-3-01 | 141/2" | 42" | 6 lbs. |
| | 9605-3-01 | 141/2" | 52" | 8 lbs. |
| | 9606-3-01 | 141/2" | 60" | 10 lbs. |
| | | | | |

Retainer Lips

Keeps items in place under shelf units

| | MODEL | HEIGHT | SHELF WIDTH | DEPTH | WEIGHT |
|------|-----------|--|-------------|-------|--------|
| NEW! | 9702-3-02 | 11/2" | 28" | 11/2" | 1 lb. |
| | 9703-3-02 | 11/2" | 36" | 11/2" | 1 lb. |
| | 9704-3-02 | 11/2" | 42" | 11/2" | 1 lb. |
| | 9705-3-02 | <u>1¹/2</u> " | 52" | 11/2" | 2 lbs. |
| | 9706-3-02 | <u>1</u> ¹ / ₂ " | 60" | 1½" | 2 lbs. |

End Panels

Can't find the shelf combination you need? Configure your own shelf system with end panels and accessory shelves.

| MODEL | HEIGHT | WIDTH | DEPTH | WEIGHT |
|-----------|--------|-------|--------|---------|
| 9243-3-01 | 36" | 2" | 131⁄2" | 22 lbs. |
| 9244-3-01 | 44" | 2" | 131/2" | 18 lbs. |
| 9246-3-01 | 60" | 2" | 131/2" | 33 lbs. |
| 9274-3-01 | 44" | 2" | 16" | 30 lbs. |
| 9276-3-01 | 60" | 2" | 16" | 34 lbs. |

Extra Shelves

Includes one set of dividers

| | MODEL | HEIGHT | WIDTH | DEPTH | WEIGHT |
|------|-----------|--------|-------|--------|---------|
| NEW! | 9142-3-01 | 2" | 28" | 131/2" | 10 lbs. |
| | 9143-3-01 | 2" | 36" | 131/2" | 14 lbs. |
| | 9144-3-01 | 2" | 42" | 131/2" | 18 lbs. |
| | 9145-3-01 | 2" | 52" | 131/2" | 22 lbs. |
| | 9146-3-01 | 2" | 60" | 131/2" | 26 lbs. |
| | 9163-3-01 | 2" | 36" | 16" | 14 lbs. |
| | 9164-3-01 | 2" | 42" | 16" | 18 lbs. |
| | 9165-3-01 | 2" | 52" | 16" | 22 lbs. |
| | 9166-3-01 | 2" | 60" | 16" | 26 lbs. |



Locking Storage & CATV Cabinets

| | | - | - | | | | |
|---|---|-----------|---------|--------|-------|-------|---------|
| 1 | | MODEL | SHELVES | HEIGHT | WIDTH | DEPTH | WEIGHT |
| | 1 | 9020-3-01 | N/A | 22" | 18" | 16" | 25 lbs. |
| | 2 | 9021-3-01 | 2* | 22" | 18" | 16" | 35 lbs. |

*Removable Shelves



Bin Sets

Sturdy plastic bins sized to fit 16" or 13" deep adjustable van shelving

| MODEL | HEIGHT | WIDTH | DEPTH | BINS | WEIGHT |
|-----------|--------|--------|--------|------|---------|
| 9854-7-01 | 5" | 51/2" | 143⁄4" | 9 | 8 lbs. |
| 9855-7-01 | 7" | 81/4" | 143⁄4" | 6 | 10 lbs. |
| 9856-7-01 | 7" | 161/2" | 143⁄4" | 3 | 8 lbs. |
| 9858-7-01 | 5" | 51/2" | 107⁄8" | 6 | 8 lbs. |
| 9859-7-01 | 7" | 7" | 107/8" | 6 | 8 lbs. |



Van Floor Mats

Floor mats protect the van floor from normal wear and tear, prevent cargo from shifting, and reduce noise.

| MODEL | VAN TYPE | WEIGHT |
|-------|-----------------------------|---------|
| 89011 | 70" x 127" Rectangular Mat* | 55 lbs. |

NEW ITEMS AVAILABLE JUNE 2018



ACCESSORIES

CAB COMMAND CENTER V Cab Command Center for Sprinter MODEL HEIGHT WIDTH DEPTH WEIGHT 9012-3-01 12" 13" 20" 30 lbs. **RAISED MOUNTING BASE** FOR 7" FLOOR CLEARANCE with tamper-resistant Torx® head mounting bolts **POWER PASS® ELECTRICAL PASS-THRU GROMMET** allows you to charge items within the box 12" **SECURE D HANDLE LOCKS** single point latching for theft-resistance SIMPLIFIED INSTALLATION WEATHER GUARD® EXCLUSIVE! L, gets you back on the job quickly 6"



Floor Mounted Accessories

| | MODEL | DESCRIPTION | HEIGHT | WIDTH | DEPTH | WEIGHT |
|---|-----------|-----------------------------------|--------|---------------------|-------|---------|
| 1 | 9861-3-01 | Cable Spool Holder | 42½" | 19¾" | 16¼" | 37 lbs. |
| 2 | 9862-3-01 | 3-50 lb. Tank Holder | 45½" | 15½" | 8" | 31 lbs. |
| 3 | 9863-3-01 | 2-30 lb., 1-50 lb. Tank Holder | 40" | 15½" | 8" | 27 lbs. |
| 4 | 9864-3-01 | 4-30 lb. Tank Holder | 48½" | 13" | 8" | 31 lbs. |
| 5 | 9860-3-01 | Catalog File Unit | 36" | 6" | 12" | 16 lbs. |
| 6 | 9885-7-01 | 5 Gal. Bucket Holder | 6¼" | 11 ¹ /4" | 11¼" | 8 lbs. |



Door Trays and Literature Holders

| | MODEL | HEIGHT | WIDTH | DEPTH | WEIGHT |
|---|-----------|--------|--------|-------|---------|
| _ | | | | | |
| 1 | 9871-3-01 | 213⁄4" | 201/4" | 45%" | 19 lbs. |
| 2 | 9872-3-01 | 213⁄4" | 201⁄4" | 45⁄8" | 18 lbs. |
| 3 | 9873-3-01 | 21¾" | 201/4" | 45⁄8" | 19 lbs. |
| 4 | 9880-3-01 | 16" | 13" | 5" | 11 lbs. |

14 » MERCEDES VAN SOLUTIONS

REDZONE ACCESSORIES

Looking for parts and supplies won't slow you down with new and re-engineered REDZONE van storage accessories. Organizers and holders keep frequently used items in easy reach for maximum productivity. Tool cabinets, parts bin boxes, and locking storage keep small components organized.





REDZONE Accessories

_

| | MODEL | DESCRIPTION | HEIGHT | WIDTH | DEPTH | WEIGHT |
|----|-----------|-----------------------------|--------|---------------------------|---------------------|-----------|
| 1 | 9874-7-01 | Can Organizer | 9.8" | 12" | 4" | 3 lbs. |
| 2 | 9879-7-01 | Tool Organizer | 51/2" | 15" | 4" | 3 lbs. |
| 3 | 9881-7-01 | Caulk Tube Tray | 71/2" | 131/2" | 71/2" | 41/4 lbs. |
| 4 | 9882-7-01 | Wire Spool Holder End Mount | 26" | 14" | 6" | 12 lbs. |
| 5 | 9883-7-01 | Large Parts Bin | 11" | 13" | 7" | 10 lbs. |
| 6 | 9884-7-01 | Medium Parts Bin | 61/2" | 13" | 7" | 8 lbs. |
| 7 | 9885-7-01 | 5 Gallon Bucket Holder | 6¼" | 11 ¹ /4" | 11 ¹ /4" | 8 lbs. |
| 8 | 9886-7-01 | 30# Refrigerant Tank Holder | 103⁄4" | 93⁄4" | 93⁄4" | 9 lbs. |
| 9 | 9887-7-01 | Ladder Holder | 4" | 11/2" | 31⁄2" | 1⁄4 lb. |
| 10 | 9891-7-01 | Large Hook (5" diameter) | 8" | <u>1</u> ¹ /4" | 5" | ½ lb. |
| 11 | 9892-7-01 | 2 Hook Holder (5" diameter) | 8" | 9" | 5" | ¹⁄₂ lb. |
| 12 | 9893-7-01 | 3 Hook Cord or Tool Holder | 51/4" | 9" | 41/2" | ½ lb. |
| | | | | | | |

CABINETS



Mechanics Grade Tool Cabinets

High quality and durable mechanics-grade Tool Cabinets for your van feature easy-to-grip handles, smooth ball-bearing rollers, latches for each drawer, and secure locks that can be keyed alike. Bin Cabinets feature hook and loop fasteners to securely hold bins in place.

| | MODEL | DRAWERS | HEIGHT | WIDTH | DEPTH | WEIGHT |
|---|-----------|---------|--------|-------|-------|---------|
| 1 | 9912-3-02 | 2 | 12" | 16" | 13.7" | 26 lbs. |
| 2 | 9914-3-02 | 4 | 12" | 16" | 13.7" | 32 lbs. |
| 3 | 9924-3-02 | 4 | 24" | 16" | 13.7" | 48 lbs. |
| 4 | 9928-3-02 | 8 | 24" | 16" | 13.7" | 60 lbs. |
| 5 | 9984-3-01 | 4 | 24" | 18" | 13.7" | 53 lbs. |
| 6 | 9988-3-01 | 8 | 24" | 18" | 13.7" | 60 lbs. |

Cabinet Divider Kits

| MODEL | DESCRIPTION | WEIGHT |
|-----------|--|--------|
| 9822-3-01 | Divider and Liner Kit for 9914-3-02, 9928-3-02 | 2 lbs. |
| 9824-3-01 | Divider and Liner Kit for 9912-3-02, 9924-3-02 | 2 lbs. |



Parts Boxes & Bin Cabinets

| | MODEL | BINS | HEIGHT | WIDTH | DEPTH | WEIGHT | |
|---|------------|------|--------|----------------------------|--------|---------|--|
| 1 | 9906-3-02 | 6 | 41/2" | 32 ¹ /2" | 113⁄4" | 18 lbs. | |
| 2 | 9909-3-02 | 9 | 12" | 17" | 113⁄4" | 28 lbs. | |
| 3 | 9918-3-02 | 18 | 12" | 321/2" | 113/4" | 54 lbs. | |
| 4 | 9950-7-02* | N/A | 12.6" | 20.3" | 14.4" | 4 lbs. | |
| 5 | 9951-9-01 | N/A | 3" | 181/2" | 13" | 3 lbs. | |
| Special Order Cabinets (Call for availability. Longer lead time required) | | | | | | | |
| 6 | 8908-3 | 8 | 81/2" | 22 " | 113⁄4" | 24 lbs. | |

*Parts cases not included

to shelf.



Keep shelf facing up and use Cabinet Mounting Spacer kit Model 9994.Order separately.

Cabinet Accessory Mounting

The new van shelf design includes cabinet mounting holes that make it easier to assemble and install. There are two fast ways to mount cabinet and parts boxes to van shelves.

| MODEL | DESCRIPTION | WEIGHT |
|-----------|-------------------------------------|--------|
| 9994 | Shelf Cabinet Mounting Kit | 1 lb. |
| 9996-3-01 | Shelft Accessory Mounting Kit (16") | 1 lb. |

16 » MERCEDES VAN SOLUTIONS

DRAWER UNITS



PACK RAT® Drawer Units

| MODEL | HEIGHT | WIDTH | DEPTH | COMPARTMENTS | DIVIDERS | WEIGHT | |
|-----------------------|---------|--------|-------|--------------|----------|----------|--|
| STEEL DR | AWER UN | NITS | | | | | |
| 301-3 | 121/2" | 30" | 24" | 3 | 12 | 169 lbs. | |
| 303-3 | 121/2" | 39¾" | 24" | 4 | 12 | 217 lbs. | |
| 304-3 | 9" | 30" | 48" | 2 | 6 | 220 lbs. | |
| 305-3 | 9" | 101/4" | 48" | 1 | 6 | 106 lbs. | |
| 306-3 | 9" | 20" | 48" | 2 | 12 | 179 lbs. | |
| 307-3 | 9" | 30" | 48" | 3 | 18 | 247 lbs. | |
| 308-3 | 9" | 39¾" | 48" | 4 | 24 | 322 lbs. | |
| 308-5 | 9" | 39¾" | 48" | 4 | 24 | 322 lbs. | |
| 312-3 | 9" | 30" | 24" | 3 | 12 | 151 lbs. | |
| 334-3 | 121/2" | 30" | 48" | 2 | 6 | 245 lbs. | |
| 335-3 | 12½" | 101/4" | 48" | 1 | 6 | 130 lbs. | |
| 336-3 | 121/2" | 20" | 48" | 2 | 12 | 210 lbs. | |
| 337-3 | 121/2" | 30" | 48" | 3 | 18 | 294 lbs. | |
| 338-3 | 121/2" | 39¾" | 48" | 4 | 24 | 383 lbs. | |
| 338-5 | 121/2" | 39¾" | 48" | 4 | 24 | 383 lbs. | |
| ALUMINUM DRAWER UNITS | | | | | | | |
| 310-3-01 | 141⁄2" | 113⁄4" | 42" | 1 | 0 | 56 lbs. | |



FOR LONG WHEEL BASE FULL-SIZE VAN REAR DOOR

Model 3400



ITEMIZER® Drawer Units

These storage solutions conveniently increase your storage space by placing small equipment at your fingertips without the need to crawl inside the van. Drawer dividers provide an extensive array of organizing options.

- Lightweight Aluminum Drawers carry up to 75 lbs. each
- Units Can be stacked as needed for additional storage
- Roller mounted drawers glide open to full extension
- Adjustable drawer dividers offer greater flexibility
- Anti-Skid Strips provide traction for wet and muddy boots

| MODEL | DRAWERS | HEIGHT | WIDTH | DEPTH | WEIGHT |
|-------|-----------|--------|--------|-------|----------|
| 314-3 | 1 | 6¾" | 121/4" | 49" | 26 lbs. |
| 316-3 | 2 Lateral | 63⁄4" | 24" | 49" | 55 lbs. |
| 317-3 | 3 Lateral | 6¾" | 36" | 49" | 85 lbs. |
| 318-3 | 4 Lateral | 6¾" | 48" | 49" | 110 lbs. |
| 326-3 | 2 Stacked | 121/4" | 121/4" | 49" | 48 lbs. |
| 327-3 | 3 Stacked | 173⁄4" | 121/4" | 49" | 71 lbs. |
| 328-3 | 4 Stacked | 231/2" | 121/4" | 49" | 92 lbs. |



BED RAT® Sliding Platforms

| MODEL | HEIGHT | WIDTH | DEPTH | WEIGHT |
|-------|--------|------------|-------|----------|
| 3100 | 43⁄4" | 22"-443⁄4" | 54" | 97 lbs. |
| 3200 | 43⁄4" | 443⁄4" | 68" | 123 lbs. |
| 3400 | 43⁄4" | 443⁄4" | 90" | 155 lbs. |

EZGIIde2[®] DROP-DOWN LADDER RACK



EASIEST TO OPERATE 50% less effort to operate

than competitor drop-down ladder racks, reducing strain on the operator

LIGHTEST WEIGHT

Drop-down ladder rack available


Maximize fuel economyMaximize carrying capacity

waximize carrying capa

MOST VERSATILE

- Up to 40' extension ladders
- 3' 10' stepladders
- Conduit carriers

STEP 1 CHOOSE A MOUNTING KIT (Mounting Kit not needed for Ford E-Series - Go to Step 2)

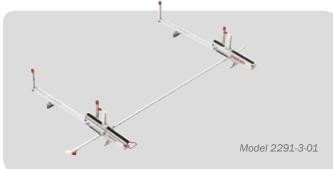


Mounting Channel Kits

All Mounting Channel Kits attach to factory mounting points. No drilling required. All hardware included.

| MODEL | DETAILS | WEIGHT |
|-----------|---------------------------------------|---------|
| 2113-0-01 | Mounting Channel Kit - Sprinter | 15 lbs. |
| 2085-0-01 | Mounting Channel Kit - Metris Compact | 15 lbs. |

STEP 2 SELECT A DROP-DOWN LADDER RACK ASSEMBLY (Single-Side Only with Crossmembers)



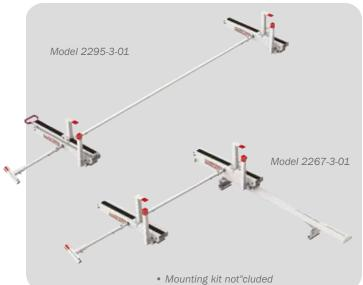
Always properly secure ladders to the ladder rack while driving. Transporting ladders longer than the vehicle is not recommended.

Drop-Down Ladder Rack Assemblies

Drop-down can mount on driver or passenger side. Rack fits 16' to 40' Extension, 5' to 10' Step and 3' to 8' Podium, evenly distributed on ladder rack. Carry ladders appropriate to the size of the vehicle.

| MODEL | DETAILS | WEIGHT |
|-----------|---|---------|
| 2291-3-01 | Extended Drop-Down - Mid-Roof or High-Roof (Includes two 70" Cross Members which can be set at 96" or 77" center to center) | 77 lbs. |
| 2261-3-01 | Fixed Drop-Down - Compact (Includes two 60" Cross Members which can be set at 77" center to center) | 83 lbs. |

KITS AND ACCESSORIES



Dual Drop-Down Ladder Rack Accessories

| MODEL | DE | TAILS | WEIGHT |
|---------|---------|--|---------|
| 2295-3 | -01 M | tended Drop-Down Long Ladder Kit - id-Roof/High-Roof (Cross Members not included) stalls to 2291-3-01 | 48 lbs. |
| 2297-3 | -01 Hi | tended Drop-Down Short Ladder Kit - Mid-Roof/ gh-Roof (Includes one 70" Cross Member which can be t at 42" center to center) Installs to 2291-3-01 | 55 lbs. |
| 2265-3 | -()' | xed Drop-Down Long Ladder Kit - Compact ross Members not included) | 58 lbs. |
| 2267-3 | -01 (In | xed Drop-Down Short Ladder Kit - Compact cludes one 60" Cross Member which can be set at 42" nter to center) Installs to 2261-3-01 | 61 lbs. |
| 2254D- | 3-01 Qu | uick Clamp Add-on Kit - Driver Side | 6 lbs. |
| 2254P- | 3-01 Qu | uick Clamp Add-on Kit - Passenger Side | 6 lbs. |
| 2060-3- | -01 Ac | cessory Cross Member - Compact (60" wide) | 6 lbs. |
| 2070-3- | -01 Ac | cessory Cross Member - Full Size (70" wide) | 6 lbs. |

18 » MERCEDES VAN SOLUTIONS

VAN LADDER RACKS

WEATHER GUARD® Roof Racks are designed to mount through holes built"to the MercedesMetris and Sprinter Vans. Roof rack mounting kit"cludes stands and hardware to improve rooftop mounting.

STEP 1 CHOOSE A MOUNTING KIT




Mounting Channel Kits

All Mounting Channel Kits attach to factory mounting points. No drilling required. All hardware included.

| MODEL | DETAILS | WEIGHT |
|-----------|---------------------------------------|---------|
| 2113-0-01 | Mounting Channel Kit - Sprinter | 15 lbs. |
| 2085-0-01 | Mounting Channel Kit - Metris Compact | 15 lbs. |

STEP 2 SELECT VAN RACK AND ACCESSORY CROSS MEMBERS



Powder Coated Aluminum Rack for Sprinter

| MODEL | DETAILS | WEIGHT |
|-----------|--|---------|
| 209-3-03 | 70" All Purpose Rack | 35 lbs. |
| 2097-3-03 | 70" All Purpose Accessory Cross Member | 19 lbs. |

Aluminum All Purpose Racks for Metris

| MODEL DETAILS | | WEIGHT |
|---------------|--|---------|
| 218-3-03 | 60" All Purpose Rack | 31 lbs. |
| 222-3-03 | 60" All Purpose Accessory Cross Member | 17 lbs. |

Vuick Clamp Racks for Metris

| MODEL | DETAILS | WEIGHT |
|----------|--|---------|
| 223-3-03 | 60" Single Quick Clamp Rack (curb-side only) | 44 lbs. |
| 224-3-03 | 60" Dual Quick Clamp Rack | 54 lbs. |
| 225-3-03 | 60" Quick Clamp Accessory Cross Member | 16 lbs. |

Sliding Ladder Racks

Our Sliding Ladder Rack provides quick and easy ladder storage inside your van. Rugged and durable, this rack fits up to 8-foot step, extention ladders when mounted to the roof.

| MODEL | DETAILS | WEIGHT |
|-------|---------------------|---------|
| 250 | Sliding Ladder Rack | 27 lbs. |



Aluminum Conduit Carrier

Keep your conduit safe, secure, and clean with our lightweight and durable Conduit Carrier.

| MODEL | DETAILS | LENGTH | WIDTH | HEIGHT | WEIGHT |
|-------|-------------------------|--------|-------|--------|---------|
| 237 | Conduit Carrier | 121½" | 11" | 6" | 40 lbs. |
| 238 | Extension | 6" | 11" | 6" | 4 lbs. |
| 239 | PVC Conduit Carrier Kit | | | | 4 lbs |





Driver Side

118'

stan

@ 57½" High

MERCEDES / FREIGHTLINER / DODGE SPRINTER

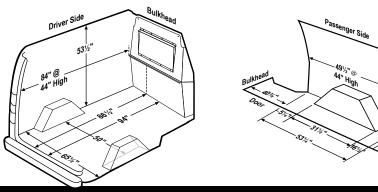
The dimensions show in this guide refer to model year 2007-2019 Sprinter NV vans. Always measure your van carefully to make sure that the equipment you choose will fit properly. Verify the location of the gas tank, brake lines, wiring harness, etc. before installing any equipment. Shelving Mounting Kits are recommended. Do not exceed the van manufacturer's roof load rating.

170" Extended Wheel Base

- 170" Wheel Base
- 144" Wheel Base

MERCEDES METRIS

The dimensions show in this guide refer to model year 2019 and earlier Mercedes Metris vans. Always measure your van carefully to make sure that the equipment you choose will fit properly. Verify the location of the gas tank, brake lines, wiring harness, etc. before installing any equipment. Shelving Mounting Kits are recommended. Do not exceed the van manufacturer's roof load rating.



Bulkhead

P_{assenger} Side

1@57.7" High 68" 108" 124"

381/2"

Always measure your van carefully to make sure that the equipment you choose will fit properly. Verify the location of the gas tank before installing any equipment. Shelving Mounting Kits are recommended. Do not exceed the van manufacturer's roof load rating.