

TRUCK





# **OUTFIT TO LAST**

Weekend adventure? Covered. Camping trip with the family? Covered. Job site companion? Covered.

For 50 years we have been covering truck beds with the most innovative, highest quality caps and covers built in the heartland of America: Northeast Ohio. We know you love your truck, which is why our passion is to manufacture the perfect companion for your truck, backed by the industry's best support and warranty. Take a look around, we believe you'll see exactly what you need to outfit your truck for life.



# WHY BUY A.R.E.?



#### **UNMATCHED SERVICE:**

Industry leading support from over 700 dealers & partners throughout the US and Canada.



**BUY WITH CONFIDENCE:** Limited lifetime warranty on all fiberglass caps and covers.



**MADE IN THE USA:** Every order is custom built right here in the US.



#### **INNOVATION LEADERS:**

Our focus is to live outside the industry norm – designing and developing the most advanced products.



#### **ISO CERTIFIED:**

We are the first and only ISO certified truck cap and cover manufacturer in the US.



# TRUCK CAPS

UBE 12

GMC



TRUCK CAPS

CX REVO CX EVOLVE Z/Z2 CX CLASSIC OVERLAND MX TW TOOLMASTER HD



























# TOYOTA















## **CX REVO**™

#### WELCOME TO THE **NEXT GENERATION** OF TRUCK CAPS

#### CX REVO: STANDARD FEATURES

- Paint-to-match
- Frameless tailgate formed rear door (PATENT PENDING)
- Frameless all glass side windows
- Slam latch system
- 12V LED dome light with ActiveTilt<sup>™</sup>
- OneMotion<sup>™</sup> handle (optional keyless entry available)
- Dark gray headliner





12V LED DOME LIGHT WITH ACTIVETILT™

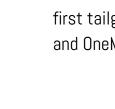


OPTIONAL FRAMELESS SLIDING WINDOW



OPTIONAL PET SCREEN

OPTIONAL RETRACTABLE SCREEN





- Paint-to-match
- Frameless tailgate formed rear door (PATENT PENDING) • Aluminum framed half slider side window
- Slam latch system
- OneMotion<sup>™</sup> handle
- 12V LED dome light
- Dark gray headliner

## **CX EVOLVE**™



Our CX REVO & EVOLVE GENERATIONS flip the script on what you thought you knew about truck caps. With the industry's first tailgate formed rear door (patent pending), urethane side window technology, ActiveTilt™ LED light activation and OneMotion<sup>™</sup> intuitive rear door handle, these new generations are the premier choice for today's trucks.

#### **CX EVOLVE:** STANDARD FEATURES

#### **CX EVOLVE:** OPTIONS

- Outdoorsman vented windoor
- Aluminum paneled windoor
- Glass windoor
- Keyless entry
- Pet screen



ONE MOTION™ INTUITIVE HANDLE

ALUMINUM FRAMED HALF SLIDER WINDOW









- Featuring frameless all glass side window
- Check with your A.R.E. dealer for current model availability









SCREEN VENT WINDOW

PATENTED PALM HANDLE

FRAMELESS DOOR WITH CONTOUR STRIP

HIDDEN HINGE SYSTEM

## CX CLASSIC™



- Paint-to-match
- Aluminum framed single T door
- Aluminum framed half slider with corner fascia windows
- Multiple side window options

• Limited lifetime warranty

**CONSUMERS DIGEST** RATED AS **A BEST BUY!** 



-







ALUMINUM FRAMED HALF SLIDER W/ CORNER FASCIA

SINGLE T HANDLE

ALUMINUM FRAMED SINGLE T DOOR CONTINUOUS HINGE SYSTEM

INTERIOR FIBERGLASS FINISH





## THE VALUE LEADER

- Paint-to-match
- Aluminum framed single T door
- Aluminum framed half slider windows

100 12-13-337

- Multiple side window options
- Limited lifetime warranty









ALUMINUM FRAMED

SINGLE T DOOR



SINGLE T HANDLE



-



INTERIOR FIBERGLASS FINISH

CONTINUOUS HINGE SYSTEM

11173



SINGLE T HANDLE

WINDOWS

## OVERLAND™



• Aluminum framed half slider windows

- Multiple side window options
- Limited lifetime warranty

OPTIONAL OUTDOORSMAN VENTED WINDOOR PACKAGE

SPRAY-ON PROTECTIVE COATING INCREASES STRENGTH IN HIGH STRESS AREAS

## MX<sup>TM</sup>



## IN A CLASS OF ITS OWN

- Paint-to-match
- Mid-rise styling offers additional headroom
- Aluminum framed single T door
- Aluminum framed half slider with corner fascia windows
- Multiple side window options
- Optional fiberglass walk-in door

TROUXA

• Limited lifetime warranty





- Paint-to-match
- Wedge design











OPTIONAL RIVAL™ LED LIGHT BAR (REPLACES FRONT VISTA GLASS)

OPTIONAL FIBERGLASS WALK-IN REAR DOOR

ALUMINUM FRAMED HALF SLIDER WITH CORNER FASCIA WINDOW

OPTIONAL SCREEN VENT WINDOW FRONT VISTA GLASS (NOT A SKYLIGHT)

16

## **AERODYNAMIC DESIGN**

- Aluminum framed single T door
- Aluminum framed half slider windows
- Multiple side window options
- Limited lifetime warranty



FX4







ADE C.

AERODYNAMIC DESIGN HELPS IMPROVE FUEL ECONOMY.

SINGLE T HANDLE

ALUMINUM FRAMED HALF SLIDER WINDOW

OPTIONAL OUTDOORSMAN VENTED WINDOOR

## TOOLMASTER™

## **CONTRACTOR-GRADE** DURABILITY

For years, A.R.E. has manufactured highquality fiberglass caps and tonneau covers as well as rugged aluminum units for commercial use. With our contractor packages, you can have the appearance and style benefits of our fiberglass caps with the security and functionality of our commercial units.







#### POPULAR OPTIONS:

- Aluminum paneled windoors
- Aluminum paneled rear door
- Side toolboxes
- AluRack ladder rack
- 12V LED dome light and dual rope lights



ALURACK<sup>®</sup> COMMERCIAL LADDER RACK

TOOLBOXES ARE ENGINEERED FOR MAXIMUM SPACE CAPACITY





- Paint-to-match
- Available for CX and MX cap
- profiles





OPTIONAL ALUMINUM PANELED WINDOORS WITH FOLDING T-HANDLES

## **BUILT TO DO MORE**

- Aluminum framed single T door
- Aluminum framed half slider with corner fascia windows • Multiple side window options • Limited lifetime warranty

SHOWN WITH OPTIONAL ALUMINUM PANELED WINDOORS AND REAR DOOR WITH FOLDING T-HANDLES



OPTIONAL ALUMINUM PANELED REAR DOOR WITH FOLDING T-HANDLES



STANDARD INTERNAL ALUMINUM SKELETON



OPTIONAL DIAMOND PLATE TOOLBOXES (DEPTH 12"-16") DEPENDING ON TRUCK MODEL



SPORT

OPTIONAL HD SERIES ROOF RACK (ONLY RACK WITH 550LB WEIGHT RATING)

FOR MORE INFORMATION, REFER TO MODEL SPECIFIC SPECIFICATIONS. (PAGE 30)

# **TRUCK BED COVERS**

# YOUR NEXT ADVENTURE IS COVERED

## KULK FUSION DOUBLECOVER LSII 3DL

























# TOYOTA















## FUSION™



### LIFTS UP AND RETRACTS FOR QUICK AND EASY **BED ACCESS.**

- Front open canister
- Center lock
- Aluminum construction with powder coat finish



#### FUNCTIONALITY MULTIPLIED.

## PAINT-TO-MATCH STYLING

- Tri-fold truck bed cover
- Paint-to-match panels
- Carpeted under panel
- Low-profile design
- Universal tailgate operation
- L-Rail for quick and easy install
- Battery operated LED light

NEW APPLICATIONS AVAILABLE FOR THE 2019 FORD RANGER

Fusion, provides you with a paint-to-match finish in a tri-fold cover. Fold the panels open for quick and easy full bed access or keep them closed for added security and styling.



- 550

## DOUBLECOVER™

• Lifts up & retracts (PATENT PENDING)

• Recessed side handles for retracting

The industry's only bed cover that allows you to have quick bed access with its heavy duty front hinge, but also achieve optimal bed access with its retracting feature. DoubleCover also gives you the peace of mind of getting to your gear no matter the weather conditions.



## LSII™

## AWARD WINNING DESIGN

- Paint-to-match
- Designed to mirror your trucks hood
- Slam latch system
- Painted patented palm handle
- Lift assist arms

- Weighs 90-120lbs
- Limited lifetime warranty



- Paint-to-match
- by the front hinge
- One door on each side
- Slam latch system
- Black patented palm handle

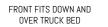



Rival™ LED Dome Light (battery)					
Rival™ LED Rope Light					
Sport Wing					
Keyless Entry					
Painted Patented Palm Handle	1				
Slam Latch System	1				
12-Volt Power Strip	-				
Interior Clothes Rod					
Dark Gray Headliner	1				
OTR Option					
Overland Option	-				
Diamond Plate Toolboxes					



PAINTED PATENTED PALM HANDLE EXTRA WIDTH AT FRONT CORNERS







CONTINUOUS FRONT HINGE



Second Second Second



OPTIONAL DIAMOND PLATE TOOLBOX





## **UNPARALLELED ACCESS**

- Cover opens from the rear of the truck

- Lift assist arms
- Weighs 110-130lbs
- Approx. four inches of additional storage above bed rail

10 100

Limited lifetime warranty



ENTIRE COVER OPENS



CONVENIENT SIDE ACCESS TO YOUR TRUCK BED

✓ = STANDARD FEATURES = = OPTIONAL FEATURES	
Rival™ LED Rope Light	
Remote Keyless Entry	
Black Patented Palm Handle	✓
OTR Option	•
Overland Option	-
Diamond Plate Toolboxes	

## ACCESSORIES



## RIVAL | LED LIGHTING







- Cube and flush mount
- Light bars (10", 30", 40" & 50")
- Safety/warning lighting

- Auxiliary lighting
- Cap and cover interior lighting

## ASCEND | ROOF BASKET



- Sizes: 55" x 42", 55" x 47", 55" x 52"
- Aluminum with black textured powder coat
- Low profile mounting

- 360 degree light attachments
- Protective mesh screens for lights



## TOPPERELIFT



- All electric 12 volt system Self-locking actuators
- 1 year warranty





• Full-length real plywood deck



#### CAP LIFT SYSTEM



- Raises 17.5 inches in under 30 seconds
- Optional Weekender Tent Package color options: Grey and Tan
- System is capable of lifting 900 lbs
- Simple DIY installation

#### **TRUCKVAULT** | STORAGE DRAWERS



- Comes standard with two drawers, and folding t-handle lock
- No-drill turn buckle installation
- 5/8" medium density overlay (MDO) top surface will support up to 2,000 lbs. on top of TruckVault®
- Exterior finish: dark gray polypropylene, matches A.R.E. cap or cover carpeted interior option
- Interior finish: drop-in ¼" rubber mat
- Limited lifetime warranty see your local retailer.
- L x W x H: 39–48" x 46–94" x 10.5– 12.5" based on truck model
- Standard drawer depth: 8"
- Each drawer holds up to 250 lbs.

## 

## **BEDRUG**<sup>®</sup> | BEDLINER

• Non-skid surface helps keep contents in place • Easy access to all items in your truck's bed

- Limited five year warranty
- Steel frame
- Powder coated finish

- Available in full drop-in liner or BedRug Mat (floor only)
- Bleach, oil, and battery acid washes off
- Knee-friendly 3/4" cushioned floor
- Anti-skid surface prevents cargo from shifting
- Easily cleaned with just water
- Limited lifetime warranty

# FEATURES & ADDITIONAL OPTIONS

## FEATURES AND OPTIONS

				-	<b>5</b> 1/							-	1.07
IMAGES Page 31	✓ = STANDARD 🛛 = OPTIONAL	Z	Z2	CX Revo	CX EVOLVE	CX Classic	V CLASSIC	OVERLAND	MX Classic	TW Classic	TOOL Master	CX HD	MX HD
	Paint-to-Match	1	1	1	~	1	1	1	√	1	1	1	1
A	OTR Option	-	=	=	=							-	
	SIDE WINDOWS												
_	Aluminum Framed Half Slider				=		1	1		$\checkmark$	1		
В	Aluminum Framed Half Slider w/ Corner Fascias				1	$\checkmark$			$\checkmark$		=	$\checkmark$	1
C	Pet Screen		=	=	=			=			-	-	
	Glass Windoor						-	-			-		
D	Aluminum Paneled Windoor				=		=	-			=		
E	Outdoorsman Vented Windoor						-				-		
F	Aluminum Paneled Windoor w/ Folding T				=		=	=			=		
G	Screen Vent	1											
	Frameless All Glass Window		1	1									
	Frameless Sliding Window			1									
	Frameless Pop Out Window (Coming Soon)		=										
	FRONT WINDOW												
	Aluminum Framed Picture Window	1			1	1	~	1	$\checkmark$	1	1	1	1
	Aluminum Framed Sliding Window						-				-		
	Aluminum Framed Tilt-Down Picture Window	-	-				=	-			=		
	Aluminum Framed Tilt-Down Sliding Window		-				-						
	Frameless All Glass Window		-										
	Frameless Sliding Window		1	1									
	REAR DOOR	1											
	Aluminum Framed Single T Door					1	1	1	1	1	1	1	1
	Aluminum Framed Double T Door												
- 1	Aluminum Paneled Single T Door												
	Aluminum Paneled Double T Door												1.1
	Aluminum Paneled Door w/ Folding T												
	Frameless Door w/ Contour Strip	1	1			_	_	_	_		_		_
	Frameless Tailgate Formed Door		·	1	1								
	Keyless Entry												
	Full Fiberglass Walk-in Door (Avail w/ Back-up Camera)	_	_	_	_								
	Palm Handle	1	1			-			-		-	-	-
	OneMotion Handle	v	v	1	1								
	INTERIOR OPTIONS			V	v					_		_	
	Dark Gray Headliner	1	1	1	1								
						1.1				- i - i - i - i - i - i - i - i - i - i		÷.	1.1
K	Battery Powered LED Dome Light	1.1		1.1	- -	1.1			1.1	1.1		77	
A	12V LED Dome Light			-	~	1.1			- i -	- in 1		÷.	100
	Prop Switch for 12V Light			1			-	-			-		
	ActiveTilt for 12V Light								-				
	Center Rope Light					1.1				1.1		77	
	Dual Rope Lights	-			-				-	- in 1	-	- <b>-</b> -	
M	Clothes Rod					1.1		-					
М	.035 Aluminum Side Toolbox										-		
	.063 Diamond Plate Side Toolbox												
Ν	12V Power Strip			-	=	-					=		-
	EXTERIOR OPTIONS												
	Roof Tracks Only												
<u> </u>	Yakima Skyline Towers w/ CoreBar Rack (Steel)			-	-						-		
Р	Yakima Skyline Towers w/ JetStream Rack (Aluminum)				-						-		
	HD Series Roof Rack (550lb Capacity)												
	Rival LED Light Bar (Replaces Front Vista Glass)										-		
U	A.R.E. Rod Pods (8' 4")												
_	A.R.E. Ascend Roof Basket	-	-		-			-			-		
R	AluRack Commercial Rack												
S	Kargo Master Roof Rack				=						-		

NOTE: not all options are available for all trucks. A.R.E. maintains the right to add, delete, or change suppliers and/or designs of options when necessary to maintain or improve the overall quality without written notice. \*Cannot guarantee watertight seal

## LIMITED LIFETIME WARRANTY

A.R.E. warrants to you, the original retail purchaser of an A.R.E. brand fiberglass truck cap or cover, that the body will be structurally free from defects in material and workmanship for as long as you own the product and the original vehicle. The body includes the fiberglass shell and mounting rails only. A.R.E. warrants to you, the original purchaser, for as long as you own your cap that the exterior paint will not abnormally fade or peel due to material or workmanship defect faster than the original pickup it was installed on by an authorized A.R.E. retail dealer. For your specific warranty, please refer to the warranty document you received at the time of purchase.


CAP SPEC	CIFICATIONS	MAXIMUM HEIGHT From Baserail	MINIMUM REAR Door Clearance	APPRDXIMATE GRDSS WEIGHT	
7	Mini	20"	29.5"	130 lbs.	
L	Full and Mid Size	23"	32"	180 lbs.	
СХ	Mini	20"	33.5"	130 lbs.	
LΛ	Full and Mid Size	23"	36"	175 lbs.	
	Mini	26"	35"	150 lbs.	
МХ	Full and Mid Size	28.5"	38"	190 lbs.	
	Walk-In Door	-	-	62 lbs.	
OVERLAND	Mini	20"	33.5"	135 lbs.	
UVENLAND	Full and Mid Size	23"	36"	180 lbs.	
ΤW	Mini	28.5"	39"	155 lbs.	
IVV	Full and Mid Size	31"	45"	195 lbs.	
V	Mini	20"	33.5"	130 lbs.	
V	Full and Mid Size	23"	36"	175 lbs.	
	Only available in	WEIGHT RATING	HD ROOF RACK	TOOLBOX	
ΠIJ	the CX and MX cap profiles		550lbs	200lbs per side	











Learn more about tonneau covers we have.